







## **Contents**

### **ASEM CORPORATE**

39 years of innovation Made in Italy	4
ASEM and the "Open Automation"	5
R&D	6
High tech and high quality manufacturing	7
«Open Automation», driving force of the Industry 4.0	8

### **INDUSTRIAL PC SOLUTIONS**

Industrial PC & Monitor features	12
Custom Solutions	14
The ASEM Standards	15
Software solutions for the industrial automation	16
Product Portfolio	18

### **ARM based Panels**

ARIVI Daseu Palleis	
RT25	21
RT30 / RT31	22
RT35 new	24
RT40	26
Panel IPCs	
HT2000	30
HT2150	32
HT2200	34
HT3000	36
HT3200	38
HT3400 / HT3600 new	40
HT5000	42
<b>Book Mounting IPCs</b>	
BM40	46
BM100 new	48
BM2150	50
BM2200	52
BM3300 / BM3500 new	54
BM3400 / BM3600 new	56
Box IPCs	
PB2000	60
PB2150	62
PB2200	64
PB3000 / PB3010	66
PB3200	68
PB3400 / PB3600 new	70
PB5000	72
Arm Mounting IPCs	
VK3200	76
VPC2200	78
Rack IPCs	
PR4047 / PR4147	82
PR4048 / PR4148	83
PR4049 / PR4149 new	84
Industrial Monitors	
MH100 / MHR100	88
MK100 / MKR100	90
Configurations & Options	
Front panels	94
Video remotation solutions	96
Fieldbuses boards	97
Configurable button area	98
Mechanical accessories	99
Trade death and a second or one of	7.71

ASEM designs and manufactures a wide range of Industrial PCs, HMI and PAC (Programmable Automation Controller) solutions based on x86 and ARM Cortex hardware platforms for the industrial automation market.

**Technical support & Services** 

3

101



## 39 years of innovation Made in Italy

Since 1979, ASEM is a pioneer in the digital technology integrations between Information & Communication Technology and Industrial Automation.

The performance, configurability, robustness, design and the high number of software features of ASEM products and systems, are the result of 39 years of experience in designing and producing solutions for the

most demanding industrial applications.
Exploring from the very beginning the potential of Open & Standard technologies into Factory Automation, and leveraging the first-class know-how

in developing hardware, firmware and software, ASEM has strengthen its leading position in Italy in the Industrial PCs, HMIs, remote assistance and control systems market.















1979 - 1982 Specializing in Electronic Engineering

1983 - 1992 Player of the IT world

1993 - 2005 Leading the Industrial PC market

2006 - 2010
Producing automation
systems on an
international scale

2011 - ... The software and remote assistance era

- Founded in 1979 by Renzo Guerra, current President and CEO, ASEM (Automazione Sistemi Elettronici Microcomputer) started as an engineering company designing and producing microprocessor-based industrial automation systems.
- ASEM enters the IT market by designing and manufacturing interfaces and accessories for Personal Computers.
- As the only Italian company besides Olivetti<sup>®</sup>, ASEM manufactures MS-DOS compatible PCs, gaining in the latest 80's the 6% of the Italian PC market, more than global companies like Apple<sup>®</sup> and Compaq<sup>®</sup>.
- In the mid-90's, ASEM is the first company in Italy focused on the design and production of Industrial PCs, addressing the industrial automation market.
- In 2006, ASEM begins a specialization path to approach the market not only as a manufacturer of Industrial PCs, but as a company providing automation systems with software.
- Thanks to agreements with partners ASEM offers Premium HMI and CODESYS (softPLC) software platforms.
- ASEM opens an office in Giussano (MB) dedicated to software and system support.
- ASEM opens a sales office in Germany to follow directly German OEM customers.
- ASEM releases Premium HMI 3, the first visualization software with new features developed in-house.
- The company introduces the remote assistance platform UBIQUITY to remotely access automation devices via VPN.
- ASEM opens a second manufacturing facility dedicated to assembly and test of electronic boards and systems.
- ASEM opens a local software R&D office in Verona.
- ASEM starts designing and producing ARM-based HMIs, remote assistance and PAC systems.
- ASEM releases the new Premium HMI 5 visualization software version, inlcuding multitouch programming, support for multicore processors and OPC UA protocol leading the way to the distributed connectivity of the "Industry 4.0" and Industrial

## ASEM and the "Open Automation"



# Over 25 years of experience in design and production of IPCs and 10 years of specialization in PC-based systems for machine and process automation.

Leading the "Open Automation" in Italy, ASEM is a reliable and professional partner able to guide customers through the evolution of HMI, control and remote assistance technology for the Industrial Automation market, developing and producing "Open & Standard" hardware platforms integrated with innovative, flexible and easy-to-use software. ASEM has its own complete hardware, firmware, software, mechanics and system design capability and manages internally all production phases, including board assembly and welding.

## **ASEM:** entrepreneurship, investments, innovation Thanks to a constant focus

on innovation and quality, combined with investments in human resources, technology and manufacturing assets, ASEM is now one of the European emerging companies in the industrial automation market, providing systems and solutions that are entirely designed, engineered and produced in-house. The company has been committed to anticipate customers' needs, convinced that machine builders should leave proprietary technologies, to embrace "Open & Standard" platforms, focusing on software application development.

The deep knowledge of "x86" (PC) and "ARM" technologies and the investments in software design are in tune with the evolution of the industrial automation market needs.

needs.
Market globalization and the economic crisis have forced machine builders to reduce costs and recover efficiency. At the same time end users (factories) modified their demand requiring price and delivery time reduction while increasing customization requests.

Machine builders are then pushed to reduce development time and take an innovative approach using "Open & Standard" hardware platforms integrated with flexible and easy-to-use software development tools.

The integration of Information & Communication Technologies is now a need to produce automatic machines interconnected into a wider and more complex network where to exchange data and information ASEM technological excellence is guaranteed by significant investments in R&D and continuous training of the entire workforce. The ability to understand and anticipate the fast market evolution, set and follow the right strategies, has enabled the company to maintain a steady growth momentum in the last 10 years.

### ASEM in numbers:

- → 2017 Revenues: 40,2 million Euros
- → 187 employees
- → 5.200 sqm Headquarters in Artegna (UD)
- → 3.250 sgm manufacturing facility in Artegna (UD)
- → R&D offices in Verona
- → R&D offices in Giussano (MB)
- → Sales offices in Germany

## R&D

# The seamless integration of hardware and software technologies is key to success

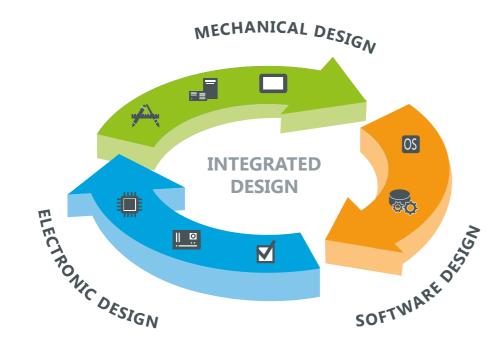
30% of ASEM human resources are dedicated to R&D. The team includes highly specialized engineers with complementary skills that cover all the electronic and mechanical design needs, as well as firmware and software development.

The close collaboration with leading technology trendsetters and the continuous dialogue with customers drive the specifications of hardware, firmware, software and systems engineering for each single product.

Thanks to the technological mastery of all system components and their perfect integration, ASEM designs performant, configurable, easy-to-use and reliable products for the most demanding industrial environments.

The different R&D teams work in synergy during the design process to ensure that hardware requirements and software features of each solution can be implemented in an integrated way.

The long experience and the high skills of the R&D engineers make ASEM a reliable technological partner to support machine builders and system integrators in the fast-changing industrial automation market.



## **High tech**

## & high quality manufacturing



**ASEM** manufacturing plants comprise two modern industrial facilities covering a total area of 8.500 sqm.

ASEM designs, engineers and manufactures electronic boards, products and systems internally.

The decision to assemble electronic boards in its own Italian facility is in contrast with the industry trend to relocate electronics Europe and Far East, but the results in terms of quality and in terms of flexibility confirm the accuracy of the company's strategic decision, much appreciated by customers.

For the automatic assembly of boards, ASEM uses technologically advanced machinery, tools and equipment, such as precise and fast SMT Pick & Place positioners, selective soldering machines for "through hole" components, ovens reflow production activities in Eastern and X-ray inspection ensuring high quality and flexibility. The in-house assembly of electronic boards and a constant dialogue between operations' managers and the R&D engineers increase the sensitivity of electronics and mechanical designers towards to functional tests for 12 production and test phases, with a consequent advantage of an increased reliability of the overall system.

are supplied by the major global manufacturers and are specifically selected to ensure a long life cycle of products. Mechanical parts are purchased from European suppliers selected with rigorous qualification procedures. 100% of the electronic boards are subject to burn-in and functional tests for a minimum of 12 hours in special designed climatic chambers. 100% of the assembled systems are subjected consecutive hours.

The electronic components

### Continuity

The full control of design and production processes and the close cooperation with technology trendsetters allow ASEM to ensure a 7/10 years life cycle of its systems and reparability of the same for at least 5 further years, with availability of spare parts. ASEM guarantees End of Life procedures lasting from 6 to 12 months for the Last Buy Order and deliveries.





# **«Open Automation»** driving force of the Industry 4.0



«Open & Standard» technologies integrated with flexible and user-friendly software solutions are leading the evolution to a digitalized industrial ecosystem, commonly known as "Industry 4.0". The industrial IoT (Internet

devices connected to the

software communicate and cooperate with each other and with humans in real time. These cyber-physical systems monitor physical processes, of Things) and the growing creating a virtual copy of number of distributed smart the physical world enabling decentralized decision Internet, transform factories making.

in connected ecosystems in

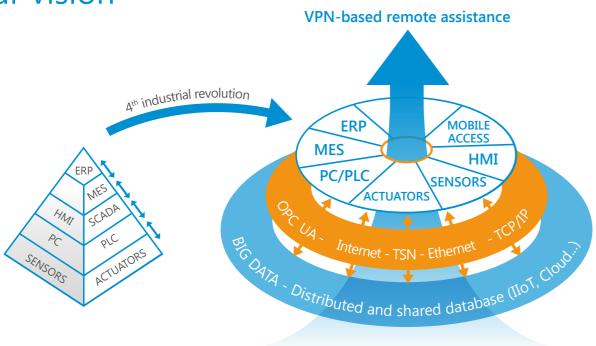
which sensors, automation

to Machine») modules and

devices, M2M («Machine

This 4<sup>th</sup> Industrial Revolution is leading to a redesign of operations, services and Automation technologies providing the opportunity to significantly increase productivity, quality and flexibility of manufacturing systems.

## Our vision



Designing UBIQUITY, an Internet-based software solution provinding remote access to automated machines the few European companies and plants, ASEM was one the first companies understanding the value of Information and

Communication Technologies applied to the Automation. Nowadays ASEM is one of mastering on its own all driver design. technologies of the current 4th Industrial Revolution covering

hardware development (x86, ARM platforms and OSs), and software, cloud and communication solutions

### **ASEM PC-based Automation**

Open & Standard technologies for Industry 4.0

### Flexibility and openness

- Use of Open & Standard ARM and x86 technologies integrated with flexible and user-friendly software development tools
- Flexibility in creating distributed automation architectures

### **Internet & Ethernet based communication**

- Internet as a communication media among different plants, smart factories and devices
- Horizontal communication among automation devices based on Ethernet protocols
- Vertical integration among different automation and business management solutions (Enterprise Resource Planning, Manufacturing Execution Systems, etc.) by means of open, non-proprietary communication protocols (OPC

### **Open & Standard communication protocols**

- OPC UA (Unified Architecture) is a non-proprietary M2M communication protocol for interoperability among different automation and business management solutions
- TSN, Time Sensitive Networking is an extension of Ethernet IEEE 802.1 stantard, designed to obtain real-time performances

### **Cyber Security**

• Safety against threats and risks - physical integrity (hardware) and logical-functional (software) protection of the automation systems and content data

### **ASEM Software Solutions**

An added value for every machine and plant

### HMI technology & Mobile devices

- Design of ergonomical user interfaces, able to provide users with all necessary information for a correct management of the production plant
- Use of mobile devices giving access to the plant and production data over the web

### Remote access technology: UBIQUITY VPN

- Remote access to the plant by means of a VPN
- IEC 62443-3 & German BSI certification for security of internet based industrial communication

### **IoT & Cloud technologies**

- Ability of the automation systems to transfer information from sensors and field level to the cloud
- Information easily centralized and distributed
- The Cloud acts as a gateway for an open and global interoperability of the smart factories
- Potentially unlimited data analysis power for the development of preventive and predictive maintenance

### **Logic & Motion Control Technology**

- Reduced design times thanks to modular, flexible and object oriented development tools, supported by real-time
- Scalable control logic performances based on the choice of the CPU

Data integration among different automation software solutions

### **Smart Factory: manufacturing becomes intelligent**

Ability of the smart factories to adapt to changing operating conditions and to sudden planning changes

- → Fast access to production data
- → Continuous production data diagnosis and analysis to obtain indications and results
- → More information available for machine/plant operators, support staff, production planners and management for a better business management
- → Condition monitoring: continuous monitoring of the machine / plant conditions
- → Power monitoring: consumption analysis and research for a higher efficiency

# **Industrial PC** Solutions





### Industrial PC & Monitor features





### More than 25 years of **Industrial PCs**

The "x86" (PC) and ARM Cortex platform technologies represent the evolution towards open and standard platforms, replacing systems based on proprietary technology. These "Open & Standard" technologies are driving the process of technological convergence and digital

integration between ICT (Information and Communications Technology) and Industrial Automation. Since the 80's ASEM has been designing x86 technology and since more than 20 years has been leading the "Open Automation" in Italy designing, engineering and manufacturing "Open & Standard" systems for the Industrial Automation market.



### A complete product range

To satisfy different market needs, ASEM offers a wide range of industrial PCs including Panel IPCs with LCDs from 4.3" to 24" in 4:3 and Wide 16:9 aspect ratios, Arm Mounting IPCs with 15.6", 18.5", 21.5" and 24" Wide LCDs, Box IPCs with wall or DIN rail mounting and a complete range of Industrial

Panel Monitors with LCDs from 8.4" to 24" in 4:3 and 16:9 aspect ratios and Arm Mounting Monitors with LCDs from 15.6" to 24" in 16:9 aspect ratio.



### Quality, reliability and performances

The mastery of hardware, firmware and system technologies and the long experience in mechanical design and engineering

have enabled ASEM to manufacture high quality and extremely reliable Industrial PCs and Monitors with strong attention to details and excellent value for money.

The expertise on heat dissipation methods has allowed ASEM to manufacture fanless systems integrating high performance and high power consumption quad core processors.



### **Chassis and Front Panels**

Over the years, ASEM has gained considerable experience on materials and surface treatments to ensure electrical conductivity, shielding optimization and protection from external agents to its industrial PCs and monitors' chassis.

Chassis are made of galvanized steel or casted aluminium and are the result of an industrialization based on thermodynamic and fluid dynamic analysis aimed at a seamless integration of electronic boards and mechanical components. To meet the specific needs of food, chemical and pharmaceutical industries, some systems are designed and Panel IPCs and monitors: manufactured with stainless

steel frames and chassis. One of the most important details of Panel IPCs and Monitors are the front panels, designed to meet aesthetic, ergonomic and robustness requirements and at the same time ensure IP65 / IP66 protection degree, even with USB interfaces. The ASEM standards include four front panel variants for

Aluminium with resistive

touchscreen, True Flat Aluminium with resistive touchscreen, Stainless Steel True Flat with resistive touchscreen and Aluminuim True Flat with glass projected capacitive (P-CAP) Multi-touchscreen. The four front panels are available for Panel IPC families of the HT series, for MH and MHR panel monitor families and for future Panel IPC and monitor families



### Interchangeability and continuity

With a product life cycle of at least 7/10 years, ASEM designs Panel IPCs and monitors with the same cut-out (hole size needed for the installation) for each different LCD size to ensure interchangeability. without mechanical changes, among different families and compatibility with future families allowing to upgrade the Panel IPC or monitor even on machines on the field since many years.



### **UPS and Power Supply** Systems

To prevent noise and overvoltage, IPCs and monitors' power supplies have galvanic isolation. Industrial PCs based on x86 processors have the option to integrate on the power supply unit the **UPS** (Uninterruptible Power Supply) function with an external battery pack. The ARM based systems can integrate the MicroUPS function with supercapacitors.



### **Motherboards**

The IPC's motherboards have microprocessors included in Intel® embedded roadmap, with a long life cycle guaranteed by the manufacturer. ASEM motherboards use different platform technologies with scalable

performances, from entrylevel processors in terms of price up to high performance dual and quad core processors, providing different expandability in terms of communication interfaces and expansion slots. Currently, ASEM portfolio includes the latest generation Intel<sup>®</sup> Apollo Lake<sup>™</sup> platform, with dual and guad core Atom E39xx processors, the Intel®

function (for instance the touchscreen controller) and minimize cables and connectors in order to make systems more resistant to possible vibrations and shocks Bay Trail™ platform, with quad in industrial environments. core J1900 Celeron processor, 100% of the motherboards the 6<sup>th</sup> and 7<sup>th</sup> generation are subject to burn-in Intel<sup>®</sup> Core<sup>™</sup> microprocessors and functional tests, for 12 consecutive hours, in

processors

Lake<sup>™</sup> series and ARM-based

systems equipped with

to provide "all-in-one"

dual and quad core iMX6

Motherboards are designed

integration of every possible

dedicated climate chambers. All motherboards feature the ASEM System Identity, a nonvolatile storage for system identification data, as well as other useful customers' data for system traceability. One of the R&D teams is dedicated to BIOS and low level driver development for x86 platforms and to BSP (Board Support Package), boot loader and low-level drivers development for ARM Cortex platforms.



### **Operating Systems**

Skylake™ H/U and Kaby

Depending on microprocessor platform, ASEM ensures full compatibility of x86 systems with Win 32/64 Standard/ **Embedded and Windows** Embedded Compact 7 Pro operating systems and full

compatibility with the most popular Linux distributions. ARM Cortex A8 and A9 platforms support Windows Embedded Compact 7 Pro and Linux distributions assembled by ASEM. ASEM specialists can also

give support to implement a custom made image or develop customized embedded Win 32/64 and Linux images on specific customers request.



### **Fieldbuses**

All x86 systems released by ASEM have the possibility to install fieldbuses (NETcore X)

boards, Master and Slave versions, that support the most spread industrial fieldbuses such as EtherCAT, CANopen, Profibus, Profinet, MODBUS and EhterNet / IP.





**Custom** Solutions

The complete control of

hardware, firmware and

software technologies

allows ASEM to realize

customer needs.

custom systems for specific

### Compatibility, testing and systems certification

All ASEM industrial PCs and ARM-based systems are optimized for the use of Premium HMI and UBIQUITY remote assistance software platforms.

Most of the systems are also certified for the use

**Light custom Solutions** 

provide different levels of

→ removal or substitution of

and/or logo of the customer;

→ customization of front film

the ASEM trademark with

a label showing the brand

with silkscreen printing

of client brands and/or

logotype;

customization of ASEM

standard products:

Custom-light services

of CODESYS SoftPLC and SoftMotion platform, also for real-time applications. 100% of sold systems are subject to functional tests at room temperature for 12 consecutive hours, and sample Most of the products and systems are subjected to ranging from 0° C to 50° C for comply with the ATEX norms.

12 consecutive hours. All ASEM products comply with EMC directives for emissions and immunity, the low voltage safety directive and the RoHS directive. systems comply with UL functional tests at temperature norms and specific products

The customizations described

do not involve any structural

changes to standard products

and meet the typical needs of

**OEMs and System Integrators** 

homogeneous representation

of the brand. Custom-light

volume production.

who want to offer their own solutions to the market with a

## The **ASEM Standards**

ASEM has set the electronic and mechanical design standards for Panel IPC, Box **IPC and Monitor families** to quarantee maximum flexibility, higher safety and continuity to customers.



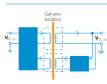
### A unique cut-out for each different size of LCD to ensure:

- → Interchangeability among different families of Panel IPCs and Monitors
- → Mechanical compatibility with future families



### Front panel available in four different variants

- → Aluminium with USB port → True Flat Aluminium with USB port
- → Stainless Steel True Flat
- → True Flat Aluminium with glass projected capacitive Multitouch screen



### **Power supply with galvanic** isolation

- To prevent:
- → Common mode noise at low/medium frequencies on the power supply line
- → Ground loop noise
- → Extra-voltage caused by liahtnina
- And quarantee:
- → Power supply with grounded positive terminal (e.g. Japan)



### **Power supply with** integrated UPS (uninterruptible power supply)

- → With external battery pack on the back of the system
- → With external standalone wall mounting battery pack



### **ASEM** system identity

→ Non-volatile memory for system identification data storage



### **Full custom solutions**

Custom-full services include the creation of new platforms and solutions based on customer specifications. ASEM does not normally sell the intellectual property of custom projects, as their realization is solely dedicated to ASEM serial production. Custom full services include the following development activities:

Mechanical custom-full, such

modification of the standard

Mechanical light custom,

→ personalization of the

shape and / or thickness of

→ Customization of the layout

Electronic light custom, such as: solutions can be made in a

→ addition of communication relatively short time and low

such as:

panel;

Aesthetic light custom, such as: of the keyboard on the front

the front panel;

interfaces and / or

configuration.

→ creation of a new mechanical solution, also with plastic parts, that uses existing includes the design of electronic cards and/or motherboards:

Electronic custom full, such as: → development of new motherboards and/or electronic cards:

Complete custom-full, such as:

→ development of a new system or solution that mechanical components as well as electronic boards.

### Four variants of the front panel



Aluminium with USB



True Flat Aluminium with USB port



Stainless Steel True Flat



Aluminium P-CAP Multitouch





### **Software solutions** for the industrial automation

## Remote Assistance: **UBIQUITY**



# In 2011 ASEM presented UBIQUITY, the innovative software platform for remote assistance.

Designed for machine builders, the remote assistance solution UBIQUITY enables access to remote systems and their subnetworks as if they were connected with a cable. The software solution UBIQUITY enables the access to remote supervision and control systems and to the automation devices (PLC,

drive, etc), connected to the **Ethernet and Serial subnetworks** of the IPC/ operator terminal/controller, through a VPN (Virtual Private Network) based on **proprietary technology optimized for industrial communication**.

UBIQUITY does not require additional hardware and allows to operate in remote plants as if they were directly connected to your enterprise network.

### It enables technical support teams to solve any issue, eliminating the need for onsite assistance, dramatically reducing post-sale service costs.

This solution is particularly useful during machine setup and commissioning, to monitor remote applications, to modify and update software applications and remotely debug PLCs and other automation devices.



Starting from March 2016, UBIQUITY is installed on all ASEM IPCs, enhancing the value of every IPC with an integrated remote assistance solution.

## Industrial IoT: UNIQLOUD



UNIQLOUD is the software solution specifically designed to securely publish relevant field data on

16

**cloud databases** for later analysis. UNIQLOUD comes as an optional service of the ASEM HMI software platform to easily extend the datalogging capabilities by easily interfacing with the cloud storage technology aiming to provide a secure and effective solution to the modern IIoT and Industry 4.0 application scenarios.

## Visualization: Premium HMI and PHMI Mobile



With Premium HMI software platform, ASEM has been providing valuable visualization systems appreciated for the **quantity and quality of the functionalities** available and the **transversality** of the platform, which makes it possible to use the sameproject both on HMI

solutions based on ARM or x86 hardware platforms (also with multicore architecture support), with WinCE or Win 32/64 Runtimes without any need to modify or change settings in the 'Premium HMI Studio' development tool.

### Multitouch and OPC UA

Premium HMI 5 supports Multitouch programming for Win 32/64 and WEC 7 systems with multicore processors and supports OPC UA protocol, leading the way to the distributed connectivity of the "Industry 4.0" and Industrial "IoT". Premium HMI Mobile is the App to view and interact with Premium HMI projects, via mobile devices (iOS and Android) connected to the enterprise Wi-Fi network. The new app provides mobile and multitouch support to the HMI project running on Machine Operator Panels/

Panel IPCs.

### Control: CODESYS



ASEM Programmable Automation Controllers base their **PLC functionalities** on the consolidated and widespread CODESYS SoftPLC of the German 3S, with a highly efficient implementation of version 3.5 which guarantees the **deterministic execution of PLC control logic** with WinCE and Win 32/64 operating systems.

CODESYS let the projects to be transferred between various operating systems and hardware platforms without the need to change the project code.



## **Product** Portfolio

### 1. ARM based Panels

The ARM based Panels, with Cortex A8 and A9 processors, are available with Microsoft Windows Embedded Compact 7 Pro or Linux operating systems. They include a wide range of 16 million colours TFT LED Backlight LCD screens, from 4.3" up to 15.6" with resistive touchscreens and Aluminium/True Flat Aluminium front Panels and True Flat Aluminium with glass projected capacitive Multitouch screen.



### 2. Panel IPCs

ASEM Panel IPCs are based on Atom, Celeron and Core™ i3, i5, i7 dual and guad core processors.

Available with TFT LCDs from 6.5" to 24" and Aluminium. True Flat Aluminium, Stainless Steel True Flat and True Flat Glass & Aluminium Multitouch screens.



### 3. Book Mounting IPCs

ASEM recently completed its Box IPC portfolio with a complete range of book mounting systems, combining performances, design, ergonomics and configurability. Based on ARM Cortex A9 or Intel<sup>®</sup> Apollo Lake<sup>™</sup>, Bay Trail<sup>™</sup>, Skylake<sup>™</sup> and Kaby Lake<sup>™</sup> platforms, they are supplied with a sturdy aluminium or plastic chassis, highly refined in every aesthetic and ergonomic detail.

18

BM40	BM100	BM2150	BM2200	BM3300 / BM3500	BM3400 / BM3600
GASERIA.	new			new	new
p. 46	p. 48	p. 50	p. 52	p. 54	p. 56

### 4. Box IPCs

ASEM provides a full range of Box IPCs based on Atom, Celeron, Core™ i3, i5, i7 dual and guad core processors and they are suitable for wall or DIN rail mounting.

PB3000 / PB3010

-



## 5. Arm Mounting IPCs

The Arm Mounting IPCs are compact, fanless, ergonomic and easy to install systems with a stylish design, that are easy to install and compatible with the most common mounting standards.

Based on Intel<sup>®</sup> Bay Trail<sup>™</sup> platform with 15" TFT LCD or Intel® Broadwell™ platform available with 15.6", 18.5", 21.5" and 24" TFT LED Backlight LCDs in a Full IP65 aluminium chassis.



### 6. Rack IPCs

19" 4U rack solutions with a wide range of configurations, motherboards, expansion slots and Intel® Core™ i3, i5, i7, dual and quad core processors up to Intel<sup>®</sup> Kaby Lake<sup>™</sup> platform.



### 7. Industrial Monitors

The panel Industrial Monitors MHR100 and MKR100 are available with LCDs from 8.4" to 24", with 4:3, 5:4 or Wide format, and four front panel variants.

Arm Mounting Monitors are compact, fanless, ergonomic and easy to install solutions, compatible with the most common mounting standards and are available with 15.6", 18.5", 21.5" and 24" TFT LCDs in a full IP65 aluminium chassis.

versions integrate the remotation technology for digital video and USB 2.0 signal up to 100 m with a Cat 5e SF/UTP or Cat 6A S/FTP cable



19

## **ARM based Panels**

The ARM based Panels, with Cortex A8 and A9 processors, are available with Microsoft Windows Embedded Compact 7 Pro or Linux operating systems.

They include a wide range of 16 million colours TFT LED Backlight LCD screens, from 4.3" up to 15.6" with resistive touchscreens and Aluminium or True Flat Aluminium front Panels and True Flat Aluminium with glass projected capacitive Multitouch screen.



### **RT25**

## Entry level ARM based panel IPCs





The ARM based Panel IPCs of the RT25 family have the smallest LCD sizes of the ASEM portfolio. They are based on the ARM Cortex A8 for the operating system (i.MX535) 1GHz processor. The "all in one" motherboard provides one Ethernet 100Mbps port, one

USB 2.0 port, one serial RS232/422/485 interface with rear access, 1 GB DDR3 RAM, 256MB Nand-Flash and 4GB pseudo-SLC eMMC memory to save and manage application and project data.

The RT25 family is available with 16 million colours LED Backlight TFT LCDs, 4.3" and 7" in Wide aspect ratio, with Aluminium or Aluminium True flat front panels and 4 wires resistive touchscreen. RT25 systems have a 24 VDC power supply input.



### Highlights

- → "All in one" motherboard
- → Microsoft Windows Embedded Compact 7 Pro or Linux Yocto operating system
- → ARM Cortex A8 processor (i.MX535)
- → Fanless ARM based panel IPC with 0°C÷50°C operating temperature
- → 4.3" and 7" LCDs in Wide aspect ratio
- → 24 VDC power supply input
- → CE, cULus LISTED (508) certifications



## RT30 / RT31

## ARM Cortex A8 based panel IPC





The ARM based Panel IPC family RT30/31 is based on the ARM Cortex A8 1GHz/800MHz processor (i.MX535/i.MX537). The "all in one" motherboard provides one Ethernet 10/100Mbps port, one Ethernet 100Mbps port, two USB 2.0 ports, one serial rear access, 1 GB DDR3 RAM, 256MB Nand-Flash for the operating system and the

runtimes, 4GB pseudo-SLC eMMC memory to save and manage application and project data and a removable SDHC memory slot. The RT30/31 family is available with 16 million colours LED Backlight TFT LCDs from 5.7" to 15.6", in 4:3 and Wide aspect ratio, with RS232/422/485 interface with Aluminium or Aluminium True flat front panels and 4 or 5 wires resistive touchscreen. All version with Wide LCDs are

also available with aluminium and glass TrueFlat Capacitive front panels, with projected capacitive touchscreen. RT30/31 systems have a 24 VDC power supply input and optionally an integrated MicroUPS based on supercapacitors. RT31 versions have an additional CAN interface and isolated power supply.





### **O** Highlights


- → "All in one" motherboard
- → Microsoft Windows Embedded Compact 7 Pro or Linux Yocto operating system
- → ARM Cortex A8 processor (i.MX535/i.MX537)
- → Fanless ARM based panel IPC with 0°C÷50°C operating temperature
- → 5.7", 8.4", 10.4", 12.1" and 15" LCDs in 4:3 aspect ratio, 7", 10.1", 12.1" and 15.6" LCDs in
- → 24 VDC power supply input (isolated on RT31)
- → Integrated MicroUPS with supercapacitors (optional)
- → RT31 version with additional CAN interface
- → CE, cULus LISTED (508) certifications
- → ATEX area 2/22 certification (only for RT30)

	RT25	RT25-TF	RT30	RT30-TF	RT30-TFC	RT31	RT31-TF	RT31-TFC	
OS AVAILABLE	Microsoft Windows Embedded Compact 7 Pro with Datalight Reliance Nitro file system								
	Embedded Linux distribution based on Yocto Project								
					No OS				
LED backlight TFT LCD		- 480x272 - 800x480	7" W - 8.4" - { 10.1" W - 10.4" - 12.1" - 12.1" U - 15.0" - 1	640x480 800x480 800x600 - 1280x800 800x600 800x600 11280x800 1280x800 1024x768 - 1366x768	7" W - 800x480 10.1" W - 1280x800 12.1" W - 1280x800 15.6" W - 1366x768	8.4" - 10.4" - 10.1" W 12.1" - 12.1" - 12.1" W 15.0" -	800x480 800x600 - 1280x800 - 1280x800 - 800x600 1024x768 - 1280x800 1024x768 - 1366x768	7" W - 800x480 10.1" W - 1280x800 12.1" W - 1280x800 15.6" W - 1366x768	
TOUCHSCREEN	Resisti	ve 4 wires	for 5.7 Resistiv	re 4 wires " and 7" re 5 wires ner sizes	P-CAP Projective Capacitive	for 5. Resisti	ve 4 wires 7" and 7" ve 5 wires her sizes	P-CAP Projective Capacitive	
FRONT PANEL	Aluminium	True Flat Aluminium	Aluminium	True Fla	t Aluminium	Aluminium	True F	lat Aluminium	
PROTECTION GRADE				IP66, Enclo	sure type 4x - frontal				
PROCESSOR		ARM Co	rtex A8 processo	r i.MX535 1 GHz		ARM Cort	ex A8 processo	r i.MX537 800 MHz	
SYSTEM MEMORY - RAM				1 GB wi	th DDR3 soldered				
MASS STORAGE		4	256 MB Rea GB eMMC pseu	ad-Only NAND-Fl do-SLC, file syste	ash for operating sys m organization for pr	tem and runti ojects and ap	me olications		
		-			1 x Slot SD/	SDHC v2.0			
LAN		rnet 100 Mbps RJ45)			LAN1 Ethernet 10/ LAN2 Ethernet 10/				
USB	1 x USB 2.0	rear (Type-A)			2 x USB 2.0 r	ear (Type-A)			
SERIAL				1 x RS-23	2/422/485 (DB15M)				
FIELDBUS			-			1 x CAN isc	lated channel (l integrated co	DB9M) with FlexCAN ntroller	
POWER		24VDC (18 ÷ 36VDC) 24VDC (18 ÷ 36VDC) isola			DC) isolated				
SUPPLY INPUT		-		Backup for micro	ointerruption, max 50	0ms, with sup	ercapacitors (op	tional)	
OPERATING TEMPERATURE	0°C÷50°C								
APPROVALS	CE, cULus	LISTED (508)	CE, cULus LISTED (508), ATEX zone 22, II 3 D		ED (508), ATEX zone , II 3 G D		CE, cULus LIST	ED (508)	



### RT35 [new]

## ARM multicore based panel IPC





The ARM based Panel IPC family RT35 is based on the ARM Cortex A9 1GHz multicore processor (i.MX6 DualLite).

The "all in one" motherboard provides one Ethernet 10/100/1000Mbps port, one USB 2.0 port and a serial RS232/422/485 interface

with rear access, 1 GB DDR3 memory

The RT35 family is available with 16 milion color LED Backlight TFT LCDs from 7" to 12.1", in 4:3 and Wide aspect ratio, with Aluminium or Aluminium True flat front panels and 4 or 5 wires

resistive touchscreen. RAM, 4GB Pseudo-SLC eMMC All version with Wide LCDs are also available with aluminium and glass TrueFlat Multitouch front panels, with projected capacitive touchscreen. RT35 systems have an isolated 24 VDC power supply input.



### **O** Highlights

- → "All in one" motherboard
- → Microsoft Windows Embedded Compact 7 Pro or Linux Yocto operating system
- → ARM Cortex A9 dual core processor (i.MX6 DualLite)
- → Fanless ARM based panel IPC with 0°C÷50°C operating temperature
- $\rightarrow$  8.4", 10.4" and 12.1" LCDs in 4:3 aspect ratio, 7", 10.1" and 12.1" LCDs in Wide aspect ratio
- → Isolated 24 VDC power supply input
- → CE, cULus LISTED (61010) certifications

## Gallery






	RT35	RT35-TF	RT35-TFM			
O.S. AVAILABLE	Windows Embedo	Windows Embedded Compact 7 Pro with Datalight Reliance Nitro file system				
	Embe	edded Linux distribution based on Yocto F	roject			
		No OS				
PROCESSOR		ARM Cortex A9 1GHz i.MX6 DualLite				
SYSTEM MEMORY - RAM		1 GB DDR3 soldered on board				
MASS STORAGE		4 GB eMMC pseudo-SLC				
LED backlight TFT LCD	7" W - 1 8.4" - 8 10.1" W - 10.4" - 12.1" - 12.1" - 1 12.1" W-	7" W - 800x480 10.1" W - 1280x800 12.1" W- 1280x800				
TOUCHSCREEN	Resistive	4 / 5 wires	P-CAP Multitouch			
FRONT PANEL	Aluminium	True Flat /	Aluminium			
PROTECTION DEGREE		IP66, Enclosure type 4x - front				
INTERFACES		1 x LAN 10/100/1000 Mbps (RJ45)				
	1 x USB 2.0 rear (Type-A)					
	1 x RS232/422/485 (DB9M)					
POWER SUPPLY INPUT	24VDC (18÷32VDC) isolated					
OPERATING TEMPERATURE		0°C÷50°C				
APPROVALS		CE, cULus LISTED (61010) pending				



### **RT40**

## ARM Cortex A9 multicore based panel IPC





The ARM based Panel IPC with extended temperature range are based on the ARM Cortex A9 1GHz multicore processor (i.MX6 DualLite). The "all in one" motherboard provides two Ethernet 10/100/1000Mbps ports, two USB 2.0 ports, a serial RS232/422/485 interface

with rear access, 1 GB DDR3 family RT40 and its ET versions RAM, 4GB Pseudo-SLC eMMC memory and a slot for a removable MicroSD with rear access. Optionally, an additional RS485 or CAN serial port is available. The RT40 family is available with 16 million colours LED Backlight TFT LCDs from 7" to 15.6", in 4:3 and Wide

aspect ratio, with Aluminium or Aluminium True flat front panels and 4 or 5 wires resistive touchscreen. All version with Wide LCDs are also available with aluminium and glass TrueFlat Multitouch front panels, with projected capacitive touchscreen. RT40 systems have an isolated 24 VDC power supply input.





### **O** Highlights

- → "All in one" motherboard
- → Microsoft Windows Embedded Compact 7 Pro or Linux Yocto operating system
- → ARM Cortex A9 dual core processor (i.MX6 DualLite)
- → Fanless ARM based panel IPC with 0°C÷50°C operating temperature
- → 8.4", 10.4", 12.1" and 15" LCDs in 4:3 aspect ratio, 7", 10.1", 12.1" and 15.6" LCDs in Wide
- → Isolated 24 VDC power supply input
- → CE, cULus LISTED (61010) certifications
- → ATEX area 2/22 certification

## Gallery







	RT40 / RT40 ET	RT40-TF / RT40-TF ET	RT40-TFM / RT40-TFM ET		
O.S. AVAILABLE	Windows Embedo	ded Compact 7 Pro with Datalight Reliand	e Nitro file system		
	Embedded Linux distribution based on Yocto Project				
	No OS				
PROCESSOR		ARM Cortex A9 1GHz i.MX6 DualLite			
SYSTEM MEMORY - RAM		1 GB DDR3 soldered			
MASS STORAGE	1)	4 GB eMMC Pseudo-SLC microSD slot onboard with external acce	ess		
LED backlight TFT LCD	7" W - 800x480 8.4" - 800x600 10.1" W - 1280x800 10.4" - 800x600 12.1" - 800x600 12.1" - 1024x768 12.1" W - 1280x800 15.0" - 1024x768 15.0" W - 1366x768		7" W - 800x480 10.1" W - 1280x800 12.1" W- 1280x800 15.6" W - 1366x768		
TOUCHSCREEN	Resistive 4	4 / 5 wires	P-CAP Multitouch		
FRONT PANEL	Aluminium	True Flat Aluminium	True Flat Aluminium		
PROTECTION DEGREE		IP66, Enclosure type 4x - frontal			
INTERFACES		2 x LAN 10/100/1000 Mbps (RJ45)			
		2 x USB 2.0 rear (Type-A)			
		1 x RS232/422/485 (DB15M)			
	1 x RS4	185 isolated (DB9M) with terminations (o	ptional)		
	1 x CAN is	solated channel (DB9M) and terminations	(optional)		
		1 x Wireless/Modem adapter (optional)			
POWER SUPPLY INPUT	24VDC (18 ÷ 36VDC) isolated				
OPERATING TEMPERATURE	0°C÷50°C				
ET version		-10° ÷ 60°C			
APPROVALS	CE, cULus LISTED (61010), ATEX zone 22, II 3 D		STED (61010), 2/22, II 3 G D		
ET version		CE, cULus LISTED (61010) pending			



# **Panel IPCs**

ASEM Panel IPCs are low consumption and high computing performance systems, with or without fans, based on Atom, Celeron and Core™ i3, i5, i7 dual and quad core processors. Available with TFT LCDs from 6.5" to 24" and Aluminium, True Flat Aluminium, Stainless Steel True Flat with resistive touchscreens and Aluminium/True Flat Aluminium front Panels and True Flat Aluminium with glass projected capacitive Multitouch screen.





## Intel<sup>®</sup> Cedar Trail<sup>™</sup> based fanless panel IPCs





The fanless Panel IPC family HT2000 is based on the Atom™ D2550 1,86GHz dual core processor of the Intel® Cedar Trail™ platform. The "all in one" motherboard provides two Ethernet 10/100/1000Mbps ports, that support "Jumbo Frame" and "Wake on Lan" functionalities, four USB 2.0 ports, a serial RS232 interface, a DVI-I (DVI-D + VGA) video output and a SATA II CFast slot with external rear access, one SATA II connector for the installation of 2.5" HDD/

SSD, up to 4 GB RAM with one DDR3 SODIMM module and an internal connector for additional serial or USB interfaces.

The HT2000 family is available with 16 million colours LED Backlight TFT LCDs from 10.4" to 21.5", in 4:3, 5:4 and Wide aspect ratio, with Aluminium or Aluminium True flat front panels, 5 wires resistive touchscreen and an additional USB 2.0 port on front. As an alternative, the systems with 12.1", 15", 17" and 19" LCD can have a Stainless Steel

True Flat front panel. All version with Wide LCDs are also available with aluminium ang glass TrueFlat Multitouch front panels, with projected capacitive touchscreen. HT2000 systems have an isolated 24 VDC power supply input and optionally an integrated UPS with external battery pack.

The systems are available in two versions, the SO with the possibility to install additional interfaces and the S1 with a PCI or PCIe x1 slot.





### • Highlights

- $\ensuremath{\rightarrow}$  UBIQUITY remote assistance software providing remote access to the system
- → "All in one" motherboard
- → Intel<sup>®</sup> Cedar Trail<sup>™</sup> platform
- → Fanless panel IPC with 0°C÷50°C operating temperature
- $\rightarrow$  10.4", 12.1" and 15" LCDs in 4:3 aspect ratio, 17" and 19" LCDs in 5:4 aspect ratio, 15.6", 18.5" and 21.5" LCDs in Wide aspect ratio
- → Isolated 24 VDC power supply input
- → Integrated UPS with external battery pack (optional)
- → S1 version with one PCI or PCIe x1 expansion slot
- → CE, cULus LISTED (508) certifications

## Gallery







	HT2000	HT2000-TF	HT2000-TFX	HT2000-TFM	
LED backlight TFT LCD	12.1" - { 12.1" - 1 15.0" - 1 15.6" W - 17" - 12 18.5" W -	024x768 024x768 1366x768 80x1024 1366x768 80x1024	12.1" - 800x600 12.1" - 1024x768 15.0" - 1024x768 17" - 1280x1024 19" - 1280x1024	15.6" W - 1366x768 18.5" W - 1366x768 21.5" W - 1920x1080	
TOUCHSCREEN	Resistive 5 wires  GFG (optional)	Resistive 5 wires	Resistive 5 wires	P-CAP Multitouch	
FRONT PANEL	Aluminium	True Flat Aluminium	Stainless Steel True Flat	True Flat Aluminium	
PROTECTION GRADE		IP66 -	frontal		
PROCESSOR	Intel®	Atom™ D2550 1,86 GHz, 2 core	es / 4 threads, 1MB L2 cache, sol	dered	
CHIPSET	Intel® NM10				
VIDEO CONTROLLER	GMA3650 Integr	ated in Intel® Atom™ microproc	essor, 640MHz, LVDS 8bit/colou	r digital interface	
SYSTEM MEMORY - RAM		1GB or 2GB or 4GB (1 x	SODIMM DDR3 module)		
MASS STORAGE	1 bootable CFast SATA II slot onboard with external access $1 \times 0$ onboard connector for 2.5" SSD/HDD SATA II with installation kit $1 \times 0$ PS/2 for keyboard or mouse				
LAN		2 x LAN 10/100/1000M	Abps (2 x Intel® 82574L)		
PS/2		1 x PS/2 for key	board or mouse		
USB	4 x USB 2.0 rear (Type-A) 1 x USB 2.0 front (Type-A)			rear (Type-A)	
SERIAL		1 x RS23	2 (DB9M)		
VIDEO OUTPUT		1 x VGA or 1 x DV	/I-I (DVI-D + VGA)		
ADD-ON INTERFACES			5M)+ 1 x USB 2.0 (Type-A)		
(max 1)			solated + 1 x USB 2.0 (Type-A)		
			2 (DB9M)		
EVENNICIONI CLOTO	2		.0 (Type-A)	1	
EXPANSION SLOTS S0			eldbuses, I/O and NVRAM board		
S1	2 x MiniPCI dedicated to ASEM fieldbuses, I/O and NVRAM boards 1 x PCI or 1 x PCIe x1 (2.5 Gb/s)				
POWER SUPPLY INPUT	24VDC (18÷32VDC) isolated with or without UPS (optional) with external battery pack				
O.S. CERTIFIED	Microsoft Windows 7 Pro/Ultimate 32 bit, Windows XP Pro 32 bit, Microsoft Windows Embedded Standard 7E/7P 32 bit, Windows Embedded Standard 2009 (XPe SP3) 32 bit, Microsoft Windows Embedded Compact 7 Pro				
OPERATING	0°C÷50°C				
TEMPERATURE			ith 24x7 HDD		
APPROVALS	CE, cULus LISTED (508)				



## Entry level Intel<sup>®</sup> Bay Trail<sup>™</sup> based fanless panel IPCs





The fanless Panel IPC family

small LCD sizes, that offers an excellent performance/

Celeron J1900 2GHz quad

core 64 bit processor of the

Intel® Bay Trail™ System On

Chip (SoC) platform.

provides two Ethernet

HT2150 is an entry-level

solution, available with

10/100/1000Mbps ports, that support "Jumbo Frame" and "Wake on Lan" functionalities, a USB 3.0 port, a USB 2.0 port and a SATA II CFast slot price ratio. It is based on the with rear external access, an mSATA connector for SATA II SSD, up to 8 GB RAM with one DDR3 SODIMM module and an internal connector for additional serial or USB The "all in one" motherboard interfaces.

The HT2150 family is available front panels, with projected with 16 million colours LED Backlight TFT LCDs from 6.5" to 15.6", in 4:3 and Wide aspect ratio, with Aluminium or Aluminium True flat front panels, 5 wires resistive touchscreen and an additional USB 2.0 port on front. All version with Wide LCDs are also available with aluminium and glass TrueFlat Multitouch

capacitive touchscreen. HT2150 systems have an isolated 24 VDC power supply input and optionally an integrated UPS with external battery pack. The systems are available in two versions, the SL with a reduced depth and the S0 with the possibility to install additional interfaces.





### **O** Highlights

- → UBIQUITY remote assistance software providing remote access to the system
- → Support to 32 or 64 bit operating systems
- → "All in one" motherboard
- → High performance Intel® Bay Trail™ SoC platform
- → Fanless panel IPC with 0°C÷50°C operating temperature
- → 6.5", 8.4", 10.4", 12.1" and 15" LCDs in 4:3 aspect ratio, 7", 10.1", 12.1" and 15.6" LCDs in Wide aspect ratio
- → Isolated 24 VDC power supply input
- → Onboard connector for NETcore X fieldbus boards
- → Integrated UPS with external battery pack (optional)
- → SL version with reduced depth
- → CE, cULus LISTED (61010) certifications


## Gallery

## Add-On boards



### **Position A**

- → 1 x RS232/422/485 + 1 x USB 2.0
- → 1 x RS232/422/485 isol. + 1 x USB 2.0
- → 2 x RS232
- → 1/2 x USB 2.0
- → 1 x LAN Gigabit + 1 x USB 2.0
- → 1 x NETcore X fieldbus board
- → Wireless/Bluetooth/Modem



	HT2150	HT2150-TF	HT2150-TFM	
LED backlight TFT LCD	6.5" - 640x480 7" W - 800x480 8.4" - 800x600 10.1" W - 1280x800 10.4" - 800x600 12.1" - 800x600 12.1" - 1024x768 12.1" W - 1280x800 15.0" - 1024x768 15.0" W - 1366x768		7" W - 800x480 10.1" W - 1280x800 12.1" W - 1280x800 15.6" W - 1366x768	
TOUCHSCREEN	Resistive 5 wires GFG (optional)	Resistive 5 wires	P-CAP Multitouch	
FRONT PANEL	Aluminium		True Flat Aluminium	
PROTECTION GRADE		IP66 -	frontal	
PROCESSOR	Intel	<sup>®</sup> Celeron J1900 2.0Ghz, 4 cores	s / 4 threads, 2MB L2 cache, soldered	
VIDEO CONTROLLER	Intel® HD Graphics integrated in microprocessor, 688MHz Clock 854MHz Turbo, LVDS 8bit/colour digital interfa			
SYSTEM MEMORY - RAM	1GB or 2GB or 4GB or 8GB (1 x SODIMM DDR3 module)			
MASS STORAGE	1 bootable CFast SATA II slot onboard with external access 1 x onboard connector for direct insertion of mSATA SSD SATA II			
LAN		2 x LAN 10/100/1000Mb	ps (RJ45 - 2 x Intel® I210)	
USB	1 x USB 3.0 rear (Type-A) 1 x USB 2.0 rear (Type-A) 1 x USB 2.0 front (Type-A)		1 x USB 3.0 rear (Type-A) 1 x USB 2.0 rear (Type-A)	
ADD-ON INTERFACES		1 x RS232/422/485 (DB15	5M)+ 1 x USB 2.0 (Type-A)	
(only for S0, max 1)		1 x RS232/422/485 (DB15M) is	solated + 1 x USB 2.0 (Type-A)	
		2 x RS23.	2 (DB9M)	
	1 x USB 2.0 (Type-A)			
		2 x USB 2.	0 (Type -A)	
		1 x LAN 10/100/1000Mbps (R.	J45 - Intel® I210) + 1 x USB 2.0	
	1 x NETcore X fiel	dbus boards for EtherCAT, Ether	Net IP, PROFINET, PROFIBUS, CANopen protocols	
			oth/Modem adapter	
POWER SUPPLY INPUT	24VDC (18		ut UPS (optional) with external battery pack	
			supply (optional for S0)	
O.S. CERTIFIED		Microsoft Windows 7 Pro/Ultimate 32/64 bit, Microsoft Windows Embedded Standard 7E/7P 32/64 bit, Microsoft Windows 8.1 Industry Pro 32/64 bit, Microsoft Windows 10 64 bit, Microsoft Windows 10 IoT Enterprise 2016 64 bit		
OPERATING TEMPERATURE	0°C÷50°C			
APPROVALS		CE, cULus LIS	STED (61010)	



## Intel<sup>®</sup> Bay Trail<sup>™</sup> based fanless panel IPCs





The fanless Panel IPC family HT2200 is based on the Celeron J1900 2GHz quad core 64 bit processor of the Intel® Bay Trail™ System On Chip (SoC) platform.

The "all in one" motherboard provides two Ethernet 10/100/1000Mbps ports, that support "Jumbo Frame" and "Wake on Lan" functionalities, one USB 3.0 port, two USB 2.0 ports, a serial RS232 interface, a DVI-I (DVI-D + VGA) video output and a SATA II CFast slot with rear external access, an mSATA connector for SATA II

SSD, one SATA II connector for the installation of 2.5" HDD/ SSD, up to 8 GB RAM with one DDR3 SODIMM module and an internal connector for additional serial or USB interfaces. The HT2200 family is available with 16 million colours LED Backlight TFT LCDs from 10.1" to 24", in 4:3, 5:4 and Wide aspect ratio, with Aluminium or Aluminium True flat front panels, The systems are available in 5 wires resistive touchscreen and an additional USB 2.0 port on front. As an alternative, the systems with 12.1", 15", 17" and 19" LCD can have a Stainless

Steel True Flat front panel. All version with Wide LCDs are also available with aluminium and glass TrueFlat Multitouch front panels, with projected capacitive touchscreen. HT2200 systems have an

isolated 24 VDC power supply input and optionally an integrated UPS with external battery pack.

three versions, the SL with a reduced depth, the S0 with the possibility to install additional interfaces and the S1 with a PCI or PCIe x1 slot.






### • Highlights

- → UBIQUITY remote assistance software providing remote access to the system
- → Support to 32 or 64 bit operating systems
- → "All in one" motherboard
- → High performance Intel® Bay Trail™ SoC platform
- → Fanless panel IPC with 0°C÷50°C operating temperature
- → 10.4", 12.1" and 15" LCDs in 4:3 aspect ratio, 17" and 19" LCDs in 5:4 aspect ratio, 10.1", 12.1", 15.6", 18.5", 21.5" and 24" LCDs in Wide aspect ratio
- → Isolated 24 VDC power supply input
- → Integrated UPS with external battery pack (optional)
- → Onboard connector for NETcore X fieldbus boards
- → SL version with reduced depth
- → S1 version with one PCI or PCIe x1 expansion slot
- → CE, cULus LISTED (508) certifications

## Gallery




### Add-On boards

### **Position A**

- → 1 x RS232/422/485 + 1 x USB 2.0
- → 1 x RS232/422/485 isol. + 1 x USB 2.0
- → 2 x RS232
- → 2 x USB 2.0

### Position B

- → 1 x LAN Gigabit
- → 1 x NETcore X fieldbus board
- → Wireless/Bluetooth/Modem



	HT2200	HT2200-TF	HT2200-TFX	HT2200-TFM	
LED backlight TFT LCD	10.1" W - 1280x800 (SL) 10.4" - 800x600 12.1" - 800x600 12.1" - 1024x768 12.1" W - 1280x800 15.0" - 1024x768 15.6" W - 1366x768 15.6" W - 1920x1080 17" - 1280x1024 18.5" W - 1366x768 18.5" W - 1920x1080 19" - 1280x1024 21.5" W - 1920x1080 24" W - 1920x1080		12.1" - 800x600 12.1" - 1024x768 15.0" - 1024x768 17" - 1280x1024 19" - 1280x1024	10.1" W - 1280x800 (SL) 12.1" W - 1280x800 15.6" W - 1366x768 15.6" W - 1920x1080 18.5" W - 1366x768 18.5" W - 1920x1080 21.5" W - 1920x1080 24" W - 1920x1080	
TOUCHSCREEN	Resistive 5 wires  GFG (optional)	Resistive 5 wires	Resistive 5 wires	P-CAP Multitouch	
FRONT PANEL	Aluminium	True Flat Aluminium	Stainless Steel True Flat	True Flat Aluminium	
PROTECTION GRADE		IP66 -	frontal		
PROCESSOR	Intel® Celeron J19	900 2.00Ghz (2.42Ghz Burst) a 6	4 bit, 4 cores / 4 threads, 2MB L	2 cache, soldered	
VIDEO CONTROLLER	Intel® HD Graphics integr	rated in microprocessor, 688MH	Iz Clock 854MHz Turbo, LVDS 8b	oit/colour digital interface	
SYSTEM MEMORY - RAM	1GB or 2GB or 4GB or 8GB (1 x SODIMM DDR3 module)				
MASS STORAGE SL/S0/S1	1 x bootable CFast SATA II slot on board with external access 1 x onboard connector for direct insertion of mSATA SSD SATA II				
S0/S1	1 x bootable CFast SATA II slot on board with external access 1 x onboard connector for 2,5" SSD/HDD 24x7 SATA II with internal installation kit (HT2200 S0/S1)				
LAN			ps (RJ45 - 2 x Intel® I210)	, ,	
USB	1 x USB 3.0 rear (Type-A) 2 x USB 2.0 rear (Type-A) 1 x USB 2.0 rear (Type-A) 2 x USB 2.0 rear (Type-A) 1 x USB 2.0 front (Type-A)				
SERIAL		1 x RS23	2 (DB9M)		
VIDEO OUTPUT		1 x DVI-I (DVI-D +	VGA with adapter)		
ADD-ON INTERFACES		1 x RS232/422/485 (DB15	5M)+ 1 x USB 2.0 (Type-A)		
(only for SO/S1)		1 x RS232/422/485 (DB15M) i	solated + 1 x USB 2.0 (Type-A)		
Position A (max 1)		2 x RS23	2 (DB9M)		
(		2 x USB 2	.0 (Type-A)		
		1 x LAN 10/100/1000N	1bps (RJ45 - Intel® I210)		
Position B (max 1)	1 x NETcore X fiel	dbus boards for EtherCAT, Ether	rNet IP, PROFINET, PROFIBUS, CA	Nopen protocols	
(****** =/		1 x Wireless/Blueto	oth/Modem adapter		
EXPANSION SLOTS S1		1 x	PCI		
POWER SUPPLY INPUT	24VDC (18-	÷32VDC) isolated with or withou	ut UPS (optional) with external b	attery pack	
			wer supply (optional)		
O.S. CERTIFIED	Microsoft Windows 7 Pro/Ultimate 32/64 bit, Microsoft Windows Embedded Standard 7E/7P 32/64 bit, Microsoft Windows 8.1 Industry Pro 32/64 bit, Microsoft Windows 10 64 bit, Microsoft Windows 10 IoT Enterprise 2016 64 bit				
OPERATING			-50°C		
TEMPERATURE	0°C÷45°C with 24x7 HDD				
APPROVALS		CE, cULus l	ISTED (508)		



## Intel<sup>®</sup> Ivy Bridge<sup>™</sup> based fanless panel IPCs





The fanless Panel IPC family HT3000 is based on the third generation Core i3, i5, i7 (35W) and Celeron (17W) of the Intel<sup>®</sup> Ivy Bridge™ platform.

The "all in one" motherboard provides three Ethernet 10/100/1000Mbps ports, that support "Jumbo Frame" and "Wake on Lan" functionalities, two USB 3.0 ports, two USB 2.0 ports, a serial RS232 interface, a DVI-I (DVI-D + II CFast slot with rear external access, an mSATA connector for SATA III SSD, one SATA III

connector for the installation of 2.5" HDD/SSD, up to 16 GB RAM with two DDR3 SODIMM modules and an internal connector for additional serial, front panels, with projected USB or Ethernet interfaces. The HT3000 family is available with 16 million colours LED Backlight TFT LCDs from 12.1" to 24", in 4:3, 5:4 and Wide aspect ratio, with Aluminium or Aluminium True flat front panels, 5 wires resistive touchscreen and an additional VGA) video output and a SATA USB 2.0 port on front. As an alternative, the systems with 12.1", 15", 17" and 19" LCD can have a Stainless Steel

True Flat front panel. All version with Wide LCDs are also available with aluminium and glass TrueFlat Multitouch capacitive touchscreen. HT3000 systems have an isolated 24 VDC power supply input and optionally an integrated UPS with external battery pack. The systems are available in two versions, the S0 with the possibility to install additional interfaces and the S1 with a

PCI or PCIe x4 slot.





### • Highlights

- → UBIQUITY remote assistance software providing remote access to the system
- → "All in one" motherboard
- → 17W (Celeron) or 35W (Core i3, i5, i7) processors Intel® Ivy Bridge™ platform
- → Fanless panel IPC with 0°C÷50°C operating temperature
- → 12.1" and 15" LCDs in 4:3 aspect ratio, 17" and 19" LCDs in 5:4 aspect ratio, 12.1", 15.6", 18.5", 21.5" and 24" LCDs in Wide aspect ratio
- → Isolated 24 VDC power supply input
- → Integrated UPS with external battery pack (optional)
- → S1 version with one PCI or PCIe x4 expansion slot
- → CE, cULus LISTED (508) certifications

## Gallery







	HT3000	HT3000-TF	HT3000-TFX	HT3000-TFM	
LED backlight TFT LCD	12.1" - 800x600 12.1" - 1024x768 12.1" W - 1280x800 15.0" - 1024x768 15.6" W - 1366x768 15.6" W - 1920x1080	17" - 1280x1024 18.5" W - 1366x768 18.5" W - 1920x1080 19" - 1280x1024 21.5" W - 1920x1080 24" W - 1920x1080	12.1" - 800x600 12.1" - 1024x768 15.0" - 1024x768 17" - 1280x1024 19" - 1280x1024	12.1" W - 1280x800 15.6" W - 1366x768 15.6" W - 1920x1080 18.5" W - 1366x768 18.5" W - 1920x1080 21.5" W - 1920x1080 24" W - 1920x1080	
TOUCHSCREEN	Resistive 5 wires  GFG (optional)	Resistive 5 wires	Resistive 5 wires	P-CAP Multitouch	
FRONT PANEL	Aluminium	True Flat Aluminium	Stainless Steel True Flat	True Flat Aluminium	
PROTECTION GRADE		IP66 -			
PROCESSOR	Intel® Intel® ( Intel® Core™ i5	Celeron™ 1020E, 2.20GHz, 2 cor Core™ i3-3120ME, 2.40GHz, 2 co 5-3610ME, 2.70GHz (3.3GHz Turk	res / 2 threads, 2MB Smart cache res / 2 threads, 2MB Smart cache res / 4 threads, 3MB Smart cach po), 2 cores / 4 threads, 3MB Sm o), 4 cores / 8 threads, 6MB Sma	e, 35W e, 35W art cache, 35W	
CHIPSET		Intel® HM76 E	xpress Chipset		
VIDEO CONTROLLER	In Inte	tel® HD Graphics, 650MHz integ el® HD Graphics 4000, 650MHz i	rated in Celeron™ microprocess ntegrated in Core™ microproces	or sor	
SYSTEM MEMORY - RAM		2GB or 4GB or 8GB or 16GB (	2 x SODIMM DDR3 modules)		
MASS STORAGE	1 bootable CFast SATA II slot onboard with external access 1 x onboard connector for 2.5" SSD/HDD SATA III with internal installation kit 1 x onboard connector for direct insertion of mSATA SSD SATA III				
LAN	3	3 x LAN 10/100/1000Mbps (2 x I	ntel® 82574L, 1 x Intel®82579LM	)	
USB	2 x USB 3.0 rear (Type-A) 2 x USB 2.0 rear (Type-A) 2 x USB 2.0 rear (Type-A) 1 x USB 2.0 front (Type-A)				
SERIAL		1 x RS23	2 (DB9M)		
PS/2		1 x PS/2 for key	board or mouse		
VIDEO OUTPUT		1 x VGA or 1 x DV	I-I (DVI-D + VGA)		
ADD-ON INTERFACES		1 x RS232/422/485 (DB15	5M)+ 1 x USB 2.0 (Type-A)		
(max 1)		1 x RS232/422/485 (DB15M) is	solated + 1 x USB 2.0 (Type-A)		
	2 x RS232 (DB9M)				
			0 (Type-A)		
		1 x Ethernet10/100/10			
			tch 4 x 10/100/1000Mbps		
<b>EXPANSION SLOTS</b> S0			eldbuses, I/O and NVRAM board		
S1		1 x PCI or 1 x P	eldbuses, I/O and NVRAM board PCIe x4 (5 Gb/s)		
POWER SUPPLY INPUT	24VDC (18-		ut UPS (optional) with external b	attery pack	
A			wer supply (optional)		
O.S. CERTIFIED	Microsoft Windows 7 Pro/Ultimate 32/64 bit, Windows XP Pro 32 bit, Microsoft Windows Embedded Standard 7E/7P 32/64 bit, Windows Embedded Standard 2009 (XPe SP3) 32 bit, Microsoft Windows 8.1 Industry Pro 32/64 bit, Microsoft Windows 10 64 bit, Microsoft Windows 10 IoT Enterprise 2016 64 bit				
OPERATING TEMPERATURE			-50°C		
			th 24x7 HDD		
APPROVALS		CE, cULus L	ISTED (508)		



## Intel® Broadwell™ U based fanless panel IPCs





The fanless Panel IPC family HT3200 is based on the fifth generation Core i3, i5, i7 and Celeron of the Intel® Broadwell™ U platform. The "all in one" motherboard provides three Ethernet 10/100/1000Mbps ports, that support "Jumbo Frame" and "Wake on Lan" functionalities, two USB 3.0 ports, one USB 2.0 or Aluminium True flat front port, a serial RS232 interface, a DVI-I (DVI-D + VGA) video output and a SATA III CFast slot USB 2.0 port on front. As an with rear external access, an mSATA connector for SATA III SSD, one SATA III connector for have a Stainless Steel True Flat the installation of 2.5" HDD/

SSD, up to 16 GB RAM with one DDR3 SODIMM module and an internal connector for additional serial, USB or Ethernet interfaces. The HT3200 family is available with 16 million colours LED Backlight TFT LCDs from 12.1" to 24", in 4:3, 5:4 and Wide aspect ratio, with Aluminium panels, 5 wires resistive touchscreen and an additional alternative, the systems with 12.1", 15", 17" and 19" LCD can PCI or PCIe x4 slot. front panel.

All version with Wide LCDs are also available with aluminium and glass TrueFlat Multitouch front panels, with projected capacitive touchscreen. HT3200 systems have an isolated 24 VDC power supply input and optionally an integrated UPS with external battery pack. The systems are available in

three versions, the SL with a reduced depth, the S0 with the possibility to install additional interfaces and the S1 with a





- → UBIQUITY remote assistance software providing remote access to the system
- → "All in one" motherboard
- → 15W processors Intel® Broadwell™ U platform
- → Fanless panel IPC with 0°C÷50°C operating temperature
- → 12.1" and 15" LCDs in 4:3 aspect ratio, 17" and 19" LCDs in 5:4 aspect ratio, 12.1", 15.6", 18.5", 21.5" and 24" LCDs in Wide aspect ratio
- → Isolated 24 VDC power supply input
- → Integrated UPS with external battery pack (optional)
- → Onboard connector for NETcore X fieldbus boards
- → SL version with reduced depth
- → S1 version with one PCI or PCIe x4 expansion slot
- → CE, cULus LISTED (61010) certifications

## Gallery

## Add-On boards


→ 1 x RS232/422/485 + 1 x USB 2.0 → 1 x RS232/422/485 isol. + 1 x USB 2.0

→ 2 x RS232

→ 2 x USB 2.0

### **Position B**

- → 1 x LAN Gigabit
- → 1 x NETcore X fieldbus board
- → Wireless/Bluetooth/Modem



	HT3200	HT3200-TF	HT3200-TFX	HT3200-TFM		
LED backlight TFT LCD	12.1" - 800x600 12.1" - 1024x768 12.1" W - 1280x800 15.0" - 1024x768 15.6" W - 1366x768 15.6" W - 1920x1080	17" - 1280x1024 18.5" W - 1366x768 18.5" W - 1920x1080 19" - 1280x1024 21.5" W - 1920x1080 24" W - 1920x1080	12.1" - 800x600 12.1" - 1024x768 15.0" - 1024x768 17" - 1280x1024 19" - 1280x1024	12.1" W - 1280x800 15.6" W - 1366x768 15.6" W - 1920x1080 18.5" W - 1366x768 18.5" W - 1920x1080 21.5" W - 1920x1080 24" W - 1920x1080		
TOUCHSCREEN	Resistive 5 wires	Resistive 5 wires	Resistive 5 wires	P-CAP Multitouch		
	GFG (optional)					
FRONT PANEL	Aluminium	True Flat Aluminium	Stainless Steel True Flat	True Flat Aluminium		
PROTECTION GRADE		IP66 -				
PROCESSOR (soldered)	Intel® Intel® Core™ i	Core™ i3-5010U 2,1Ghz, 2 cores 5-5350U 1,8Ghz (2,9GHz Turbo)	<ul> <li>- 2 threads - 2MB smart cache -</li> <li>5 - 4 threads - 3MB smart cache</li> <li>, 2 cores - 4 threads - 3MB smar</li> <li>, 2 cores - 4 threads - 4MB smar</li> </ul>	- 15W t cache - 15W		
CHIPSET	Intel® Broadwe	ll PCH-LP (Platform Controller H	lub - Low Power) • Included into	processor chip		
VIDEO CONTROLLER	Inte	Intel® HD Graphics integrated in microprocessor Celeron 3765U, 850MHz Clock Intel® HD Graphics 5500 integrated in microprocessor i3, 900MHz Clock Intel® HD Graphics 6000 integrated in microprocessor i5, i7, 1GHz Clock with LVDS 8bit/color digital interface				
SYSTEM MEMORY - RAM	2GB or 4GB or 8GB or 16GB (1 x SODIMM DDR3 module)					
MASS STORAGE SL/S0/S1	1 bootable CFast SATA III slot onboard with external access 1 x onboard connector for direct insertion of mSATA SSD SATA III					
S0/S1	1 x onl	poard connector for 2.5" SSD/HI	DD SATA III with internal installa	tion kit		
LAN	3 x Eth	ernet 10/100/1000 Mbps (RJ45	- 2 x Intel® I210-AT, 1 x Intel® I2:	18-LM)		
USB	2 x USB 3.0 rear (Type-A) 1 x USB 2.0 rear (Type-A) 1 x USB 2.0 rear (Type-A) 1 x USB 2.0 front (Type-A)					
SERIAL		1 x RS23	2 (DB9M)			
VIDEO OUTPUT		1 x D	VI-D			
ADD-ON INTERFACES		1 x RS232/422/485 (DB15	5M)+ 1 x USB 2.0 (Type-A)			
(only S0/S1) Position A		1 x RS232/422/485 (DB15M) is	solated + 1 x USB 2.0 (Type-A)			
(max 1)		2 x RS23	2 (DB9M)			
		2 x USB 2.	0 (Type-A)			
Position B		1 x LAN 10/100/1000M	lbps (RJ45 - Intel® I210)			
(max 1)	1 x NETcore X fiel	dbus boards for EtherCAT, Ether	Net IP, PROFINET, PROFIBUS, CA	Nopen protocols		
		1 x Wireless/Bluetoo	oth/Modem adapter			
<b>EXPANSION SLOTS</b> S1		1 x PCI or 1 x P	CIe x4 (5 Gb/s)			
POWER SUPPLY INPUT	24VDC (18-	<u> </u>	ut UPS (optional) with external b	attery pack		
			wer supply (optional)			
O.S. CERTIFIED	Microsoft Windows 7 Pro/Ultimate 32/64 bit, Microsoft Windows Embedded Standard 7E/7P 32/64 bit, Microsoft Windows 8.1 Industry Pro 32/64 bit, Microsoft Windows 10 64 bit, Microsoft Windows 10 IoT Enterprise 2016 64 bit					
OPERATING		0°C÷	-50°C			
TEMPERATURE		0°C÷45°C wi	th 24x7 HDD			
APPROVALS		CE, cULus LIS	STED (61010)			

## HT3400 / HT3600 [new]

## Intel<sup>®</sup> Skylake<sup>™</sup> H and Kaby Lake<sup>™</sup> M based fanless panel IPCs





The fanless Panel IPC family HT3400 is based on the 6th generation Core i3, i5, i7 and Celeron of the Intel<sup>®</sup> Skylake<sup>™</sup> H and the HT3600 family is based on the 7th generation Core i3, i5, i7 of the Intel® Kaby Lake™ M platform.

The "all in one" motherboard provides four Ethernet 10/100/1000Mbps ports, that support "Jumbo Frame" and "Wake on Lan" functionalities, three USB 3.0 ports, two USB 2.0 port, a serial RS232 interface, a DVI-D video output LCDs from 12.1" to 24", in 4:3, and a SATA III CFast slot with rear external access, an mSATA connector for a SATA III SSD, one SATA III connector for 2.5" SSD/HDD, up to 32 GB RAM with two DDR4 SODIMM modules and an internal connector for additional

interfaces, including serial, USB, Stainless Steel True Flat front Ehternet and remotation of the video and USB signals up to 100m (Remote Video Link). The HT3400 / HT3600 families are available with 16 million colours LED Backlight TFT 5:4 and Wide aspect ratio, with Aluminium or Aluminium True flat front panels, 5 wires resistive touchscreen and an additional USB 2.0 port on front. As an alternative, the systems with 12.1", 15", 17" and 19" LCD can have a

All version with Wide LCDs are also available with aluminium and glass TrueFlat Multitouch front panels, with projected capacitive touchscreen. The systems have an isolated 24 VDC power supply input and optionally an integrated UPS with external battery pack. The systems are available in two versions, the S0 with the possibility to install additional interfaces and the S1 with a PCI or PCIe x4 slot.





### • Highlights

- → UBIQUITY remote assistance software providing remote access to the system
- → High performance Intel® Skylake™ H (HT3400) and Kaby Lake™ M (HT3600) platforms
- → "All in one" motherboard
- → Fanless panel IPC with 0°C÷50°C operating temperature
- → 12.1" and 15" LCDs in 4:3 aspect ratio, 17" and 19" LCDs in 5:4 aspect ratio, 15.6", 18.5", 21.5" and 24" LCDs in Wide aspect ratio
- → Isolated 24 VDC power supply input
- → Integrated UPS with external battery pack (optional)
- → Onboard connector for NETcore X fieldbus boards
- → S1 version with one PCI or PCIe x4 expansion slot
- → CE, cULus LISTED (61010) certifications

## Gallery



## Technical data


## Add-On boards

### **Position A**

- → 1 x RS232/422/485 + 1 x USB 2.0
- → 1 x RS232/422/485 isol. + 1 x USB 2.0
- → 2 x RS232
- → 2 x USB 2.0
- → 1 x NETcore X fieldbus board

### **Position B**

- → 1 x LAN Gigabit
- → 1/2 x RJ45 Remote Video Link (RLV OUT)
- → 1 x NETcore X fieldbus board
- → Wireless/Bluetooth/Modem



		aata				
		HT3400/HT3600	HT3400 HT3600-TF	HT3400/HT3600-TFX	HT3400/H	T3600-TFM
LED backlight TFT LC	CD	12.1" - 800x600 12.1" - 1024x768 12.1" W - 1280x800 15.0" - 1024x768 15.6" W - 1366x768 15.6" W - 1920x1080	17" - 1280x1024 18.5" W - 1366x768 18.5" W - 1920x1080 19" - 1280x1024 21.5" W- 1920x1080 24" W - 1920x1080	12.1" - 800x600 12.1" - 1024x768 15.0" - 1024x768 17" - 1280x1024 19" - 1280x1024	12.1" W - 1280x800 15.6" W - 1366x768 15.6" W - 1920x1080 18.5" W - 1366x768	18.5" W - 1920x1080 21.5" W - 1920x1080 24" W - 1920x1080
TOUCHSCREEN		Resistive 5 wires  GFG (optional)	Resistive 5 wires	Resistive 5 wires	P-CAP N	lultitouch
FRONT PANEL		Aluminium	True Flat Aluminium	True Flat Stainless Steel	True Flat	Aluminum
PROTECTION GRADE	E			IP66 - frontal		
PROCESSOR (soldered) HT3	3400	Intel® Core i7-6820EQ 2.80GHz (3.50GHz Turbo) 64bit, 4 cores / 8 threads, 8MB Smart cache		e nart cache nart cache		
нтз	3600		© Core i5-7440EQ 2.90GF	Iz (3.60GHz Turbo) 64bit,	4 threads, 3MB Smart cache 4 cores / 4 threads, 6MB Sn 4 cores / 8 threads, 8MB Sn	nart cache
	3400		Intel® HM1	70 PCH (Platform Controll	er Hub) for HT3400	
	3600			75 PCH (Platform Controll	,	
VIDEO CONTROLLER HT3	3400	Intel® HD Graphics 510 integrated in Celeron processor • 350MHz/950MHz • DirectX 12 and OpenGL 4.4 support Intel® HD Graphics 530 integrated in Core i3 processor • 350MHz/950MHz • DirectX 12 and OpenGL 4.4 support Intel® HD Graphics 530 integrated in Core i5, Core i7processors • 350MHz/1,00GHz • DirectX 12 and OpenGL 4.4 support				
НТ3	3600	Intel® HD Graphics 630 integrated in Core i3 processor • 350MHz/950MHz • DirectX 12 and OpenGL 4.5 support Intel® HD Graphics 630 integrated in Core i5, Core i7processors • 350MHz/1,00GHz • DirectX 12 and OpenGL 4.5 sup			OpenGL 4.5 support and OpenGL 4.5 support	
SYSTEM MEMORY - RAM		4GB (1 x SODIMM DDR4 module) or 8GB or 16GB or 32GB (2 x SODIMM DDR4 modules)				
TPM		TPM module (optional)				
MASS STORAGE  1 bootable CFast SATA III slot onboard w  1 x onboard connector for direct insertion o  1 x onboard connector for 2.5" SSD/HDD SATA III		n of mSATA SSD SATA III	kit			
LAN		4 x LAN 10/100/1000Mbps (RJ45 - 3 x Intel® I210 + 1 x Intel® I219LM)				
USB			3 x USB 3.0, rear (Type-A) 2 x USB 2.0, rear (Type-A) 2 x USB 2.0, rear (Type-A) B 2.0, front, protected (Type-A)			
SERIAL		1 x RS232 (DB9M)				
VIDEO OUTPUT		1 x DVI-D				
		1 or 2 x RJ45 connectors Remote Video Link (DVI-D and USB 2.0 signals remotation up to 100 m, optional)*				
ADD-ON INTERFACE	ES	1 x RS232/422/485 (DB15M)+ 1 x USB 2.0 (Type-A)				
		1 x RS232/422/485 (DB15M) isolated + 1 x USB 2.0 (Type-A)				
Positio		2 x RS232 (DB9M)				
(ma	ax 1)	2 x USB 2.0 (Type-A)  1 x NETsora V fieldbus boards for EthorCAT EthorNot ID DROEINET DROEINES CANlopon protocols				
		1 x NETcore X fieldbus boards for EtherCAT, EtherNet IP, PROFINET, PROFIBUS, CANopen protocols  1 x RJ45 connector Remote Video Link (RVL OUT)			Dell protocols	
		2 x RJ45 connectors Remote Video Link (RVL OUT)				
Positio		1 x LAN 10/100/1000Mbps (RJ45 - Intel® I210)				
(ma	ax 1)	1 x NETcore X fieldbus boards for EtherCAT, EtherNet IP, PROFINET, PROFIBUS, CANopen protocols				
	1 x Wireless/Bluetooth/Modem adapter					
EXPANSION SLOTS	S1	1 x PCI or 1 x PCIe x4 (5 Gb/s)				
POWER SUPPLY INP	TU	24	, ,	` '	otional) with external batter	ry pack
O.S. CERTIFIED		Kit for ATX mode power supply (optional)  Microsoft Windows 7 Pro/Ultimate 32/64bit (HT3400)  Microsoft Windows Embedded Standard 7E/7P 32/64bit (HT3400, WES7E not for TFM)  Microsoft Windows 8.1 Industry Pro 32/64bit (HT3400)  Microsoft Windows 10 IoT Enterprise 2016 64bit (HT3400 / HT3600)		or TFM)		
OPERATING TEMPERATURE		0°C÷50°C 0°C÷45°C with 24x7 HDD or Core i7 processors				
			0°C÷45			
APPROVALS				CE, cULus LISTED (610	)10)	



Intel<sup>®</sup> Ivy Bridge<sup>™</sup> based highly expandable

panel IPCs





The Panel IPC family HT5000 is based on the third generation Core i3, i5, i7 (35/45W) and Celeron (35W) of the Intel<sup>®</sup> Ivy Bridge<sup>™</sup> platform.

The "all in one" motherboard

The "all in one" motherboard provides three Ethernet 10/100/1000Mbps ports, that support "Jumbo Frame" and

"Wake on Lan" functionalities, two USB 3.0 ports, two USB 2.0 ports, a serial RS232 interface, a DVI-I (DVI-D + VGA) video output and a SATA II CFast slot with rear external access, an mSATA connector for SATA II SSD, two SATA III connector for the installation of 2.5" HDDs/ SSDs, the possibility to set the mass storages in RAID 0,1 configuration, up to 16 GB RAM with two DDR3 SODIMM modules and an internal connector for additional serial, USB or Ethernet interfaces.

The HT5000 family is available with 16 million colours LED Backlight TFT LCDs from 15" to 24", in 4:3, 5:4 and Wide aspect ratio, with Aluminium or Aluminium True flat front panels, 5 wires resistive touchscreen and an additional USB 2.0 port on front. As an alternative, the systems with 15", 17" and 19" LCD can have a Stainless Steel True Flat front panel.

All version with Wide LCDs are also available with aluminium and glass TrueFlat Multitouch front panels, with projected three PCI slots or one PCIe x4 slots.

capacitive touchscreen. HT5000 systems have an isolated 24 VDC power supply input and optionally an integrated UPS with external battery pack, or as an alternative a 110/230 VAC power supply.

USB 2.0 port on front. As an alternative, the systems with 15", 17" and 19" LCD can have a Stainless Steel True Flat front panel.

All version with Wide LCDs are also available with aluminium.



UBIQUITY



### • Highlights

- → UBIQUITY remote assistance software providing remote access to the system
- → RAID 0,1 (optional)
- → "All in one" motherboard
- → 35W (Celeron) or 35/45W (Core i3, i5, i7) processors Intel® Ivy Bridge™ platform
- → Panel IPC with 0°C÷50°C operating temperature
- $\rightarrow$  15" LCD in 4:3 aspect ratio, 17" and 19" LCDs in 5:4 aspect ratio, 15.6", 18.5", 21.5" and 24" LCDs in Wide aspect ratio
- → 110/230 VAC or isolated 24 VDC power supply input
- → Integrated UPS with external battery pack (optional, only for S0 and S1 with 24 VDC power supply)
- → S1 version with one PCI or PCIe x4 expansion slot
- → S3 version with three PCI or PCIe x4 expansion slots
- → CE, cULus LISTED (508) certifications

## Gallery







	HT5000	HT5000-TF	HT5000-TFX	HT5000-TFM	
LED backlight TFT LCD	15.0" - 1024x768 15.6" W - 1366x768 15.6" W - 1920x1080 17" - 1280x1024 18.5" W - 1366x768	19" - 1280x1024 18.5" W - 1920x1080 21.5" W - 1920x1080 24" W -1920x1080	15.0" - 1024x768 17" - 1280x1024 19" - 1280x1024	15.6" W - 1366x768 15.6" W - 1920x1080 18.5" W - 1366x768 18.5" W - 1920x1080 21.5" W - 1920x1080 24" W -1920x1080	
TOUCHSCREEN	Resistive 5 wires  GFG (optional)	Resistive 5 wires	Resistive 5 wires	P-CAP Multitouch	
FRONT PANEL	Aluminium	True Flat Aluminium	Stainless Steel True Flat	True Flat Aluminium	
PROTECTION GRADE		IP66 -	rontal		
PROCESSOR (on socket)	Intel Intel® Core™	l® Celeron™ 1020E, 2.20GHz, 2 cor ® Core™ i3-3120ME, 2.40GHz, 2 co I i5-3610ME, 2.70GHz (3.3GHz Turb I i7-3610QE, 2.30GHz (3.3GHz Turb	ores / 4 threads, 3MB Smart cache, 20), 2 cores / 4 threads, 3MB Smar	35W t cache, 35W	
CHIPSET		Intel® HM76 E	xpress Chipset		
VIDEO CONTROLLER		Intel® HD Graphics, 650MHz integ ntel® HD Graphics 4000, 650MHz i			
SYSTEM MEMORY - RAM		2GB or 4GB or 8GB or 16GB (	2 x SODIMM DDR3 modules)		
RAID	RAID 0, 1 (optional) with Intel® QM77 Express Chipset				
MASS STORAGE	1 bootable CFast SATA II slot onboard with external access 2 x onboard connectors for 2.5" SSD/HDD SATA III with internal installation kit or extractable drawers 1 x onboard connector for direct insertion of mSATA SSD SATA II				
LAN		3 x LAN 10/100/1000Mbps (2 x I	ntel <sup>®</sup> 82574L, 1 x Intel <sup>®</sup> 82579LM)		
USB	2 x USB 3.0 rear (Type-A) 2 x USB 2.0 rear (Type-A) 1 x USB 2.0 front (Type-A)		2 x USB 3.0 rear (Type-A) 2 x USB 2.0 rear (Type-A)		
SERIAL	1 x RS232 (DB9M)				
PS/2		1 x PS/2 for key	board or mouse		
VIDEO OUTPUT	1 x VGA or 1 x DVI-I (DVI-D + VGA)				
ADD-ON INTERFACES		1 x RS232/422/485 (DB15			
(max 1)	1 x RS232/422/485 (DB15M) isolated + 1 x USB 2.0 (Type-A)				
	2 x RS232 (DB9M)				
	2 x USB 2.0 (Type-A) 1 x Ethernet 10/100/1000Mpbs, Intel® 82574L				
			tch 4 x 10/100/1000Mbps		
EXPANSION SLOTS S0			eldbuses, I/O and NVRAM boards		
S1			eldbuses, I/O and NVRAM boards		
S3	2 x MiniPCI dedicated to ASEM fieldbuses, I/O and NVRAM boards 3 x PCI or 2 x PCI + 1 x PCIe x4 (5 Gb/s)				
POWER SUPPLY INPUT	24VDC (18÷32VDC) isolated with or without UPS (optional only for S0 or S1 versions) with external battery pack or 110V / 230VAC			battery pack or 110V / 230VAC	
O.S. CERTIFIED	Microsoft Windows 7 Pro/Ultimate 32/64 bit, Windows XP Pro 32 bit, Microsoft Windows Embedded Standard 7E/7P 32/64 bit, Windows Embedded Standard 2009 (XPe SP3) 32 bit, Microsoft Windows 8.1 Industry Pro 32/64 bit, Microsoft Windows 10 64 bit, Microsoft Windows 10 IoT Enterprise 2016 64 bit				
OPERATING			50°C		
TEMPERATURE		0°C÷45°C with 24x7 HDD			
APPROVALS		CE, cULus L	ISTED (508)		





# **Book Mounting IPCs**

ASEM recently completed its Box IPCs portfolio with a complete range of book mounting systems, combining performances, design, ergonomics and configurability.

Based on ARM Cortex A9 or Intel<sup>®</sup> Apollo Lake<sup>™</sup>, Bay Trail<sup>™</sup>, Skylake<sup>™</sup> and Kaby Lake<sup>™</sup> platforms, they are supplied with a sturdy aluminium or plastic chassis, highly refined in every aesthetic and ergonomic detail.



### **BM40**

## ARM Cortex A9 multicore based Book Mounting IPCs





The Book Mounting BM40 is based on the ARM Cortex A9 1GHz dual core processor (i.MX6 DualLite).

The plastic case and the aluminium hooking system ensure a reliable fixing on a standard 35mm DIN rail.

The motherboard provides, on the front, one 10/100/1000 MicroSD memory card, 4GB Mbps and one 100 Mbps Ethernet ports, two USB 2.0 ports, one RS232/485 serial port, a DVI-D video output and the signaling LEDs. The motherboard also provides an

internal slot for a removable pseudo-SLC eMMC memory and 1 GB DDR3 RAM. BM40 has an isolated 24 VDC power supply input.



### **O** Highlights

- → Ubiquity remote assistance software providing remote access to the system
- → ARM Cortex A9 i.MX6 DualLite processor
- → Fanless ARM based book mounting IPC with 0°C÷50°C operating temperature
- → Isolated 24 VDC power supply input
- → CE, cULus LISTED (61010) certifications

## Gallery





		ВМ40	
O.S. CERTIFIED		Microsoft Windows Embedded Compact 7 Pro with Datalight Reliance Nitro file system	
		Embedded Linux	
PROCESSO	OR .	ARM Cortex A9 1 GHz i.MX6 DualLite	
SYSTEM M	IEMORY - RAM	1 GB with DDR3 soldered	
MASS STORAGE		4 GB eMMC Pseudo-SLC (Solid State Disk) 8bit, file system organization 1 x microSD slot internal access (FAT file system)	
LAN		1 x 100 Mbps (RJ45); 1 x 10/100/1000 Mbps (RJ45 - Intel 82574L)	
USB		2 x USB 2.0 (Type-A)	
SERIAL		1 x RS232/485 isolated (DB15M)	
BATTERY		1 x CR2032 Removable (internal)	
VIDEO OU	JTPUT	1 x DVI-D	
POWER S	UPPLY INPUT	24VDC (18÷36VDC) isolated	
CASE	Installation	For book mounting on DIN rail guide	
	Material	Aluminium frame and hook, plastic shell	
OPERATIN TEMPERA		0°C÷50°C	
APPROVALS		CE, cULus LISTED (61010) pending	



### BM100 [new]

## Intel<sup>®</sup> Apollo Lake<sup>™</sup> based fanless book mounting IPCs





The Book Mounting BM100 is based on the Intel® Atom™ x5-3930 1.3GHz (1.80GHz Burst) or x7-3950 1.6GHz (2.00GHz Burst) processors of the Intel® Apollo Lake™ System On Chip (SoC) platform.

The motherboard provides two 10/100/1000Mbps ports, BM100 has an isolated 24 two USB 3.0 ports and a Display Port V1.2 video output allows several wall mounting with external access, a SATA or DIN rail installation modes. III interface with M.2 key B connector for M.2 size 2242 SSD and 4GB or 8GB soldered

LP-DDR4 RAM. VDC power supply input and





### **O** Highlights

- → UBIQUITY remote assistance software providing remote access to the system
- → Compact design (100x100x41mm)
- → "All in one" motherboard
- → Intel® Apollo Lake™ SoC platform
- → Fanless book mounting IPC with 0°C÷50°C operating temperature
- → 24 VDC isolated power supply input
- → CE, cULus LISTED (61010) certifications

## Gallery







	BM100		
REMOTE ASSISTANCE SW	ASEM UBIQUITY BASIC		
PROCESSOR (soldered)	Intel® Atom™ x5-E3930 1.3GHz (1.8GHz Burst), 2 cores / 2 threads, 2MB L2 cache, 14nm		
	Intel® Atom™ x7-E3950 1.6GHz (2.0GHz Burst), 4 cores / 4 threads, 2MB L2 cache, 14nm		
VIDEO CONTROLLER	Intel® HD Graphics 500 integrated in x5-E3930, 400/550MHz		
	Intel® HD Graphics 505 integrated in x7-E3950, 500/650MHz		
SYSTEM MEMORY - RAM	2GB or 4GB or 8GB (1 x LP-DDR4 soldered)		
MASS STORAGE	1 x onboard connector for direct insertion of M.2 size 2242 key B SSD SATA III		
LAN	2 x LAN 10/100/1000Mbps (2 x Intel® I210)		
USB	2 x USB 3.0 (Type-A)		
VIDEO OUTPUT	1 x Display Port V1.2		
POWER SUPPLY INPUT	24VDC (18 ÷ 32VDC) isolated		
<b>CASE</b> Installation	For book, wall or DIN rail mounting		
Material	Aluminium Alloy		
O.S. CERTIFIED	Microsoft Windows 10 IoT Enterprise 2016 64 bit		
OPERATING TEMPERATURE	0°C÷50°C		
APPROVALS	CE, cULus LISTED (61010) pending		



### **BM2150**

# Entry level Intel<sup>®</sup> Bay Trail<sup>™</sup> based fanless book mounting IPCs







The Book Mounting fanless IPC BM2150 is an entry-level solution that offers an excellent performance/price ratio. It is based on the Celeron J1900 2GHz quad core 64 bit processor of the Intel® Bay Trail™ System On Chip (SoC) platform.

The "all in one" motherboard

provides, on top, two Ethernet 10/100/1000Mbps ports, that support "Jumbo Frame" and "Wake on Lan" functionalities, one USB 3.0 port, one USB 2.0 port, a DVI-D video output and on front a SATA II CFast slot. The motherboard has also an mSATA connector for SATA II SSD, up to 8 GB RAM with

one DDR3 SODIMM module and an internal connector for additional serial and USB interfaces.

BM2150 system has an isolated 24 VDC power supply input and optionally an integrated UPS with external battery pack.





### **O** Highlights

- → UBIQUITY remote assistance software providing remote access to the system
- → Support to 32 or 64 bit operating systems
- → "All in one" motherboard
- → High performance Intel® Bay Trail™ SoC platform
- → Fanless book mounting IPC with 0°C÷50°C operating temperature
- → Optional DIN rail mounting
- → Isolated 24 VDC power supply input
- → Integrated UPS with external battery pack (optional)
- → Onboard connector for NETcore X fieldbus boards
- → CE, cULus LISTED (61010) certifications


## Gallery

## Add-On boards



### **Position A**

- → 1 x RS232/422/485 + 1 x USB 2.0
- → 1 x RS232/422/485 isol. + 1 x USB 2.0
- → 2 x RS232
- → 1 x USB 2.0
- → 1 x NETcore X fieldbus board
- → Wireless/Bluetooth/Modem



	BM2150	
PROCESSOR	Intel® Celeron J1900 2.00Ghz (2.42GHz Burst) a 64 bit, 4 cores / 4 threads, 2MB L2 cache, soldered	
VIDEO CONTROLLER	Intel® HD Graphics integrated in microprocessor, 688MHz Clock 854MHz Turbo, LVDS 8bit/colour digital interface	
SYSTEM MEMORY - RAM	1GB or 2GB or 4GB or 8GB (1 x SODIMM DDR3 module)	
MASS STORAGE	1 bootable CFast SATA II slot onboard with front external access 1 x onboard connector for direct insertion of mSATA SSD SATA II	
LAN	2 x LAN 10/100/1000Mbps top (RJ45 - 2 x Intel® I210)	
USB	1 x USB 3.0 top (Type-A) 1 x USB 2.0 top (Type-A)	
BATTERY	1 x CR2032 internal access	
VIDEO OUTPUT	1 x DVI-D, top	
ADD-ON INTERFACES	1 x RS232/422/485 (DB15M) + 1 x USB 2.0 (Type-A)	
(max 1)	1 x RS232/422/485 (DB15M) isolated + 1 x USB 2.0 (Type-A)	
	2 x RS232 (DB9M)	
	1 x USB 2.0 (Type-A)	
	1 x NETcore X fieldbus boards for EtherCAT, EtherNet IP, PROFINET, PROFIBUS, CANopen protocols	
	1 x Wireless/Bluetooth/Modem adapter	
POWER SUPPLY INPUT	24VDC (18÷32VDC) isolated with UPS (optional) with external battery pack	
	Kit for ATX mode power supply (optional)	
CASE Installation	For wall or DIN rail book mounting (optional)	
Material	Aluminium alloy 6082/5754/5056, Plastic front door	
O.S. CERTIFIED	Microsoft Windows 7 Pro/Ultimate 32/64bit Microsoft Windows Embedded Standard 7E/7P 32/64 bit Microsoft Windows 8.1 Industry Pro 32/64bit Microsoft Windows 10 64bit Microsoft Windows 10 IoT Enterprise 2016 64bit	
OPERATING TEMPERATURE	0°C÷50°C	
APPROVALS	CE, cULus LISTED (61010)	



### **BM2200**

# Intel® Bay Trail™ based fanless book mounting IPCs







The Book Mounting fanless IPCs of the BM2200 family are based on the Celeron J1900 2.0GHz quad core 64 bit processor of the Intel® Bay Trail™ System On Chip (SoC) platform.

BM2200 systems are supplied with a sturdy aluminum chassis, highly refined in every aesthetic and ergonomic detail.

The "all in one" motherboard provides, on top, two

Ethernet 10/100/1000Mbps ports that support "Jumbo Frame" and "Wake on Lan" functionalities, two USB 2.0 ports, a DVI-I (DVI-D + VGA) video output or, as an alternative, a Remote Video Link connector (RJ45) for the remotation of the video and USB signals up to 100 m; on front, a USB 3.0 port, a slot for a SATA II CFast, a slot for the extractable system battery and the signalling LEDs. The

motherboard provides also an mSATA connector for a SATA II SSD, a SATA II connector for a 2.5" SSD/HDD, the possibility to install up to 8 GB RAM with one DDR3 SODIMM module and an internal connector for the installation of additional serial and LAN interfaces. BM2200 systems have an isolated 24 VDC power supply input and optionally an integrated UPS with external battery pack.





### **O** Highlights

- → UBIQUITY remote assistance software providing remote access to the system
- → Highly refined aluminium chassis
- → Support to 32 or 64 bit operating systems
- → "All in one" motherboard
- → High performance Intel® Bay Trail™ SoC platform
- → Fanless book mounting IPC with 0°C÷50°C operating temperature
- → Isolated 24 VDC power supply input
- → Integrated UPS with external battery pack (optional)
- → RVL version (Remote Video Link) with remotation of DVI and USB 2.0 signals up to 100m
- → CE, cULus LISTED (61010) certifications

## Gallery







	BM2200	BM2200 RVL		
PROCESSOR	Intel® Celeron J1900 2.00Ghz (2.42GHz Burst) a 64 bit, 4 cores / 4 threads, 2MB L2 cache, soldered			
VIDEO CONTROLLER	Intel® HD Graphics integrated in microprocessor, 688	MHz Clock 854MHz Turbo, LVDS 8bit/colour digital interface		
SYSTEM MEMORY - RAN	1GB or 2GB or 4GB or 8G	GB (1 x SODIMM DDR3 module)		
TPM	TPM mo	dule (optional)		
MASS STORAGE	1 x onboard connector for di	1 bootable CFast SATA II slot onboard with front external access $1 \times 0$ onboard connector for direct insertion of mSATA SSD SATA II or $1 \times 0$ noboard connector for 2,5" SSD/HDD SATA II with internal installation kit		
LAN	2 x LAN 10/100/10	000Mbps (2 x Intel® I210)		
USB	1 x USB 3	3.0 front (Type-A)		
	2 x USB 3	JSB 2.0 top (Type-A)		
BATTERY	1 x CR2032 Ren	novable from the front		
VIDEO OUTPUT	1 x DVI-I top (DVI-D + VGA with adapter)	RJ45 connector for the DVI-D and USB 2.0 signals remotation up to 100mt		
ADD-ON INTERFACES	1 x RS232/422/485 (DB15M) + 2 x RS232 (DB9M)			
(max 1)	1 x RS232/422/485 (DB15M) isolated + 2 x RS232 (DB9M)			
	1 x RS232/422/485 (DB15M) + 1	1 x RS232/422/485 (DB15M) + 1 x LAN 10/100/1000Mbps (Intel® I210)		
	1 x RS232/422/485 (DB15M) isolated + 1 x LAN 10/100/1000Mbps (Intel® I210)			
POWER SUPPLY INPUT	24VDC (18÷32VDC) isolated with or wit	hout UPS (optional) with external battery pack		
CASE Installatio	n For wall	book mounting		
Materia	Aluminium al	loy 6082/5754/5056		
O.S. CERTIFIED  Microsoft Windows 7 Pro/Ultimate 32/64 bit, Microsoft Windows Embedded Stand.  Microsoft Windows 8.1 Industry Pro 32/64 bit, Microsoft Windows 10 20:  Microsoft Windows 10 IoT Enterprise 2016 64 bit		2/64 bit, Microsoft Windows 10 2016 64 bit ,		
OPERATING	0'	0°C÷50°C		
TEMPERATURE	0°C÷45°C	0°C÷45°C with HDD 24x7		
APPROVALS	CE, cULus LISTED (61010)			



## BM3300 / BM3500 [new]

# Intel<sup>®</sup> Skylake<sup>™</sup> U and Kaby Lake<sup>™</sup> U based fanless book mounting IPCs







The fanless Book Mounting IPC family BM3300 is based on the 6th generation Core i3, i5, i7 and Celeron dual core 15W processors of the Intel® Skylake™ U and the BM3500 family is based on the 7th generation Core i3, i5, i7 and Celeron dual core 15W processors of the Intel® Kaby Lake™ U platform.

The systems are supplied with a sturdy aluminum chassis, highly refined in every aesthetic and ergonomic detail.

The "all in one" motherboard provides, on top, three Ethernet 10/100/1000Mbps ports that support "Jumbo Frame" and "Wake on Lan" functionalities, two USB 3.0 ports and one DVI-D video output; on front, a USB 3.0 port, a SATA III CFast slot, a slot for the extractable system battery and the signalling LEDs. The motherboard has also an mSATA connector for a SATA III SSD, one SATA III connector for a 2.5" SSD/HDD, up to 16 GB

RAM with one DDR4 SODIMM module and an internal connector for additional interfaces, including serial, USB and remotation of the video and USB signals up to 100m (Remote Video Link).

The systems have an isolated 24 VDC power supply input and optionally an integrated UPS with external battery pack.





### • Highlights

- → UBIQUITY remote assistance software providing remote access to the system
- → Highly refined aluminium chassis
- → "All in one" motherboard
- → Low consumption Intel® Skylake™ U (BM3300) and Kaby Lake™ U (BM3500) platforms
- → Fanless book mounting IPC with 0°C÷50°C operating temperature
- → Isolated 24 VDC power supply input
- → Onboard connector for NETcore X fieldbus boards
- → Integrated UPS with external battery pack (optional)
- → RVL version (Remote Video Link) with remotation of DVI and USB 2.0 signals up to 100 m
- → CE, cULus LISTED (61010) certifications

## Gallery

## Add-On boards



### **Position A**

- → 1 x RS232/422/485 + 1 x USB 2.0
- → 1 x RS232/422/485 isol. + 1 x USB 2.0
- → 2 x RS232
- → 2 x USB 2.0
- → 1 x NETcore X fieldbus board



		BM3300/BM3500	BM3300/BM3500 RVL		
PROCESSORS (soldered) BM3300		Intel® Celeron 3955U 2.00GHz 64bit, 2 cores / 2 threads, 2MB Smart cache Intel® Core i3-6100U 2.30GHz 64bit, 2 cores / 4 threads, 3MB Smart cache Intel® Core i5-6300U 2.40GHz (3.00GHz Turbo) 64bit, 2 cores / 4 threads, 3MB Smart cache Intel® Core i7-6600U 2.60GHz (3.40GHz Turbo) 64bit, 2 cores / 4 threads, 4MB Smart cache			
	BM3500	Intel® Celeron 3965U 2.20GHz 64bit, 7 Intel® Core i3-7100U 2.40GHz 64bit, 7 Intel® Core i5-7300U 2.60GHz (3.50GHz Turbo Intel® Core i7-7600U 2.80GHz (3.90GHz Turbo	2 cores / 4 threads, 3MB Smart cache b) 64bit, 2 cores / 4 threads, 3MB Smart cache		
CHIPSET	BM3300	Intel® Skylake U PCH (Platform Controller Hul	b) for BM3300 • Included into processor chip		
	ВМ3500	Intel® Kaby Lake U PCH (Platform Controller H	ub) for BM3500 • Included into processor chip		
VIDEO CONT	ROLLER BM3300	Intel® HD Graphics 510 integrated in Celeron processor • Intel® HD Graphics 520 integrated in Core i3, Core i5 process Intel® HD Graphics 520 integrated in Core i7 processor •	ssors • 300MHz/1GHz • DirectX 12 and OpenGL 4.4 support		
Intel® HD Graphics 620 integrated in Core i3 processors • 300MHz/1GHz • DirectX 12 and C  Intel® HD Graphics 620 integrated in Core i5 processors • 300MHz/1.1GHz • DirectX 12 and C  Intel® HD Graphics 620 integrated in Core i7 processor • 300MHz/1.15GHz • DirectX 12 and C  Intel® HD Graphics 620 integrated in Core i7 processor • 300MHz/1.15GHz • DirectX 12 and C  Intel® HD Graphics 620 integrated in Core i8 processor • 300MHz/1.15GHz • DirectX 12 and C  Intel® HD Graphics 620 integrated in Core i8 processors • 300MHz/1.15GHz • DirectX 12 and C  Intel® HD Graphics 620 integrated in Core i8 processors • 300MHz/1.15GHz • DirectX 12 and C  Intel® HD Graphics 620 integrated in Core i8 processors • 300MHz/1.15GHz • DirectX 12 and C  Intel® HD Graphics 620 integrated in Core i8 processors • 300MHz/1.15GHz • DirectX 12 and C  Intel® HD Graphics 620 integrated in Core i8 processors • 300MHz/1.15GHz • DirectX 12 and C  Intel® HD Graphics 620 integrated in Core i8 processors • 300MHz/1.15GHz • DirectX 12 and C  Intel® HD Graphics 620 integrated in Core i8 processors • 300MHz/1.15GHz • DirectX 12 and C  Intel® HD Graphics 620 integrated in Core i8 processors • 300MHz/1.15GHz • DirectX 12 and C  Intel® HD Graphics 620 integrated in Core i8 processors • 300MHz/1.15GHz • DirectX 12 and C  Intel® HD Graphics 620 integrated in Core i8 processors • 300MHz/1.15GHz • DirectX 12 and C  Intel® HD Graphics 620 integrated in Core i8 processors • 300MHz/1.15GHz • DirectX 12 and C  Intel® HD Graphics 620 integrated in Core i8 processors • 300MHz/1.15GHz • DirectX 12 and C  Intel® HD Graphics 620 integrated in Core i8 processors • 300MHz/1.15GHz • DirectX 12 and C  Intel® HD Graphics 620 integrated in Core i8 processors • 300MHz/1.15GHz • DirectX 12 and C  Intel® HD Graphics 620 integrated in Core i8 processors • 300MHz/1.15GHz • DirectX 12 and C  Intel® HD Graphics 620 integrated in Core i8 processors • 300MHz/1.15GHz • DirectX 12 and C  Intel® HD Graphics 620 integrated in Core i8 processors • 300MHz/1.15GHz • DirectX 12 and C  Intel®			<ul> <li>300MHz/1.1GHz • DirectX 12 and OpenGL 4.5 support</li> </ul>		
SYSTEM MEN	IORY - RAM	4GB or 8GB or 16GB (1 x	SODIMM DDR4 module)		
ТРМ		TPM modul	TPM module (optional)		
MASS STORAGE		1 bootable CFast SATA III slot onboard with external access (front) 1 x onboard connector for direct insertion of mSATA SSD SATA III 1 x onboard connector for 2,5" SSD/HDD SATA III with internal installation kit			
LAN	3 x LAN 10/100/1000Mbps (RJ45 - 2 x Intel® I210, 1 x Intel® I219LN		- 2 x Intel® I210, 1 x Intel® I219LM)		
USB		1 x USB 3.0, front (Type-A) 2 x USB 3.0, top (Type-A)			
BATTERY		1 x CR2032 Removable front access			
VIDEO OUTPUT		1 x DVI-D	$1\mathrm{x}$ RJ45 connector for the DVI-D and USB 2.0 signals remotation up to 100 m		
ADD-ON IN	TERFACES	1 x RS232/422/485 (DB15M) + 1 x USB 2.0 (Type-A)			
	Position A	1 x RS232/422/485 (DB15M) isolated + 1 x USB 2.0 (Type-A)			
	(max 1)	2 x RS232 (DB9M)			
		2 x USB 2.0 (Type-A)			
		1 x NETcore X fieldbus boards for EtherCAT, EtherNet IP, PROFINET, PROFIBUS, CANopen protocols			
POWER SUP	PLY INPUT	24VDC (18÷32VDC) isolated with UPS	(optional) with external battery pack		
CASE	Installation	Wall book	mounting		
	Material	Aluminium alloy	6082/5754/5056		
O.S. CERTIFI	ED	Microsoft Windows 7 Pro/Ultimate 32/64bit (BM3300) Microsoft Windows Embedded Standard 7E/7P 32/64 bit (BM3300, WES7E not for TFM) Microsoft Windows 8.1 Industry Pro 32/64bit, (BM3300) Microsoft Windows 10 IoT Enterprise 2016 64bit (BM3300 / BM3500)			
OPERATING		0°C÷	50°C		
TEMPERATU	RE	0°C÷45°C wit	th HDD 24x7		
APPROVALS		CE, cULus LIS	STED (61010)		



## BM3400 / BM3600 [new]

Intel<sup>®</sup> Skylake<sup>™</sup> H and Kaby Lake<sup>™</sup> M based fanless

book mounting IPCs







The fanless Book Mounting IPC family BM3400 is based on the 6th generation Core i3, i5, i7 and Celeron of the Intel® Skylake™ H and the BM3600 family is based on the 7th generation Core i3, i5, i7 of the Intel<sup>®</sup> Kaby Lake<sup>™</sup> M platform. The systems are supplied with a sturdy aluminum chassis, highly refined in every aesthetic and ergonomic detail. The "all in one" motherboard provides, on top, four Ethernet 10/100/1000Mbps ports, that

support "Jumbo Frame" and "Wake on Lan" functionalities, two USB 3.0 ports, two USB 2.0 ports, a serial RS232 interface and one DVI-D video output; on front, a USB 3.0 port, a SATA III CFast slot, a slot for the extractable system battery, the signalling LEDs and optionally two slots for extractable storage units drawers. The motherboard has also an mSATA connector for a SATA III SSD, two SATA III connector for 2.5" SSD/HDDs, the possibility

in RAID 0, 1 configuration, up to 32 GB RAM with two DDR4 SODIMM modules and an internal connector for additional interfaces, including serial, USB and remotation of the video and USB signals up to 100m (Remote Video Link). BM3400 and BM3600 systems have an isolated 24 VDC power not grater than 20W. supply input and optionally an integrated UPS with external battery pack. The systems are available in

to set the mass storage devices two versions, the S0 with the possibility to install additional interfaces and the S2 with two PCI or PCIe expansion slots. Optionally a forced ventilation kit is available to ensure 0°C÷50°C operating temperature with Core i7 processor or expansions cards with total power consumption





### • Highlights

- → UBIQUITY remote assistance software providing remote access to the system
- → Highly refined aluminium chassis
- → Extractable drawers for 2.5" storage devices
- → RAID 0.1
- → Up to 2 Remote Video Link remotation of DVI and USB 2.0 signals up to 100m
- → "All in one" motherboard
- → High performance Intel® Skylake™ H and Kaby Lake™ M platforms
- → Fanless book mounting IPC with 0°C÷50°C operating temperature
- → Isolated 24 VDC power supply input
- → Onboard connector for NETcore X fieldbus boards
- → Integrated UPS with external battery pack (optional)
- → S2 version with two PCI or PCIe 4x expansion slots
- → CE, cULus LISTED (61010) certifications

## Gallery


## Add-On boards

### **Position A**

- → 1 x RS232/422/485 + 1 x USB 2.0
- → 1 x RS232/422/485 isol. + 1 x USB 2.0
- → 2 x RS232
- → 2 x USB 2.0
- → 1 x NETcore X fieldbus board

### **Position B**

- → 1 x RJ45 Remote Video Link (RVL OUT)
- → 2 x RJ45 Remote Video Link (RVL OUT)



	BM3400/BM3600	
PROCESSORS	Intel® Celeron G3900E 2.40GHz 64bit, 2 cores / 2 threads, 2MB Smart cache Intel® Core i3-6100E 2.70GHz 64bit, 2 cores / 4 threads, 3MB Smart cache	
BM340	Intel® Core i5-6440EQ 2.70GHz (3.40GHz Turbo) 64bit, 4 cores / 4 threads, 6MB Smart cache Intel® Core i7-6820EQ 2.80GHz (3.50GHz Turbo) 64bit, 4 cores / 8 threads, 8MB Smart cache	
BM360	Intel® Core i3-7100E 2.90GHz 64bit, 2 cores / 4 threads, 3MB Smart cache Intel® Core i5-7440EQ 2.90GHz (3.60GHz Turbo) 64bit, 4 cores / 4 threads, 6MB Smart cache Intel® Core i7-7820EQ 3.00GHz (3.70GHz Turbo) 64bit, 4 cores / 8 threads, 8MB Smart cache	
CHIPSET BM340	Intel® HM170 PCH (Platform Controller Hub)	
BM360	Intel® HM175 PCH (Platform Controller Hub)	
S2 versions with 2x PCIe x	Intel® CM236 PHC (Platform Controller Hub)	
VIDEO CONTROLLER BM340	Intel® HD Graphics 510 integrated in Celeron processor • 350MHz/950MHz • DirectX 12 and OpenGL 4.4 support Intel® HD Graphics 530 integrated in Core i3 processor • 350MHz/950MHz • DirectX 12 and OpenGL 4.4 support Intel® HD Graphics 530 integrated in Core i5, Core i7 processors • 350MHz/1,00GHz • DirectX 12 and OpenGL 4.4 support	
BM360	Intel® HD Graphics 630 integrated in Core i3 processor • 350MHz/950MHz • DirectX 12 and OpenGL 4.5 support Intel® HD Graphics 630 integrated in Core i5, Core i7processors • 350MHz/1,00GHz • DirectX 12 and OpenGL 4.5 support	
SYSTEM MEMORY - RAM	4GB (1 x SODIMM DDR4 module) or 8GB or 16GB or 32GB (2 x SODIMM DDR4 modules)	
TPM	TPM module (optional)	
MASS STORAGE S0 / S	1 bootable CFast SATA III slot onboard with external access 1 x onboard connector for direct insertion of mSATA SSD SATA III	
Si	without RVL: onboard connectors for 1 x SSD/HDD 2.5" SATA III with internal installation kit or max 2 x SSD/HDD 2.5" SATA III with front extractable drawers with RVL: onboard connector for 1 x SSD/HDD 2.5" SATA III with internal installation kit or with front extractable drawer	
S	onboard connectors for max 2 x SSD/HDD 2.5" SATA III with internal installation kit or with front extractable drawers	
LAN	4 x LAN 10/100/1000Mbps top (RJ45 - 3 x Intel® I210 + 1 x Intel® I219LM)	
USB	1 x USB 3.0 front (Type-A) 2 x USB 2.0 top (Type-A) + 2 x USB 3.0 top (Type-A)	
SERIAL	1 x RS232 (DB9M)	
BATTERY	1 x CR2032 Removable front access	
VIDEO OUTPUT	1 x DVI-D, top 1 or 2 x RJ45 connectors Remote Video Link (DVI-D and USB 2.0 signals remotation up to 100 m, optional)	
ADD-ON INTERFACES	1 x RS232/422/485 (DB15M) + 1 x USB 2.0 (Type-A)	
	1 x RS232/422/485 (DB15M) isolated + 1 x USB 2.0 (Type-A)	
Position /		
(max 1	2.2 (Alica )	
	1 x NETcore X fieldbus boards for EtherCAT, EtherNet IP, PROFINET, PROFIBUS, CANopen protocols	
Position I (max 1		
EXPANSION SLOTS S		
VENTILATION (optional)	Forced ventilation kit for 0°C÷50°C operating temperature with Core i7 processors	
POWER SUPPLY INPUT	or expansion card with max 20W total	
CASE Installation	24VDC (18÷32VDC) isolated with UPS (optional) with external battery pack	
Materia	· · · · · · · · · · · · · · · · · · ·	
O.S. CERTIFIED	Microsoft Windows 7 Pro/Ultimate 32/64bit (BM3400)  Microsoft Windows Embedded Standard 7E/7P 32/64 bit (BM3400, WES7E not for TFM)  Microsoft Windows 8.1 Industry Pro 32/64bit, (BM3400)  Microsoft Windows 10 IoT Enterprise 2016 64bit (BM3400 / BM3600)	
OPERATING	without forced ventilation: 0°C÷50°C, 0°C÷45°C with HDD 24x7 or Core i7	
TEMPERATURE	with forced ventilation: 0°C÷50°C, 0°C÷45°C with HDD 24x7	
APPROVALS	CE, cULus LISTED (61010)	



# **Box IPCs**

ASEM provides a full range of Box IPCs in terms of configurability, dimensions and performances. They are based on Atom, Celeron, Core™ i3, i5, i7 dual and quad core processors and they are suitable for wall or DIN rail mounting.





## Intel<sup>®</sup> Cedar Trail<sup>™</sup> based fanless box IPCs





The fanless box IPC family PB2000 is based on the Atom™ D2550 1,86GHz dual core processor of the Intel® Cedar Trail™ platform. The "all in one" motherboard the installation of 2.5" HDD/ provides two Ethernet 10/100/1000Mbps ports, that one DDR3 SODIMM module support "Jumbo Frame" and "Wake on Lan" functionalities, for additional serial and USB four USB 2.0 ports, a serial

RS232 interface, a VGA or DVI-I (DVI-D + VGA) video output and a SATA II CFast slot with external access, one SATA II connector for SSD, up to 4 GB RAM with and an internal connector interfaces.

PB2000 systems have an isolated 24 VDC power supply input and optionally an integrated UPS with external battery pack.

The systems are available in two versions, the S0 with the possibility to install additional interfaces and the S1 with a PCI or PCIe x1 slot.





### **O** Highlights

- → UBIQUITY remote assistance software providing remote access to the system
- → "All in one" motherboard
- → Intel<sup>®</sup> Cedar Trail<sup>™</sup> platform
- → Fanless box IPC with 0°C÷50°C operating temperature
- → Isolated 24 VDC power supply input
- → Integrated UPS with external battery pack (optional)
- → S1 version with one PCI or PCIe x1 expansion slot
- → CE, cULus LISTED (508) certifications

## Gallery







	PB2000		
PROCESSOR	Intel® Atom™ D2550 1,86 GHz, 2 cores / 4 threads, 1MB L2 cache, soldered		
CHIPSET Intel® NM10			
VIDEO CONTROLLER	Integrated in Intel® Atom™ microprocessor, 640MHz, LVDS 8bit/colour digital interface		
SYSTEM MEMORY - RAM	1GB or 2GB or 4GB (1 x SODIMM DDR3 module)		
MASS STORAGE	1 bootable CFast SATA II slot onboard with external access 1 x onboard connector for direct insertion of mSATA SSD SATA II or 1 x onboard connector for 2,5" SSD/HDD SATA II with internal installation kit		
LAN	2 x LAN 10/100/1000Mbps (2 x Intel® 82574L)		
USB	4 x USB 2.0 (Type- A)		
SERIAL	1 x RS232 (DB9M)		
VIDEO OUTPUT	1 x VGA or 1 x DVI-I (DVI-D + VGA)		
ADD-ON INTERFACES	1 x RS232/422/485 (DB15M)+ 1 x USB 2.0 (Type-A)		
(max 1)	1 x RS232/422/485 (DB15M) isolated + 1 x USB 2.0 (Type-A)		
	2 x RS232 (DB9M)		
	2 x USB 2.0 (Type-A)		
EXPANSION SLOTS S0	2 x MiniPCI dedicated to ASEM fieldbuses, I/O and NVRAM boards		
S1	2 x MiniPCI dedicated to ASEM fieldbuses, I/O and NVRAM boards $1 \times PCI \text{ or } 1 \times PCI \text{ ex1 (2.5 Gb/s)}$		
POWER SUPPLY INPUT	24VDC (18÷32VDC) isolated with or without UPS (optional) with external battery pack		
O.S. CERTIFIED	Microsoft Windows 7 Pro/Ultimate 32 bit, Windows XP Pro 32 bit, Microsoft Windows Embedded Standard 7E/7P 32 bit, Windows Embedded Standard 2009 (XPe SP3) 32 bit, Microsoft Windows Embedded Compact 7 Pro		
OPERATING	0°C÷50°C		
TEMPERATURE	0°C÷45°C with 24x7 HDD		
APPROVALS	CE, cULus LISTED (508)		



## Intel<sup>®</sup> Bay Trail<sup>™</sup> based fanless box IPCs





The fanless box IPC family PB2150 is an entry-level that offers an excellent performance/price ratio. It is based on the Celeron J1900 2GHz quad core 64 bit processor of the Intel® Bay Trail™ System On Chip (SoC) platform.

The "all in one" motherboard provides two Ethernet 10/100/1000Mbps ports, that

support "Jumbo Frame" and "Wake on Lan" functionalities, a USB 3.0 port, a USB 2.0 port, a DVI-D video output and a SATA II CFast slot with external available in two versions, the access, an mSATA connector for SATA II SSD, up to 8 GB RAM with one DDR3 SODIMM install additional interfaces. module and an internal connector for additional serial and USB interfaces. PB2150 systems have an

isolated 24 VDC power supply input and optionally an integrated UPS with external battery pack. The systems are SL with a reduced depth and the S0 with the possibility to





### Highlights

- → UBIQUITY remote assistance software providing remote access to the system
- → Support to 32 or 64 bit operating systems
- → "All in one" motherboard
- → High performance Intel® Bay Trail™ SoC platform
- → Fanless box IPC with 0°C÷50°C operating temperature
- → Isolated 24 VDC power supply input
- → Onboard connector for NETcore X fieldbus boards
- → Integrated UPS with external battery pack (optional)
- → SL version with reduced depth
- → CE, cULus LISTED (61010) certifications


## Gallery

## Add-On boards



### **Position A**

- → 1 x RS232/422/485 + 1 x USB 2.0
- → 1 x RS232/422/485 isol. + 1 x USB 2.0
- → 2 x RS232
- → 1/2 x USB 2.0
- → 1 x LAN Gigabit + 1 x USB 2.0
- → 1 x NETcore X fieldbus board
- → Wireless/Bluetooth/Modem



	PB2150	
PROCESSOR	Intel® Celeron® Processor J1900 2.00Ghz (2.42GHz Burst) a 64 bit, 4 cores / 4 threads, 2MB L2, 22nm technology	
VIDEO CONTROLLER	Intel® HD Graphics integrated in microprocessor, 688MHz Clock 854MHz Turbo, LVDS 8bit/colour digital interface	
SYSTEM MEMORY - RAM	1GB or 2GB or 4GB or 8GB (1 x SODIM DDR3 module)	
MASS STORAGE	1 bootable CFast SATA II slot onboard with external access 1 x onboard connector for direct insertion of mSATA SSD SATA II	
LAN	2 x LAN 10/100/1000Mbps (RJ45 - 2 x Intel® I210)	
USB	1 x USB 3.0 rear (Type-A) 1 x USB 2.0 rear (Type-A)	
VIDEO OUTPUT	1 x DVI-D	
ADD-ON INTERFACES	1 x RS232/422/485 (DB15M) + 1 x USB 2.0 (Type-A)	
(only for S0, max 1)	1 x RS232/422/485 (DB15M) isolated + 1 x USB 2.0 (Type-A)	
	2 x RS232 (DB9M)	
	1 x USB 2.0 (Type-A)	
	2 x USB 2.0 (Type-A)	
	1 x LAN 10/100/1000Mbps (RJ45 - Intel®I210) + 1 x USB 2.0	
	1 x NETcore X fieldbus boards for EtherCAT, EtherNet IP, PROFINET, PROFIBUS, CANopen protocols	
	1 x Wireless/Bluetooth/Modem adapter	
POWER SUPPLY INPUT	24VDC (18÷32VDC) isolated with or without UPS (optional) with external battery pack	
	Kit for ATX mode power supply (optional for S0)	
O.S. CERTIFIED	Microsoft Windows 7 Pro/Ultimate 32/64 bit, Microsoft Windows Embedded Standard 7E/7P 32/64 bit, Microsoft Windows 8.1 Industry Pro 32/64 bit, Microsoft Windows 10 2016 64 bit, Microsoft Windows 10 IoT Enterprise 2016 64 bit	
OPERATING TEMPERATURE	0°C÷50°C	
APPROVALS	CE, cULus LISTED (61010)	



## Intel<sup>®</sup> Bay Trail<sup>™</sup> based fanless box IPCs





The fanless box IPC family PB2200 is based on the Celeron J1900 2GHz quad core 64 bit processor of the . Intel® Bay Trail™ System On Chip (SoC) platform. The "all in one" motherboard provides two Ethernet 10/100/1000Mbps ports, that support "Jumbo Frame" and "Wake on Lan" functionalities, one USB 3.0 port, two USB 2.0 interfaces.

ports, a serial RS232 interface, PB2200 systems have an a DVI-I (DVI-D + VGA) video output and a SATA II CFast slot with external access, an mSATA connector for SATA II SSD, one SATA II connector for The systems are available in the installation of 2.5" HDD/ SSD, up to 8 GB RAM with one DDR3 SODIMM module and an internal connector for additional serial and USB

isolated 24 VDC power supply input and optionally an integrated UPS with external battery pack.

three versions, the SL with a reduced depth, the SO with the possibility to install additional interfaces and the S1 with a PCI or PCIe x1 slot.





### **O** Highlights

- → UBIQUITY remote assistance software providing remote access to the system
- → Support to 32 or 64 bit operating systems
- → "All in one" motherboard
- → High performance Intel® Bay Trail™ SoC platform
- → Fanless box IPC with 0°C÷50°C operating temperature
- → Isolated 24 VDC power supply input
- → Onboard connector for NETcore X fieldbus boards
- → Integrated UPS with external battery pack (optional)
- → SL version with reduced depth
- → S1 version with one PCI or PCIe x1 expansion slot
- → CE, cULus LISTED (508) certifications

## Gallery

## Add-On boards




### **Position A**

- → 1 x RS232/422/485 + 1 x USB 2.0
- → 1 x RS232/422/485 isol. + 1 x USB 2.0
- → 2 x RS232
- → 2 x USB 2.0

### **Position B**

- → 1 x LAN Gigabit
- → 1 x NETcore X fieldbus board
- → Wireless/Bluetooth/Modem



	PB2200	
PROCESSOR	Intel® Celeron J1900 2.0Ghz (2.42Ghz Burst) 64 bit, 4 cores / 4 threads, 2MB L2 cache, soldered	
VIDEO CONTROLLER	Intel® HD Graphics integrated in microprocessor, 688MHz Clock 854MHz Turbo, LVDS 8bit/colour digital interfa	
SYSTEM MEMORY - RAM	1GB or 2GB or 4GB or 8GB (1 x SODIMM DDR3 module)	
MASS STORAGE SL/S0/S1	1 bootable CFast SATA II slot onboard with external access ${f 1}$ x onboard connector for direct insertion of mSATA SSD SATA II	
S0/S1	1 x bootable CFast SATA II slot on board with external access 1 x onboard connector for 2,5" SSD/HDD 24x7 SATA II with internal installation kit (HT2200 S0/S1)	
LAN	2 x LAN 10/100/1000Mbps (RJ45 - 2 x Intel® I210)	
USB	1 x USB 3.0 rear (Type-A) 2 x USB 2.0 rear (Type-A)	
SERIAL	1 x RS232 (DB9M)	
VIDEO OUTPUT	1 x DVI-I (DVI-D + VGA with adapter)	
ADD-ON INTERFACES	1 x RS232/422/485 (DB15M)+ 1 x USB 2.0 (Type-A)	
(only for SO/S1)	1 x RS232/422/485 (DB15M) isolated + 1 x USB 2.0 (Type-A)	
Position A — (max 1)	2 x RS232 (DB9M)	
	2 x USB 2.0 (Type-A)	
	1 x LAN 10/100/1000Mbps (RJ45 - Intel® I210)	
Position B (max 1)	1 x NETcore X fieldbus boards for EtherCAT, EtherNet IP, PROFINET, PROFIBUS, CANopen protocols	
(IIIux 1)	1 x Wireless/Bluetooth/Modem adapter	
EXPANSION SLOTS S1	1 x PCI	
POWER SUPPLY INPUT	24VDC (18÷32VDC) isolated with or without UPS (optional) with external battery pack	
	Kit for ATX mode power supply (optional)	
O.S. CERTIFIED	Microsoft Windows 7 Pro/Ultimate 32/64 bit, Microsoft Windows Embedded Standard 7E/7P 32/64 bit, Microsoft Windows 8.1 Industry Pro 32/64 bit, Microsoft Windows 10 64 bit, Microsoft Windows 10 IoT Enterprise 2016 64 bit	
OPERATING	0°C÷50°C	
TEMPERATURE	0°C÷45°C with 24x7 HDD	
APPROVALS	CE, cULus LISTED (508)	



## PB3000 / PB3010

## Intel<sup>®</sup> Ivy Bridge<sup>™</sup> based fanless box IPCs





The fanless box IPC family PB3000/PB3010 is based on the third generation Core i3, i5, i7 (35W) and Celeron (17W) access, an mSATA connector of the Intel® Ivy Bridge™ platform.

The "all in one" motherboard provides three Ethernet 10/100/1000Mbps ports, that support "Jumbo Frame" and "Wake on Lan" functionalities, two USB 3.0 ports, two USB 2.0 ports, a serial RS232

interface, a DVI-I (DVI-D + VGA) video output and a SATA integrated UPS with external II CFast slot with external for SATA III SSD, one SATA III connector for the installation of 2.5" HDD/SSD, up to 16 GB interfaces and the S1 with a RAM with two DDR3 SODIMM PCI or PCIe x4 slot. PB3010 modules and an internal USB or Ethernet interfaces. PB3000/PB3010 systems have an isolated 24 VDC power

supply input and optionally an battery pack.

The systems are available in two versions, the S0 with the possibility to install additional versions have two digital connector for additional serial, video output, a DVI-I (DVI-D + VGA) and a DVI-D.





- → UBIQUITY remote assistance software providing remote access to the system
- → "All in one" motherboard
- → 17W (Celeron) or 35W (Core i3, i5, i7) processors Intel® Ivy Bridge™ platform
- → Fanless box IPC with 0°C÷50°C operating temperature
- → Isolated 24 VDC power supply input
- → Integrated UPS with external battery pack (optional)
- → PB3010 version with double DVI output
- → S1 version with one PCI or PCIe x4 expansion slot
- → CE, cULus LISTED (508) certifications

## Gallery







## Technical data

	PB3000	PB3010	
PROCESSOR	Intel® Celeron™ 1047UE, 1.40GHz, 2 cores / 2 threads, 2MB smart cache, 17W Intel® Celeron™ 1020E, 2.20GHz, 2 cores / 2 threads, 2MB smart cache, 35W Intel® Core™ i3-3120ME, 2.40GHz, 2 cores / 4 threads, 3MB smart cache, 35W Intel® Core™ i5-3610ME, 2.70GHz (3.3GHz turbo), 2 cores / 4 threads, 3MB smart cache, 35W		
CHIPSET	Intel® Core™ i7-3612QE, 2.1GHz (3.1GHz turbo Intel® HM76 E:	<del>// / / / / / / / / / / / / / / / / / /</del>	
VIDEO CONTROLLER	Intel® HD Graphics, 650MHz integ		
VIDEO CONTROLLER	Intel® HD Graphics 4000, 650MHz integ		
SYSTEM MEMORY - RAM	2GB or 4GB or 8GB or 16GB (	2 x SODIMM DDR3 modules)	
MASS STORAGE	1 bootable CFast SATA II slot $1\mathrm{x}$ onboard connector for 2,5" SSD/HI $1\mathrm{x}$ onboard connector for direct	DD SATA III with internal installation kit	
LAN	3 x LAN 10/100/1000Mbps (2 x Ir	ntel® 82574L, 1 x Intel® 82579LM)	
USB	2 x USB 3.0 2 x USB 2.0		
SERIAL	1 x RS232	2 (DB9M)	
VIDEO OUTPUT	1 x VGA or 1 x DVI-I (DVI-D + VGA)	1 x DVI-I 1 x DVI-D	
ADD-ON INTERFACES	1 x RS232/422/485 (DB15M)+ 1 x USB 2.0 (Type-A)		
(max 1)	1 x RS232/422/485 (DB15M) isolated + 1 x USB 2.0 (Type-A)		
	2 x RS232 (DB9M)		
	2 x USB 2.0 (Type-A)		
	1 x Ethernet 10/100/1000Mpbs, Intel® 82574L		
	Unmanaged Ethernet switch 4 x 10/100/1000Mbps		
EXPANSION SLOTS S0	2 x MiniPCI dedicated to ASEM fieldbuses, I/O and NVRAM boards	-	
S1	2 x MiniPCI dedicated to ASEM fieldbuses, I/O and NVRAM boards 1 x PCI or 1 x PCIe x4 (5 Gb/s)	1 x PCI or 1 x PCIe x4 (5 Gb/s)	
POWER SUPPLY INPUT	24VDC (18÷32VDC) isolated with or without UPS (optional) with external battery pack		
	Kit for ATX mode power supply (optional)		
O.S. CERTIFIED	Microsoft Windows 7 Pro/Ultimate 32/64 bit, Windows XP Pro 32 bit, Microsoft Windows Embedded Standard 7E/7P 32/64 bit, Windows Embedded Standard 2009 (XPe SP3) 32 bit, Microsoft Windows 8.1 Industry Pro 32/64 bit, Microsoft Windows 10 64 bit, Microsoft Windows 10 IoT Enterprise 2016 64 bit		
OPERATING	0°C÷	50°C	
TEMPERATURE	0°C÷45°C with 24x7 HDD		
APPROVALS	CE, cULus LISTED (508)		

**Industrial Automation** | Industrial PC Solutions



## Intel® Broadwell™ U based fanless box IPCs





The fanless box IPC family PB3200 is based on the fifth generation Core i3, i5, i7 and Celeron of the Intel® Broadwell™ U platform. The "all in one" motherboard provides three Ethernet 10/100/1000Mbps ports, that support "Jumbo Frame" and "Wake on Lan" functionalities, two USB 3.0 ports, one USB 2.0 port, a serial RS232

interface, a DVI-I (DVI-D + VGA) video output and a SATA isolated 24 VDC power supply III CFast slot with external access, an mSATA connector for SATA III SSD, one SATA III connector for the installation of 2.5" HDD/SSD, up to 16 GB three versions, the SL with RAM with one DDR3 SODIMM a reduced depth, the SO module and an internal connector for additional serial, additional interfaces and the USB or Ethernet interfaces.

PB3200 systems have an input and optionally an integrated UPS with external battery pack. The systems are available in with the possibility to install S1 with a PCI or PCIe x4 slot.





### • Highlights

- → UBIQUITY remote assistance software providing remote access to the system
- → "All in one" motherboard
- → 15W processors Intel® Broadwell™ U platform
- → Fanless box IPC with 0°C÷50°C operating temperature
- → Isolated 24 VDC power supply input
- → Onboard connector for NETcore X fieldbus boards
- → Integrated UPS with external battery pack (optional)
- → SL version with reduced depth
- → S1 version with one PCI or PCIe x4 expansion slot
- → CE, cULus LISTED (61010) certifications

## Gallery






### **Position A**

- → 1 x RS232/422/485 + 1 x USB 2.0
- → 1 x RS232/422/485 isol. + 1 x USB 2.0
- → 2 x RS232
- → 2 x USB 2.0

### **Position B**

- → 1 x LAN Gigabit
- → 1 x NETcore X fieldbus board
- → Wireless/Bluetooth/Modem



	PB3200
PROCESSORS	Intel® Celeron 3765U 1,9Ghz, 2 cores - 2 threads - 2MB smart cache - 15W Intel® Core™ i3-5010U 2,1Ghz, 2 cores - 4 threads - 3MB smart cache - 15W Intel® Core™ i5-5350U 1,8Ghz (2,9GHz Turbo), 2 cores - 4 threads - 3MB smart cache - 15W Intel® Core™ i7-5650U 2,2Ghz (3,1GHz Turbo), 2 cores - 4 threads - 4MB smart cache - 15W
CHIPSET	Intel® Broadwell PCH-LP (Platform Controller Hub - Low Power) • Included into processor chip
VIDEO CONTROLLER	Intel® HD Graphics integrated in microprocessor Celeron 3765U, 850MHz Clock Intel® HD Graphics 5500 integrated in microprocessor i3, 900MHz Clock Intel® HD Graphics 6000 integrated in microprocessor i5, i7, 1GHz Clock with LVDS 8bit/colour digital interface
SYSTEM MEMORY - RAM	2GB or 4GB or 8GB or 16GB (1 x SODIMM DDR3 module)
MASS STORAGE SL/S0/S1	1 bootable CFast SATA II slot onboard with external access 1 x onboard connector for direct insertion of mSATA SSD SATA III
S0/S1	1 x onboard connector for 2.5" SSD/HDD SATA III with internal installation kit
LAN	3 x Ethernet 10/100/1000 Mbps (RJ45 - 2 x Intel® I210-AT, 1 x Intel® I218-LM)
USB	2 x USB 3.0 (Type-A) 1 x USB 2.0 (Type-A)
SERIAL	1 x RS232 (DB9M)
VIDEO OUTPUT	1 x DVI-I
ADD-ON INTERFACES	1 x RS232/422/485 (DB15M)+ 1 x USB 2.0 (Type-A)
(only S0/S1) Position A	1 x RS232/422/485 (DB15M) isolated + 1 x USB 2.0 (Type-A)
(max 1)	2 x RS232 (DB9M)
	2 x USB 2.0 (Type-A)
- 10	1 x LAN 10/100/1000Mbps (RJ45 - Intel® I210)
Position B (max 1)	1 x NETcore X fieldbus boards for EtherCAT, EtherNet IP, PROFINET, PROFIBUS, CANopen protocols
(Hax 1)	1 x Wireless/Bluetooth/Modem adapter
EXPANSION SLOTS S1	1 x PCI or 1 x PCIe x4 (5 Gb/s)
POWER SUPPLY INPUT	24VDC (18÷32VDC) isolated with or without UPS (optional) with external battery pack
	Kit for ATX mode power supply (optional)
O.S. CERTIFIED	Microsoft Windows 7 Pro/Ultimate 32/64 bit, Microsoft Windows Embedded Standard 7E/7P 32/64 bit, Microsoft Windows 8.1 Industry Pro 32/64 bit, Microsoft Windows 10 64 bit, Microsoft Windows 10 IoT Enterprise 2016 64 bit
OPERATING	0°C÷50°C
TEMPERATURE	0°C÷45°C with 24x7 HDD
APPROVALS	CE, cULus LISTED (61010)

## PB3400 / PB3600 [new]

## Intel<sup>®</sup> Skylake<sup>™</sup> H and Kaby Lake<sup>™</sup> M based fanless box IPCs





The fanless Box IPC family PB3400 is based on the 6th generation Core i3, i5, i7 and Celeron of the Intel® Skylake™ H and the PB3600 family is based on the 7th generation Core i3, i5, i7 of the Intel® Kaby Lake™ M platform. The "all in one" motherboard provides four Ethernet 10/100/1000Mbps ports, that support "Jumbo Frame" and "Wake on Lan" functionalities,

three USB 3.0 ports, two USB 2.0 port, a serial RS232 interface, a DVI-D video output and a SATA III CFast slot with external access, an mSATA connector for a SATA III SSD, one SATA III connector for 2.5" SSD/HDD, up to 32 GB RAM with two DDR4 SODIMM modules and an internal additional interfaces, including serial, USB, Ehternet PCI or PCIe x4 slot. or remotation of the video

and USB signals up to 100m (Remote Video Link). The systems have an isolated 24 VDC power supply input and optionally an integrated UPS with external battery

The systems are available in two versions, the S0 with the possibility to install additional interfaces and the S1 with a





### Highlights

- → UBIQUITY remote assistance software providing remote access to the system
- → "All in one" motherboard
- → High performance Intel<sup>®</sup> Skylake<sup>™</sup> H (PB3400) and Kaby Lake<sup>™</sup> M (PB3600) platforms
- → Fanless box IPC with 0°C÷50°C operating temperature
- → Isolated 24 VDC power supply input
- → Onboard connector for NETcore X fieldbus boards
- → Integrated UPS with external battery pack (optional)
- → S1 version with one PCI or PCIe x4 expansion slot
- → CE, cULus LISTED (61010) certifications

## Gallery




## Add-On boards

### **Position A**

- → 1 x RS232/422/485 + 1 x USB 2.0
- → 1 x RS232/422/485 isol. + 1 x USB 2.0
- → 2 x RS232
- → 2 x USB 2.0
- → 1 x NETcore X fieldbus board

### **Position B**

- → 1 x LAN Gigabit
- → 1/2 x RJ45 Remote Video Link (RLV OUT)
- → 1 x NETcore X fieldbus board
- → Wireless/Bluetooth/Modem



		PB3400/PB3600
PROCESSORS (soldered)	PB3400	Intel® Celeron G3900E 2.40GHz 64bit, 2 cores / 2 threads, 2MB Smart cache Intel® Core i3-6100E 2.70GHz 64bit, 2 cores / 4 threads, 3MB Smart cache Intel® Core i5-6440EQ 2.70GHz (3.40GHz Turbo) 64bit, 4 cores / 4 threads, 6MB Smart cache Intel® Core i7-6820EQ 2.80GHz (3.50GHz Turbo) 64bit, 4 cores / 8 threads, 8MB Smart cache
	PB3600	Intel® Core i3-7100E 2.90GHz 64bit, 2 cores / 4 threads, 3MB Smart cache Intel® Core i5-7440EQ 2.90GHz (3.60GHz Turbo) 64bit, 4 cores / 4 threads, 6MB Smart cache Intel® Core i7-7820EQ 3.00GHz (3.70GHz Turbo) 64bit, 4 cores / 8 threads, 8MB Smart cache
CHIPSET	PB3400	Intel® HM170 PCH (Platform Controller Hub) for PB3400
	PB3600	Intel® HM175 PCH (Platform Controller Hub) for PB3600
VIDEO CONTRO	PB3400	Intel® HD Graphics 510 integrated in Celeron processor • 350MHz/950MHz • DirectX 12 and OpenGL 4.4 support Intel® HD Graphics 530 integrated in Core i3 processor • 350MHz/950MHz • DirectX 12 and OpenGL 4.4 support Intel® HD Graphics 530 integrated in Core i5, Core i7 processors • 350MHz/1,00GHz • DirectX 12 and OpenGL 4.4 support
	PB3600	Intel® HD Graphics 630 integrated in Core i3 processor • 350MHz/950MHz • DirectX 12 and OpenGL 4.5 support Intel® HD Graphics 630 integrated in Core i5, Core i7 processors • 350MHz/1,00GHz • DirectX 12 and OpenGL 4.5 support
SYSTEM MEMO	RY - RAM	4GB (1 x SODIMM DDR4 module) or 8GB or 16GB or 32GB (2 x SODIMM DDR4 modules)
ГРМ		TPM module (optional)
MASS STORAG	Ε	1 bootable CFast SATA III slot onboard with external access 1 x onboard connector for direct insertion of mSATA SSD SATA III 1 x onboard connector for 2,5" SSD/HDD SATA III with internal installation kit
LAN		4 x LAN 10/100/1000Mbps (RJ45 - 3 x Intel® I210 + 1 x Intel® I219LM)
USB		3 x USB 3.0, rear (Type-A) 2 x USB 2.0, rear (Type-A)
SERIAL		1 x RS232 (DB9M)
VIDEO OUTPU	Т	1 x DVI-D
		1 or 2 x RJ45 connectors Remote Video Link (DVI-D and USB 2.0 signals remotation up to 100m, optional)*
ADD-ON INTE	RFACES	1 x RS232/422/485 (DB15M)+ 1 x USB 2.0 (Type-A)
	Position A	1 x RS232/422/485 (DB15M) isolated + 1 x USB 2.0 (Type-A)
	(max 1)	2 x RS232 (DB9M)
		2 x USB 2.0 (Type-A)
		1 x NETcore X fieldbus boards for EtherCAT, EtherNet IP, PROFINET, PROFIBUS, CANopen protocols
		1 x connector Remote Video Link (RJ45 - RVL OUT)
		2 x connectors Remote Video Link (RJ45 - RVL OUT)
	Position B (max 1)	1 x LAN 10/100/1000Mbps (Intel® I210)
	(ITIUX 1)	1 x NETcore X fieldbus boards for EtherCAT, EtherNet IP, PROFINET, PROFIBUS, CANopen protocols
		1 x Wireless/Bluetooth/Modem adapter
EXPANSION SI	. <b>OTS</b> S1	1 x PCI or 1 x PCIe x4 (5 Gb/s)
POWER SUPPL	Y INPUT	24VDC (18÷32VDC) isolated with or without UPS (optional) with external battery pack
		Kit for ATX mode power supply (optional)
O.S. CERTIFIED		Microsoft Windows 7 Pro/Ultimate 32/64bit (PB3400) Microsoft Windows Embedded Standard 7E/7P 32/64 bit (PB3400, WES7E not for TFM) Microsoft Windows 8.1 Industry Pro 32/64bit, (PB3400) Microsoft Windows 10 IoT Enterprise 2016 64bit (PB3400 / PB3600)
OPERATING		0°C÷50°C
TEMPERATURE		0°C÷45°C with 24x7 or Core i7 processors
APPROVALS		CE, cULus LISTED (61010)



## **PB5000**

## Intel<sup>®</sup> Ivy Bridge<sup>™</sup> based highly expandable box IPCs





The box IPC family PB5000 is based on the third generation Core i3, i5, i7 (35/45W) and Celeron (35W) of the Intel® Ivy Bridge™ platform. The "all in one" motherboard

provides three Ethernet 10/100/1000Mbps ports, that support "Jumbo Frame" and "Wake on Lan" functionalities, two USB 3.0 ports, two USB 2.0 ports, a serial RS232 interface, a DVI-I (DVI-D + VGA) video

output and a SATA II CFast slot with external access, an mSATA connector for SATA II SSD, two SATA III connector for external battery pack, or as the installation of 2.5" HDDs/ SSDs, the possibility to set the mass storages in RAID 0,1 configuration, up to 16 GB RAM with two DDR3 SODIMM modules and an internal connector for additional serial, USB or Ethernet interfaces. PB5000 systems have an

isolated 24 VDC power supply input and optionally an integrated UPS with an alternative a 110/230 VAC power supply. The systems are available in three versions, the S0 with the possibility to install additional interfaces, the S1 with a PCI or PCIe x4 slot and the S3 with three PCI slots or two PCI + one PCIe x4 slots.





#### • Highlights

- → UBIQUITY remote assistance software providing remote access to the system
- → RAID 0,1 (optional)
- → "All in one" motherboard
- → 35W (Celeron) or 35/45W (Core i3, i5, i7) processors Intel® Ivy Bridge™ platform
- → Box IPC with 0°C÷50°C operating temperature
- → 110/230 VAC or isolated 24 VDC power supply input
- → Integrated UPS with external battery pack (optional, only for S0 and S1 with 24 VDC power supply)
- → S1 version with one PCI or PCIe x4 expansion slot
- → S3 version with three PCI or PCIe x4 expansion slots
- → CE, cULus LISTED (508) certifications

## Gallery







	PB5000
PROCESSOR (on socket)	Intel® Celeron™ 1020E, 2.20GHz, 2 cores / 2 threads, 2MB Smart cache, 35W Intel® Core™ i3-3120ME, 2.40GHz, 2 cores / 4 threads, 3MB Smart cache, 35W Intel® Core™ i5-3610ME, 2.70GHz (3.3GHz Turbo), 2 cores / 4 threads, 3MB Smart cache, 35W Intel® Core™ i7-3610QE, 2.30GHz (3.3GHz Turbo), 4 cores / 8 threads, 6MB Smart cache, 45W
CHIPSET	Intel® HM76 Express Chipset
VIDEO CONTROLLER	Intel® HD Graphics, 650MHz integrated in Celeron™ microprocessor
	Intel® HD Graphics 4000, 650MHz integrated in Core™ microprocessor
SYSTEM MEMORY - RAM	2GB or 4GB or 8GB or 16GB (2 x SODIMM DDR3 modules)
RAID	RAID 0, 1 (optional) with Intel® QM77 Express Chipset
MASS STORAGE	1 bootable CFast SATA II slot onboard with external access 2 x onboard connectors for 2,5" SSD/HDD SATA III with internal installation kit or extractable drawers $1  x$ onboard connector for direct insertion of mSATA SSD SATA II
LAN	3 x LAN 10/100/1000Mbps (2 x Intel® 82574L, 1 x Intel® 82579LM)
USB	2 x USB 3.0 (Type-A) 2 x USB 2.0 (Type-A)
SERIAL	1 x RS232 (DB9M)
PS/2	1 x PS/2 for keybaord or mouse
VIDEO OUTPUT	1 x VGA or 1 x DVI-I (DVI-D + VGA)
ADD-ON INTERFACES	1 x RS232/422/485 (DB15M)+ 1 x USB 2.0 (Type-A)
(max 1)	1 x RS232/422/485 (DB15M) isolated + 1 x USB 2.0 (Type-A)
	2 x RS232 (DB9M)
	2 x USB 2.0 (Type-A)
	1 x Ethernet 10/100/1000Mpbs, Intel® 82574L
	Unmanaged Ethernet switch 4 x 10/100/1000Mbps
EXPANSION SLOTS S0	2 x MiniPCI dedicated to ASEM fieldbuses, I/O and NVRAM boards
S1	2 x MiniPCI dedicated to ASEM fieldbuses, I/O and NVRAM boards $1 \times PCI \text{ or } 1 \times PCI \text{ ex} 4 \text{ (5 Gb/s)}$
S3	2 x MiniPCI dedicated to ASEM fieldbuses, I/O and NVRAM boards $3 \times PCI$ or $2 \times PCI + 1 \times PCIe \times 4$ (5 Gb/s)
POWER SUPPLY INPUT	24VDC (18÷32VDC) isolated with or without UPS (optional) with external battery pack or 110V / 230VAC
O.S. CERTIFIED	Microsoft Windows 7 Pro/Ultimate 32/64 bit, Windows XP Pro 32 bit, Microsoft Windows Embedded Standard 7E/7P 32/64 bit, Windows Embedded Standard 2009 (XPe SP3) 32 bit, Microsoft Windows 8.1 Industry Pro 32/64 bit, Microsoft Windows 10 64 bit, Microsoft Windows 10 IoT Enterprise 2016 64 bit
OPERATING	0°C÷50°C
TEMPERATURE	0°C÷45°C with 24x7 HDD
APPROVALS	CE, cULus LISTED (508)



# **Arm Mounting IPCs**

The Arm Mounting IPCs are compact, fanless, ergonomic and easy to install systems with a stylish design, that are easy to install and compatible with the most common mounting standards.

Based on Intel® Bay Trail™ platform with 15" TFT LCD or Intel® Broadwell™ platform available with 15.6", 18.5", 21.5" and 24" TFT LED Backlight LCDs in a Full IP65 aluminium chassis.



## **VK3200**

## Intel<sup>®</sup> Broadwell<sup>™</sup> U fanless arm mounting IPCs





The fanless Arm Mounting IPC family VK3200 is based on the fifth generation Core i3, i5, i7 and Celeron of the Intel® Broadwell™ U platform. They are made of a Full IP65 cast aluminium chassis, powder coated with antiscratch treatment compatible with the most used installation standards. The front button area is available in Hard-Wired or Fieldbus (EtherCAT Slave) versions and it is totally configurable at the order. It allows to install light indicators, buttons, lever connector for SATA III SSD

switches, keylock switches, encoders, an emergency stop button and USB, Ethernet or RFID interfaces (described in the "Configurations and Options" section). The "all in one" motherboard provides two USB 3.0 ports with rear external protected access and, inside the chassis, three Ethernet 10/100/1000Mbps ports, that support "Jumbo Frame" and "Wake on Lan" functionalities, two USB 2.0 port, a SATA III CFast slot, an mSATA

and up to 8 GB RAM with one DDR3 SODIMM module. The VK3200 family is available with 16 million colours LED Backlight TFT LCDs from 15.6" to 24", in Wide aspect ratio, with Aluminium True flat front panels and 5 wires resistive touchscreen or with aluminium and glass TrueFlat Multitouch front panels and projected capacitive touchscreen. VK3200 systems have an isolated 24 VDC power supply input.






#### **O** Highlights

- → UBIQUITY remote assistance software providing remote access to the system
- → Full IP65 chassis
- → Button area with up to 15 Ø22 elements, Hard-Wired or Fieldbus versions (EtherCAT Slave)
- → "All in one" motherboard
- → Intel® Broadwell™ U platform
- → Fanless arm mounting IPC with 0°C÷50°C operating temperature
- → 15.6", 18.5", 21.5" and 24" LCDs in Wide aspect ratio
- → Isolated 24 VDC power supply input
- → CE, ULus LISTED (61010) certifications

## Gallery









1.56" W. 1.366x768   1.56" W. 1.3766x768   1.56" W. 1.3766x768   1.56" W. 1.3766x768   1.56" W. 1.370x1080   1.35" W. 1.3266x768   1.326 W. 1.3266x768		VK3200-TF	VK3200-TFM					
15.6" W - 1920x1080	LED be ablight TET LCD	1 11						
18.5° W - 1366x768   18.5° W - 1920x1080	LED backlight IFI LCD							
21.5° W - 1920x1080   21.5° W - 1920x1080   24° W - 1920x1080		18.5" W - 1366x768	18.5" W - 1366x768					
TOUCHSCREEN Resistive 5 wires P-CAP Multitouch FRONT PANEL FROTECTION GRADE FROCESSOR Intel® Colerom 3765U 1.9Chz, 2 cores - 2 threads - 2MB smart cache - 15W Intel® Core® 13-5010U 2.1Chz, 2 cores - 4 threads - 3MB smart cache - 15W Intel® Core® 13-550U 2.2Chz, 2 cores - 4 threads - 3MB smart cache - 15W Intel® Core® 13-550U 2.2Chz, 2 cores - 4 threads - 3MB smart cache - 15W Intel® Core® 17-5550U 2.2Chz, (3.1cHz Turbo), 2 cores - 4 threads - 3MB smart cache - 15W Intel® Core® 17-5550U 2.2Chz, (3.1cHz Turbo), 2 cores - 4 threads - 3MB smart cache - 15W Intel® Desphere (3.1cHz Turbo), 2 cores - 4 threads - 3MB smart cache - 15W Intel® Produce (3.1cHz Turbo), 2 cores - 4 threads - 3MB smart cache - 15W Intel® 14 Core® 17-5550U 2.2Chz, (3.1cHz Turbo), 2 cores - 4 threads - 3MB smart cache - 15W Intel® 14 Core® 17-5550U 2.2Chz, (3.1cHz Turbo), 2 cores - 4 threads - 3MB smart cache - 15W Intel® 14 Core® 17-5550U 2.2Chz, (3.1cHz Turbo), 2 cores - 4 threads - 3MB smart cache - 15W Intel® 14 Core® 17-5550U 2.2Chz, (3.1cHz Turbo), 2 cores - 4 threads - 3MB smart cache - 15W Intel® 14 Core® 17-5550U 2.2Chz, (3.1cHz Turbo), 2 cores - 4 threads - 3MB smart cache - 15W Intel® 15 Core® 17-5550U 2.2Chz, (3.1cHz Turbo), 2 cores - 4 threads - 3MB smart cache - 15W Intel® 15 Core® 17-5550U 2.2Chz, (3.1cHz Turbo), 2 cores - 4 threads - 3MB smart cache - 15W Intel® 15 Core® 17-5550U 2.2Chz, (3.1cHz Turbo), 2 cores - 4 threads - 3MB smart cache - 15W Intel® 15 Core® 17-5550U 2.2Chz, (3.1cHz Turbo), 2 cores - 4 threads - 3MB smart cache - 15W Intel® 15 Core® 17-5550U 2.2Chz, (3.1cHz Turbo), 2 cores - 4 threads - 3MB smart cache - 15W Intel® 15 Core® 15 Cores - 4 threads - 3MB smart cache - 15W Intel® 15 Cores 15 Cores - 4 threads - 3MB smart cache - 15W Intel® 15 Cores 15 Core								
TOUCHSCREEN RESISTIVE 5 wires True Flat Aluminum PROTECTION GRADE FROITE   Full   P65  RROTECTION GRADE  FROITE   Celeron 3765U 1,9Ghz, 2 cores - 2 threads - 2MB smart cache - 15W   Intel® Core®   35 501.00 2,1Ghz, 2 cores - 4 threads - 3MB smart cache - 15W   Intel® Core®   15 5550U 1,8Ghz, 2 (96Hz Turbo), 2 cores - 4 threads - 3MB smart cache - 15W   Intel® Core®   15 5550U 1,8Ghz, 2 (96Hz Turbo), 2 cores - 4 threads - 3MB smart cache - 15W   Intel® Core®   15 5550U 1,8Ghz, 2 (96Hz Turbo), 2 cores - 4 threads - 3MB smart cache - 15W   Intel® Core®   15 5550U 1,8Ghz, 2 (96Hz Turbo), 2 cores - 4 threads - 3MB smart cache - 15W   Intel® Core®   15 5550U 1,8Ghz, 2 (96Hz Turbo), 2 cores - 4 threads - 3MB smart cache - 15W   Intel® P6 Froadwell P6H-P1 (Platform Controller Hub Low Power) - 100Hz   10		21.5" W- 1920x1080						
FRONT PANEL  PROTECTION GRADE  Intel® Celeron 376SU 1,9Ghz, 2 cores - 2 threads - 2MB smart cache - 15W Intel® Core® in 3-95J0.0U 2,1Ghz, 2 cores - 4 threads - 3MB smart cache - 15W Intel® Core® in 5-93S0U 1,8Ghz, 2 cores - 4 threads - 3MB smart cache - 15W Intel® Core® in 5-93S0U 1,8Ghz, 2 cores - 4 threads - 3MB smart cache - 15W Intel® Core® in 5-93S0U 1,8Ghz, 2 (3,1GHz Turbo), 2 cores - 4 threads - 3MB smart cache - 15W Intel® Core® in 5-93S0U 1,8Ghz, 2 (3,1GHz Turbo), 2 cores - 4 threads - 3MB smart cache - 15W Intel® Core® in 5-95S0U 2,2Ghz, (3,1GHz Turbo), 2 cores - 4 threads - 3MB smart cache - 15W Intel® Core® in 5-95S0U 2,2Ghz, (3,1GHz Turbo), 2 cores - 4 threads - 4MB smart cache - 15W Intel® Core® in 5-95S0U 2,2Ghz, (3,1GHz Turbo), 2 cores - 4 threads - 4MB smart cache - 15W Intel® Core® in 5-95S0U 2,2Ghz, (3,1GHz Turbo), 2 cores - 4 threads - 4MB smart cache - 15W Intel® Core® in 5-95S0U 2,2Ghz, (3,1GHz Turbo), 2 cores - 4 threads - 4MB smart cache - 15W Intel® Core® in 5-95S0U 2,2Ghz, (3,1GHz Turbo), 2 cores - 4 threads - 4MB smart cache - 15W Intel® Core® in 5-95S0U 2,2Ghz, (3,1GHz Turbo), 2 cores - 4 threads - 4MB smart cache - 15W Intel® Core® - 15W Intel®	TOUCHSCREEN	Resistive 5 wires						
Intel® Celeron 3765U 1,9Ghz, 2 cores - 2 threads - 2MB smart cache - 15W Intel® Core® 13-5010U 2,1Chz, 2 cores - 4 threads - 3MB smart cache - 15W Intel® Core® 15-5350U 1,8Ghz (2,9Ghz Lurbo), 2 cores - 4 threads - 3MB smart cache - 15W Intel® Core® 17-5550U 2,2Ghz (3,1Ghz Lurbo), 2 cores - 4 threads - 3MB smart cache - 15W Intel® Core® 17-5550U 2,2Ghz (3,1Ghz Lurbo), 2 cores - 4 threads - 4MB smart cache - 15W Intel® Core® 17-5550U 2,2Ghz (3,1Ghz Lurbo), 2 cores - 4 threads - 4MB smart cache - 15W Intel® Core® 17-5550U 2,2Ghz (3,1Ghz Lurbo), 2 cores - 4 threads - 4MB smart cache - 15W Intel® Core® 17-5550U 2,2Ghz (3,1Ghz Lurbo), 2 cores - 4 threads - 4MB smart cache - 15W Intel® Core® 17-5550U 2,2Ghz (3,1Ghz Lurbo), 2 cores - 4 threads - 4MB smart cache - 15W Intel® Core® 17-5550U 2,2Ghz (3,1Ghz Lurbo), 2 cores - 4 threads - 4MB smart cache - 15W Intel® Core® 17-5550U 2,2Ghz (3,1Ghz Lurbo), 2 cores - 4 threads - 4MB smart cache - 15W Intel® 12D cores - 4 threads - 4MB s								
Intel® Core® 13-5010U 2,1Ghz, 2 cores - 4 threads - 3MB smart cache - 15W Intel® Core® 15-5350U 1,86hz (2,9Ghz Turbo), 2 cores - 4 threads - 3MB smart cache - 15W Intel® Core® 17-5650U 2,2Ghz (3,1Ghz Turbo), 2 cores - 4 threads - 3MB smart cache - 15W Intel® Core® 17-5650U 2,2Ghz (3,1Ghz Turbo), 2 cores - 4 threads - 3MB smart cache - 15W Intel® Core® 17-5650U 2,2Ghz (3,1Ghz Turbo), 2 cores - 4 threads - 4MB smart cache - 15W Intel® FD Graphics 5500 integrated in microprocessor is, 900MHz Clock Intel® HD Graphics 5500 integrated in microprocessor is, 900MHz Clock Intel® HD Graphics 5500 integrated in microprocessor is, 17, 1GHz Clock With IVDS 8bit/color digital interface with IVDS 8bit/color digital interface 1 to compare the processor is 1 to compare the processor is, 17, 1GHz Clock With IVDS 8bit/color digital interface 1 to compare the processor is, 17, 1GHz Clock With IVDS 8bit/color digital interface 1 to compare the processor is, 17, 1GHz Clock With IVDS 8bit/color digital interface 1 to compare the processor is, 17, 1GHz Clock With IVDS 8bit/color digital interface 1 to compare the processor is, 17, 1GHz Clock With IVDS 8bit/color digital interface 1 to compare the processor is, 17, 1GHz Clock With IVDS 8bit/color digital interface 1 to compare the processor is, 17, 1GHz Clock With IVDS 8bit/color digital interface 1 to compare the processor is, 17, 1GHz Clock With IVDS 8bit/color digital interface 1 to compare the processor is, 17, 1GHz Clock With IVDS 8bit/color digital interface 1 to compare the processor is 1 to compare the proc	PROTECTION GRADE	Full	IP65					
Intel® Core™ i5-5350U 1,8Ghz (2,9GHz Turbo), 2 cores - 4 threads - 3MB smart cache - 15W Intel® Core™ i7-5550U 2,5Ghz (3,1GHz Turbo), 2 cores + 4 threads - 3MB smart cache - 15W Intel® Broadwell PCH-LP (Platform Controller Hub - Low Power) • Included into processor chip  VIDEO CONTROLLER  Intel® HD Graphics integrated in microprocessor (Seleron 3765U, 850MHz Clock Intel® HD Graphics 5500 integrated in microprocessor i3, 900MHz Clock Intel® HD Graphics 5500 integrated in microprocessor i3, 17, 1GHz Clock With LVDS 8bit/color digital interface  SYSTEM MEMORY - RAM  2GB or 4GB or 8GB or 16GB (1 x SODIMM DDR3 module)  MASS STORAGE  1 bootable CFast SATA III slot onboard with internal access 1 x nonboard connector for direct insertion mSATA SSD SATA III  LAN  3 x LAN 10/100/1000Mbps (2 x Intel® 1210-AT, 1 x Intel® 1218-LM)  USB  2 x USB 3.0, external, rear, protected, IP65 (Type-A)  2 x USB 2.0, internal (Type-A)  ADD-ON INTERFACES Position A (max 1)  1 x RS232/422/485 (DB15M)  Position B (max 1)  1 x NETCore X fieldbus boards for EtherNet IP, PROFIBET, PROFIBUS, CANopen protocols  (max 1)  CASE  Installation  For VESA 75/100 or for pole / suspension arm mounting system compatible with RITTAL CP40/ROLEC TARAPLUS/ HASEKE ULT KUPPLUNG 48  Aluminium alloy EN AB46400  Anti-scratchable painted - RAL 9006  Accessories  Side handles, perimetral handle, keyboard holder kit  BUTTONS AREA (optional)  Fieldbus (EtherCAT Slave)  POWER SUPPLY INPUT  24 VDC (18-32 VDC) isolated  Microsoft Windows Finedded Standard 7E/7P 32/64 bit, Microsoft Windows Enbedded Standard 7E/7P 32/64 bit, Microsoft Windows Enbedded Standard 7E/7P 32/64 bit, Microsoft Windows Enbedded Standard 7E/7P 32/64 bit, Microsoft Windows Bub dit, Microsoft Windows 10 10 T Enterprise 2016 64 bit  OPERATING	PROCESSOR	Intel® Celeron 3765U 1,9Ghz, 2 cores	- 2 threads - 2MB smart cache - 15W					
Intel® Broadwell PCH-LP (Platform Controller Hub - Low Power) * Included into processor chip   VIDEO CONTROLLER		Intel® Core™ i5-5350U 1.8Ghz (2.9GHz Turbo)	. 2 cores - 4 threads - 3MB smart cache - 15W					
VIDEO CONTROLLER  Intel® HD Graphics integrated in microprocessor Celeron 3765U, 850MHz Clock Intel® HD Graphics 5000 integrated in microprocessor i3, 900MHz Clock Intel® HD Graphics 5000 integrated in microprocessor i3, 17, 1GHz Clock with LVDS 8bit/color digital interface  SYSTEM MEMORY - RAM  2GB or 4GB or 8GB or 1GGB (1 x SODIMM DDR3 module)  MASS STORAGE  1 bootable CFast SATA III slot onboard with internal access 1 x onboard connector for direct insertion of mSATA SSD SATA III  LAN  3 x LAN 10/100/1000Mbps (2 x Intel® 1210-AT, 1 x Intel® 1218-LM)  USB  2 x USB 3.0, external, rear, protected, IP65 (Type-A) 2 x USB 2.0, internal (Type-A) 2 x USB 2.0, internal (Type-A)  ADD-ON INTERFACES Position A (max 1)  1 x RS232/422/485 (DB15M) isolated  Position B (max 1)  1 x NETcore X fieldbus boards for EtherNet IP, PROFINET, PROFIBUS, CANopen protocols (max 1)  1 x Wireless/Bluetooth adapter  CASE  Installation  Material Colour Accessories  For VESA 75/100 or for pole / suspension arm mounting system compatible with RITTAL CP40/ROLEC TARAPLUS/ HASEKE ULT KUPPLUNG 48  Hard wired (max 8 elements)  Accessories  Side handles, perimetral handle, keyboard holder kit  BUTTONS AREA (optional)  Fieldbus (EtherCAT Slave)  POWER SUPPLY INPUT  (Xit for ATX mode power supply (optional, on button area)  Microsoft Windows 7 Pro/Ultimate 32/64 bit, Microsoft Windows 8.1 Individows 10 IoT Enterprise 2016 64 bit  OPERATING TEMPERATURE	CHIDSET							
Intel® HD Graphics \$500 integrated in microprocessor i3, 900MHz Clock Intel® HD Graphics \$600 integrated in microprocessor i5, 77, 1GHz Clock with LVDS 8bit/color digital interface  SYSTEM MEMORY - RAM  2GB or 4GB or 8GB or 16GB (1 x SCDIMM DDR3 module)  MASS STORAGE  1 bootable CFast SATA III slot onboard with internal access 1 x onboard connector for direct insertion of mSATA SSD SATA III  LAN  3 x LAN 10/100/1000Mbps (2 x Intel® 1210-AT, 1 x Intel® 1218-LM)  USB  2 x USB 3.0, external, rear, protected, Pf65 (Type-A) 2 x USB 2.0, intel® (179e-A) 3 x LAN 10/100/1000Mbps (2 x Intel® 1210-AT, 1 x Intel® 1218-LM)  ADD-ON INTERFACES 1 x RS232/422/485 (DB15M) Position A (max 1)  1 x NETcore X fieldbus boards for EtherNet IP, PROFIBUS, CANopen protocols (max 1)  1 x NETcore X fieldbus boards for EtherNet IP, PROFIBUS, CANopen protocols (max 1)  CASE Installation  For VESA 75/100 or for pole / suspension arm mounting system compatible with RITTAL CP40/ROLEC TARAPLUS/ HASEKE ULT KUPPLUNG 48  Material  Aluminium alloy EN Ma46400  Accessories  Side handles, perimetral handle, keyboard holder kit  BUTTONS AREA (optional)  Fieldbus (EtherCAT Slave)  POWER SUPPLY INPUT  24VDC (18+32VDC) isolated  Kit for ATX mode power supply (optional, on button area)  O.S. CERTIFIED  Microsoft Windows Embedded Standard 7F/7P 32/64 bit, Microsoft Windows Embedded Standard 7F/7P 32/64 bit, Microsoft Windows 10 64 bit, Microsoft Windows 10 IoT Enterprise 2016 64 bit  OPERATING TEMPERATURE		`						
SYSTEM MEMORY - RAM  ASS STORAGE  1 bootable CFast SATA III slot onboard with internal access 1 x onboard connector for direct insertion of mSATA SSD SATA III  LAN  3 x LAN 10/100/1000Mbps (2 x Intel® 1210-AT, 1 x Intel® 1218-LM)  USB  2 x USB 3.0, external, rear, protected, IP65 (Type-A) 2 x USB 2.0, internal (Type-A) 2 x USB 2.0, internal (Type-A)  ADD-ON INTERFACES Position A (max 1)  1 x RS232/422/485 (DB15M)  Position B (max 1)  1 x NETcore X fieldbus boards for EtherNet IP, PROFINET, PROFIBUS, CANopen protocols  (max 1)  CASE Installation Material Colour Accessories  BUTTONS AREA (optional)  BUTTONS AREA (optional)  POWER SUPPLY INPUT  24VDC (18+32VDC) isolated  Microsoft Windows 7 Pro/Ultimate 32/64 bit, Microsoft Windows 10 64 bit, Microsoft Windows 10 10 T Enterprise 2016 64 bit  OPERATING TEMPERATURE	VIDEO CONTROLLER	Intel® HD Graphics 5500 integrated Intel® HD Graphics 6000 integrated	in microprocessor i3, 900MHz Clock in microprocessor i5, i7, 1GHz Clock					
Tabotable CFast SATA III slot onboard with internal access   1 x onboard connector for direct insertion of mSATA SSD SATA III	CVCTELL LIELLODY DALL							
1 x onboard connector for direct insertion of mSATA SSD SATA III  LAN 3 x LAN 10/100/1000Mbps (2 x Intel® 1210-AT, 1 x Intel® 1218-LM)  USB 2 x USB 3.0, external, rear, protected, IP65 (Type-A) 2 x USB 2.0, internal (Type-A)  ADD-ON INTERFACES Position A (max 1) 1 x RS232/422/485 (DB15M)  Position B 1 x NETcore X fieldbus boards for EtherNet IP, PROFINET, PROFIBUS, CANopen protocols  (max 1) 1 x Wireless/Buleutooth adapter  CASE Installation For VESA 75/100 or for pole / suspension arm mounting system compatible with RITTAL CP40/ROLEC TARAPLUS/ HASEKE ULT KUPPLUNG 48  Material Colour Anti-scratchable painted - RAL 9006  Accessories Side handles, perimetral handle, keyboard holder kit  BUTTONS AREA (optional) Fieldbus (EtherCAT Slave)  POWER SUPPLY INPUT 24VDC (18÷32VDC) isolated  Kit for ATX mode power supply (optional, on button area)  O.S. CERTIFIED Microsoft Windows 7 Pro/Ultimate 32/64 bit, Microsoft Windows 8.1 Industry Pro 32/64 bit, Microsoft Windows 10 lot Enterprise 2016 64 bit  OPERATING TEMPERATURE								
Section   Sect	MASS STORAGE							
ADD-ON INTERFACES Position A (max 1)  Position B (max 1)  CASE Installation  Material Colour Accessories  BUTTONS AREA (optional)  POWER SUPPLY INPUT  O.S. CERTIFIED  ADD-ON INTERFACES  1 x RS232/422/485 (DB15M) isolated  1 x NETcore X fieldbus boards for EtherNet IP, PROFINET, PROFIBUS, CANopen protocols 1 x Wireless/Bluetooth adapter 1 x Wireless/Bluetooth adapter  For VESA 75/100 or for pole / suspension arm mounting system compatible with RITTAL CP40/RCDLEC TARAPLUS/ HASEKE ULT KUPPLUNG 48  Aluminium alloy EN AB46400  Anti-scratchable painted - RAL 9006  Side handles, perimetral handle, keyboard holder kit  BUTTONS AREA (optional)  Fieldbus (EtherCAT Slave)  POWER SUPPLY INPUT  AVVDC (18+32VDC) isolated  Kit for ATX mode power supply (optional, on button area)  Microsoft Windows 7 Pro/Ultimate 32/64 bit, Microsoft Windows Embedded Standard 7E/7P 32/64 bit, Microsoft Windows Embedded Standard 7E/7P 32/64 bit, Microsoft Windows 10 IoT Enterprise 2016 64 bit  OPERATING TEMPERATURE	LAN	3 x LAN 10/100/1000Mbps (2 x I	3 x LAN 10/100/1000Mbps (2 x Intel® I210-AT, 1 x Intel® I218-LM)					
Position A (max 1)  1 x RS232/422/485 (DB15M) isolated  Position B (max 1)  1 x Wireless/Bluetooth adapter  CASE Installation  Material Colour Accessories  BUTTONS AREA (optional)  POWER SUPPLY INPUT  CS. CERTIFIED  O.S. CERTIFIED  Position B 1 x NETCORE X fieldbus boards for EtherNet IP, PROFINET, PROFIBUS, CANopen protocols  1 x Wireless/Bluetooth adapter  For VESA 75/100 or for pole / suspension arm mounting system compatible with RITTAL CP40/ROLEC TARAPLUS/ HASEKE ULT KUPPLUNG 48  Aluminium alloy EN AB46400  Anti-scratchable painted - RAL 9006  Accessories  Side handles, perimetral handle, keyboard holder kit  Hard wired (max 8 elements)  Fieldbus (EtherCAT Slave)  POWER SUPPLY INPUT  Xit for ATX mode power supply (optional, on button area)  Microsoft Windows 7 Pro/Ultimate 32/64 bit, Microsoft Windows 8.1 Industry Pro 32/64 bit, Microsoft Windows 8.1 Industry Pro 32/64 bit, Microsoft Windows 10 IoT Enterprise 2016 64 bit  OPERATING TEMPERATURE	USB							
Position B (max 1)  CASE Installation Material Colour Accessories  BUTTONS AREA (optional)  POWER SUPPLY INPUT  O.S. CERTIFIED  Position B (max 1)  1 x NETcore X fieldbus boards for EtherNet IP, PROFIBUS, CANopen protocols 1 x Wireless/Bluetooth adapter  For VESA 75/100 or for pole / suspension arm mounting system compatible with RITTAL CP40/ROLEC TARAPLUS/ HASEKE ULT KUPPLUNG 48  Aluminium alloy EN AB46400  Anti-scratchable painted - RAL 9006  Accessories  Side handles, perimetral handle, keyboard holder kit  BUTTONS AREA (optional)  Fieldbus (EtherCAT Slave)  POWER SUPPLY INPUT  24VDC (18÷32VDC) isolated  Kit for ATX mode power supply (optional, on button area)  Microsoft Windows 7 Pro/Ultimate 32/64 bit, Microsoft Windows 8.1 Industry Pro 32/64 bit, Microsoft Windows 8.1 Industry Pro 32/64 bit, Microsoft Windows 10 64 bit, Microsoft Windows 10 IoT Enterprise 2016 64 bit  OPERATING TEMPERATURE		1 x RS232/422/485 (DB15M)						
CASE Installation Material Colour Accessories BUTTONS AREA (optional) POWER SUPPLY INPUT  O.S. CERTIFIED  (max 1)  1 x Wireless/Bluetooth adapter  1 x Wireless/Bluetooth adapter  For VESA 75/100 or for pole / suspension arm mounting system compatible with RITTAL CP40/ROLEC TARAPLUS/ HASEKE ULT KUPPLUNG 48  Aluminium alloy EN AB46400  Anti-scratchable painted - RAL 9006  Accessories Side handles, perimetral handle, keyboard holder kit  BUTTONS AREA (optional) Fieldbus (EtherCAT Slave)  POWER SUPPLY INPUT  24VDC (18÷32VDC) isolated  Kit for ATX mode power supply (optional, on button area)  Microsoft Windows 7 Pro/Ultimate 32/64 bit, Microsoft Windows Embedded Standard 7E/7P 32/64 bit, Microsoft Windows Embedded Standard 7E/7P 32/64 bit, Microsoft Windows 10 64 bit, Microsoft Windows 10 IoT Enterprise 2016 64 bit  OPERATING TEMPERATURE	Position A (max 1)	1 x RS232/422/48	1 x RS232/422/485 (DB15M) isolated					
Temperature    Case   Installation   For VESA 75/100 or for pole / suspension arm mounting system compatible with RITTAL CP40/ROLEC TARAPLUS/ HASEKE ULT KUPPLUNG 48	Position B	1 x NETcore X fieldbus boards for EtherNet IP, PROFINET, PROFIBUS, CANopen protocols						
Material Colour Accessories Side handles, perimetral handle, keyboard holder kit  BUTTONS AREA (optional)  POWER SUPPLY INPUT  CS. CERTIFIED  Microsoft Windows 7 Pro/Ultimate 32/64 bit, Microsoft Windows 10 64 bit, Microsoft Windows 10 IoT Enterprise 2016 64 bit  OPERATING TEMPERATURE  Material Aluminium alloy EN AB46400 Anti-scratchable painted - RAL 9006 Anti-scratchable painted - RAL	(max 1)	1 x Wireless/Bluetooth adapter						
Colour Anti-scratchable painted - RAL 9006  Side handles, perimetral handle, keyboard holder kit  BUTTONS AREA (optional)  Fieldbus (EtherCAT Slave)  POWER SUPPLY INPUT  24VDC (18÷32VDC) isolated  Kit for ATX mode power supply (optional, on button area)  Microsoft Windows 7 Pro/Ultimate 32/64 bit, Microsoft Windows 8.1 Industry Pro 32/64 bit, Microsoft Windows 10 IoT Enterprise 2016 64 bit  OPERATING TEMPERATURE  Anti-scratchable painted - RAL 9006  Side handles, perimetral handle, keyboard holder kit  Anti-scratchable painted - RAL 9006  Side handles, perimetral handle, keyboard holder kit  Hard wired (max 8 elements)  Fieldbus (EtherCAT Slave)  24VDC (18÷32VDC) isolated  Kit for ATX mode power supply (optional, on button area)  Microsoft Windows 7 Pro/Ultimate 32/64 bit, Microsoft Windows 8.1 Industry Pro 32/64 bit, Microsoft Windows 10 IoT Enterprise 2016 64 bit	CASE Installation							
Accessories  Side handles, perimetral handle, keyboard holder kit  BUTTONS AREA (optional)  Fieldbus (EtherCAT Slave)  POWER SUPPLY INPUT  24VDC (18÷32VDC) isolated  Kit for ATX mode power supply (optional, on button area)  O.S. CERTIFIED  Microsoft Windows 7 Pro/Ultimate 32/64 bit, Microsoft Windows 8.1 Industry Pro 32/64 bit, Microsoft Windows 10 IoT Enterprise 2016 64 bit  OPERATING TEMPERATURE	Material	Aluminium alloy EN AB46400						
BUTTONS AREA (optional)  Fieldbus (EtherCAT Slave)  POWER SUPPLY INPUT  24VDC (18÷32VDC) isolated  Kit for ATX mode power supply (optional, on button area)  O.S. CERTIFIED  Microsoft Windows 7 Pro/Ultimate 32/64 bit, Microsoft Windows 8.1 Industry Pro 32/64 bit, Microsoft Windows 10 IoT Enterprise 2016 64 bit  OPERATING TEMPERATURE	Colour	· · · · · · · · · · · · · · · · · · ·						
(optional)  Fieldbus (EtherCAT Slave)  POWER SUPPLY INPUT  24VDC (18÷32VDC) isolated  Kit for ATX mode power supply (optional, on button area)  O.S. CERTIFIED  Microsoft Windows 7 Pro/Ultimate 32/64 bit, Microsoft Windows 8.1 Industry Pro 32/64 bit, Microsoft Windows 10 IoT Enterprise 2016 64 bit  OPERATING TEMPERATURE  0°C÷50°C	Accessories	Side handles, perimetral h	andle, keyboard holder kit					
POWER SUPPLY INPUT  24VDC (18÷32VDC) isolated  Kit for ATX mode power supply (optional, on button area)  O.S. CERTIFIED  Microsoft Windows 7 Pro/Ultimate 32/64 bit, Microsoft Windows Embedded Standard 7E/7P 32/64 bit, Microsoft Windows 8.1 Industry Pro 32/64 bit, Microsoft Windows 10 64 bit, Microsoft Windows 10 IoT Enterprise 2016 64 bit  OPERATING TEMPERATURE  0°C÷50°C		Hard wired (m						
Kit for ATX mode power supply (optional, on button area)  O.S. CERTIFIED  Microsoft Windows 7 Pro/Ultimate 32/64 bit, Microsoft Windows Embedded Standard 7E/7P 32/64 bit, Microsoft Windows 8.1 Industry Pro 32/64 bit, Microsoft Windows 10 64 bit, Microsoft Windows 10 IoT Enterprise 2016 64 bit  OPERATING TEMPERATURE  Nicrosoft Windows 10 O°C÷50°C	(optional)	Fieldbus (Eth	Fieldbus (EtherCAT Slave)					
O.S. CERTIFIED  Microsoft Windows 7 Pro/Ultimate 32/64 bit, Microsoft Windows Embedded Standard 7E/7P 32/64 bit, Microsoft Windows 8.1 Industry Pro 32/64 bit, Microsoft Windows 10 64 bit, Microsoft Windows 10 IoT Enterprise 2016 64 bit  OPERATING TEMPERATURE  Microsoft Windows 10 O°C÷50°C	POWER SUPPLY INPUT	24VDC (18÷32VDC) isolated						
Microsoft Windows Embedded Standard 7E/7P 32/64 bit, Microsoft Windows 8.1 Industry Pro 32/64 bit, Microsoft Windows 10 Industry Pro 32/64 bit, Microsoft Wi		Kit for ATX mode power supply (optional, on button area)						
TEMPERATURE	O.S. CERTIFIED	Microsoft Windows Embedded Standard 7E/7P 32/64 bit, Microsoft Windows 8.1 Industry Pro 32/64 bit,						
ADDROVALS			-					
CE, ULUS (01U1U)	APPROVALS	CE, ULus	s (61010)					



## **VPC2200**

## Intel<sup>®</sup> Bay Trail<sup>™</sup> fanless arm mounting IPCs





The fanless Arm Mounting IPC indicators, buttons, lever family VPC2200 is based on the Celeron J1900 2GHz quad core 64 bit processor of the Intel<sup>®</sup> Bay Trail<sup>™</sup> System On Chip (SoC) platform. They are made of a Full IP65 cast aluminium chassis, powder coated with antiscratch treatment and it is compatible with VESA, Rolec Taraplus and Rittal CP-40 standards. A keyboard and two side modules are available, both with predisposition to install light

switches, keylock switches and available with 16 million an emergency stop button. The "all in one" motherboard provides, inside the chassis, two Ethernet 10/100/1000Mbps ports, that additional USB 2.0 ports on support "Jumbo Frame" and "Wake on Lan" functionalities, one USB 3.0 port, two USB 2.0 ports, a serial RS232 interface, input a DVI-I (DVI-D + VGA) video output, a SATA II CFast slot, an integrates a MiniPCI slot mSATA connector for SATA II for the installation of ASEM SSD and up to 8 GB RAM with NETcore® X fieldbus boards. one DDR3 SODIMM module.

The VPC2200 family is colours LED Backlight TFT 15" LCD in 4:3 aspect ratio, with Aluminium front panel, 5 wires resistive touchscreen and two

VPC2200 systems have an isolated 24 VDC power supply

and the VPC2200-E version



#### Highlights

- → UBIQUITY remote assistance software providing remote access to the system
- → Pole or Arm Mounting system, compatible with VESA 75-100, RITTAL CP40, ROLEC
- → Two side button areas for Ø22 elements (optional)
- → Keyboard module (optional)
- → "All in one" motherboard
- → High performance Intel® Bay Trail™ SoC platform
- → Fanless arm mounting IPC with 0-45° C operating temperature
- → 15" LCD in 4:3 aspect ratio
- → Isolated 24 VDC power supply input
- → CE certification

## Gallery







		VPC2200	VPC2200-E					
LED be ablica	LA TET LCD							
LED backlig		15.0" - 1024x768						
TOUCHSCRE		Resistive						
FRONT PAN		Aluminium alloy with polycarbo						
PROTECTIO		IP65 f						
PROCESSOR		Intel® Celeron J1900 2.0Ghz, 4 cores						
VIDEO CONT	TROLLER	Intel® HD Graphics integrated in microprocessor, 688MH.	z Clock 854MHz Turbo, LVDS 8bit/colour digital interface					
SYSTEM MEI	MORY - RAM	1GB or 2GB or 4GB or 8GB (	1 x SODIMM DDR3 module)					
MASS STOR	AGE	1 x SSD mSATA/2.5" SATA II	1 x SSD mSATA/2.5" SATA II					
		1 bootable CFast SATA II slot onboard, internal access						
LAN		2 x LAN 10/100/1000Mbps (2 x Intel® I210)	2 x LAN 10/100/1000Mbps (2 x Intel® I210)					
		1 x LAN 10/100/1000Mbps (1 x Intel® I210) (optional)						
USB		2 x USB 2.0 external front, protected (Type-A) 1 x USB 3.0 internal (Type-A) 2 x USB 2.0 internal (Type-A)						
SERIAL		1 x RS232 (DB9M)						
EXPANSION	SLOTS	-	1 x MiniPCI dedicated to ASEM fieldbuses boards					
VIDEO OUT	PUT	1 x DVI-I (DVI-D + VGA with adapter)						
CASE	Installation	For pole or suspension arm mounting system compatible with VESA 75/100   RITTAL CP40   ROLEC TARAPLUS						
	Material	Ste	eel					
	Colour	Anti-scratchable	painted RAL 7035					
BUTTONS & (optional)	LEDS	Side modules for emergency stop but	ton, buttons, lights, keys and switches					
KEYBOARD	(optional)	US-international layout keyboard module with 86 keys	s and antiglare protection also with emergency button					
POWER SUP	PPLY INPUT	24VDC (18÷32VDC) isolated						
O.S. CERTIFI	IED	Microsoft Windows 7 Pro/Ultimate 32/64 bit, Microsoft Windows Embedded Standard 7E/7P 32/64 bit, Microsoft Windows 8.1 Industry Pro 32/64 bit, Microsoft Windows 10 64 bit, Microsoft Windows 10 IoT Enterprise 2016 64 bit						
OPERATING TEMPERATU		0°C÷45°C						
APPROVALS	5	C	E					

# **Rack IPCs**

19" 4U rack solutions with a wide range of configurations, motherboards, expansion slots and Intel® Core™ i3, i5, i7, dual and quad core processors up to Intel® Kaby Lake™ platform.





## PR4047 / PR4147

## Intel® Haswell™ based rack IPCs





The 19" Rack IPC PR4047/4147 family is based on the Pentium dual core and fourth generation Core™ i3, i5, i7 processors of the Intel® Haswell™ platform. The motherboard includes two a SATA III SSD, six SATA III

Ethernet 10/100/1000Mbps ports that support "Jumbo Frame" and "Wake on Lan" functionalities, two USB 3.0 ports, six USB 2.0 ports,

one RS232 serial interface, two DisplayPort and a DVI-I (DVI-D + VGA) video outputs; on the front, two USB 2.0 ports. The motherboard also has an mSATA connector for connectors for 2.5" or 3.5" units (also on extractable drawers), the possibility to set the mass storages in RAID 0, 1, 5, 10 configuration and up

to 32 GB RAM with four DDR3 DIMM modules. PR4047/4147 systems are provided with 110/230 VAC power supply and are available in two versions, PR4047 with up to two 500W redundant power supplies and PR4147, with reduced depth chassis.

#### **O** Highlights

- → "Heavy-duty" motherboard for 24/7 industrial applications
- → Extractable drawers for 2.5" or 3.5" mass storages
- → Intel<sup>®</sup> Haswell<sup>™</sup> dual and quad core platform
- → Rack IPC with 0-40° operating temperature
- → 110/230 VAC power supply input
- → PR4147 version with compact cabinet
- → CE certification



## Intel<sup>®</sup> Skylake<sup>™</sup> based rack IPCs





The 19" Rack IPC

PR4048/4148 family is based on the sixth generation Core™ i3, i5, i7 and Xeon processors of the Intel<sup>®</sup> Skylake<sup>™</sup> platform.

The motherboard includes two III connectors for 2.5" or 3.5" Ethernet 10/100/1000Mbps ports that support "Jumbo Frame" and "Wake on Lan" functionalities, four USB 3.0 ports, four USB 2.0 ports, one to 64 GB RAM with four DDR4

RS232 serial interface, two DisplayPort and a DVI-D video PR4048/4148 systems are outputs; on the front, two USB 3.0 ports. The motherboard also has an mSATA connector for a SATA III SSD, six SATA units (also on extractable drawers), the possibility to set the mass storages in RAID 0, 1, 5, 10 configuration and up

DIMM modules. provided with 110/230 VAC power supply and are available in two versions, PR4048 with up to two 500W redundant power supplies and PR4148, with reduced depth chassis.

#### • Highlights

- → "Heavy-duty" motherboard for 24/7 industrial applications
- → Extractable drawers for 2.5" or 3.5" mass storages
- → Intel® Skylake<sup>™</sup> dual and quad core platform
- → Rack IPC with 0-40° operating temperature
- → 110/230 VAC power supply input
- → PR4148 version with compact cabinet
- → CE certification



## PR4049 / PR4149 [new]

## Intel<sup>®</sup> Kaby Lake<sup>™</sup> based rack IPCs





The 19" Rack IPC PR4049/4149 family is based on the seventh generation Core™ i3, i5, i7 and Xeon™ processors of the Intel® Kaby Lake™ platform.

Ethernet 10/100/1000Mbps units (also on extractable ports that support "Jumbo Frame" and "Wake on Lan"

RS232 serial interface, two DisplayPort and a DVI-D video PR4049/4149 systems are outputs; on the front, two USB provided with 110/230 3.0 ports. The motherboard also has an mSATA connector for a SATA III SSD, six SATA The motherboard includes two III connectors for 2.5" or 3.5" drawers), the possibility to set chassis. the mass storages in RAID 0, functionalities, four USB 3.0 1, 5, 10 configuration and up ports, four USB 2.0 ports, one to 64 GB RAM with four DDR4

DIMM modules. VAC power supply and are available in two versions, PR4049 with up to two 500W redundant power supplies and PR4149, with reduced depth

#### Highlights

- → "Heavy-duty" motherboard for 24/7 industrial applications
- → Extractable drawers for 2.5" or 3.5" mass storages
- → Intel<sup>®</sup> Lake Lake<sup>™</sup> dual and quad core platform
- → Rack IPC with 0-40° operating temperature
- → 110/230 VAC power supply input
- → PR4149 version with compact cabinet
- → CE certification

	PR4047	PR4147	PR4048	PR4148	PR4049	PR4149	
19" RACK CABINET	long	short	long	short	long	short	
MOTHERBOARD	ATX format, D	3236-S (Fujitsu)		ATX format, D34	46-S2 (Fujitsu)		
PROCESSOR	threads, 3MB L2,	0, 3.30GHz, 2 cores / 2 22nm technology	threads, 3MB L	00, 3,7 GHz, 2 cores / 4 2, 14nm technology	threads, 3MB L2	Intel® Core™ i3-7100, 3,9GHz, 2 cores / 4 threads, 3MB L2, 14nm technology	
	4 threads, 3MB L2	0, 3,7 GHz, 2 cores / , 22nm technology	4 cores / 4 threads, 3	2.7GHz (3.3GHz Turbo), MB L2, 14nm technology	4 cores / 4 threads, 6	, 3,4GHz (3,8GHz Turbo), MB L2, 14nm technology	
		5GHz (3.9GHz Turbo), 4 3 L2, 22nm technology		, 3,3 GHz (3,9 GHz Turbo), SMB L2, 14nm technology		, 3,5GHz (4,1GHz Turbo), MB L2, 14nm technology	
	Intel® Core™ i7-479	90, 3.6GHz, 4 cores / , 22nm technology	Intel® Core™ i7-6700	, 3,4 GHz (4,0 GHz Turbo), BMB L2, 14nm technology	Intel® Core™ i7-7700	, 3,6GHz (4,2GHz Turbo), MB L2, 14nm technology	
			Turbo), 4 cores / 4	25 V5, 3,3 GHz (3,7 GHz threads, 8MB L2, 14nm hnology	Turbo), 4 cores / 4 tech	225 V6, 3,3GHz (3,7GHz threads, 8MB L2, 14nm nnology	
			Turbo), 4 cores / 8	75 V5, 3,6 GHz (4,0 GHz threads, 8MB L2, 14nm hnology	Turbo), 4 cores / 8 tech	275 V6, 3,8GHz (4,2GHz threads, 8MB L2, 14nm nnology	
CHIPSET	Intel® Q8	7 Chipset		Intel® C236 Ex	press Chipset		
O.S. CERTIFIED		3 32/64 bit, Microsoft Ultimate 32/64 bit	Microsoft Window bit, Microsoft Windo	10 IoT Enterprise 64 bit, s 8.1 Industry Pro 32/64 ws 7 32/64 bit, Microsoft R2 64 bit Standard Edition	Microsoft Windows	10 IoT Enterprise 64 bit	
VIDEO CONTROLLER		Graphics, ted into Pentium		30 integrated in Core i3- s, 350MHz/1,05GHz	in Core i3-7100,	hics 630 integrated i5-7500 processors, lz/1,10GHz	
		00, 350MHz integrated ore™ i3	Core i5-6600, Co	ics 530 integrated in re i7-6700 processors, Hz/1,15GHz	i5-7600, Core i7-770	630 integrated in Core 00 and Xeon processors, Iz/1,15GHz	
		00, 650MHz integrated and Core™ i7	in Xeon processo	nics P530 integrated ors, 400MHz/1,15GHz OpenGL 4.4 support			
	DX11 and Ope	nGL 3.0 support	DirextX 12 and	OpenGL 4.4 support	DirextX 12 and OpenGL 4.4 support		
SYSTEM MEMORY	4GB / 8GB /	16GB / 32GB		4GB / 8GB / 16GB /	32GB / 64GB DDR4		
EXPANSION SLOTS	2 x PCIe x16 (16 lanes	bit, 33MHz, Rev.2.3) s, Gen2, 4 lanes, Gen2) 1 lane, Gen2)		2 x PCI full size (32 k 2 x PCIe x16 (16 lanes, 1 x PCIe x8 (1	Gen3, 4 lanes, Gen3) lane, Gen3)		
DRIVE BAY	3 x 5,25" external	3 x 5,25" external	3 x 5,25" external	2 x PCIe x4 (4 lanes, 3 x 5,25" external	Gen3, 1 lane, Gen3) 3 x 5,25" external	3 x 5,25" external	
DRIVE DAT	1 x 3,5" external + 2 x 3,5" internal	1 x 3,5" external + 3 x 3,5" internal	1 x 3,5" external + 2 x 3,5" internal	1 x 3,5" external + 3 x 3,5" internal	1 x 3,5" external + 2 x 3,5" internal	1 x 3,5" external + 3 x 3,5" internal	
SPECIAL FEATURES	2 x 3,3 internal	3 x 3,3 internal		operation	2 x 3,3 internal	3 x 3,3 internal	
DRIVE INTERFACES				TA III 6Gbit/s			
				A III 6Gbit/s			
MASS STORAGE				vith extractable drawer in a			
RAID		up to 4 x SSD 2,5		vith extractable drawer in a 5, 10 on SATA III	1 3,5" bay (max 2)		
OPTICAL DRIVE				DVD-RW			
LAN		00/1000Mbps	1 X 1	2 x LAN 10/10			
USB		1 x Intel® I217LM) rear (Type-A)		(1 x Intel® I210AT, 1 4 x USB 3.0 re			
	6 x USB 2.0	rear (Type-A)		4 x USB 2.0 re	ear (Type-A)		
CEDIAL	2 x USB 2.0 f	ront (Type-A)	4	2 x USB 3.0 fr	ont (Type-A)		
SERIAL				232 (DB9M) S/2 (K/M)			
KEYBOARD & MOUSE				S/2 (K/M)			
VIDEO OUTPUT	1 x DVI-I 2 x DisplayPort						
AUDIO		Realtek A		ligh Definition Audio Code , Line in, Line out	ec, S/PDIF		
ADDITIONAL	1 x RS23	2 (DB9M)		1 x RS232	(DB9M)		
INTERFACES	1 v LICD 2.0 for	internal dongle		2 x USB 2.0 for i	nternal dongle		
POWER SUPPLY							
INPUT		P bidirectional 230VAC 400/650W	230VAC 400/650W 230VAC 2 x 500W	230VAC 400/650W	230VAC 400/650W 230VAC 2 x 500W	230VAC 400/650W	
<b>DIMENSIONS</b> w-h-d	1 x LPT EPP, EC 230VAC 400/650W	P bidirectional	230VAC 2 x 500W 48.3 x 17.8 x 50.3 cm	48.3 x 17.8 x 46.5 cm		230VAC 400/650W 48.3 x 17.8 x 46.5 cm	
	1 x LPT EPP, EC 230VAC 400/650W 230VAC 2 x 500W	P bidirectional 230VAC 400/650W	230VAC 2 x 500W 48.3 x 17.8 x 50.3 cm 0°- 40°C v		230VAC 2 x 500W 48.3 x 17.8 x 50.3		



## **Industrial Monitors**

The panel Industrial Monitors are available with LCDs from 8.4" to 24", with 4:3, 5:4 or Wide format, and four front panel variants.

Arm Mounting Monitors are compact, fanless, ergonomic and easy to install solutions, compatible with the most common mounting standards and are available with 15.6", 18.5", 21.5" and 24" TFT LCDs in a full IP65 aluminium chassis.

MHR100 and MKR100 versions integrate the remotation technology for digital video and USB 2.0 signal up to 100 m with a Cat 5e SF/UTP or Cat 6A S/FTP cable.





## MH100 / MHR100

## Panel Mounting industrial monitors





The panel monitor family MH100/MHR100 is available with 16 million colours LED Backlight TFT LCDs from 8.4" to 24", in 4:3, 5:4 and Wide aspect ratio, with Aluminium or Aluminium True flat front panels, 5 wires resistive touchscreen and an additional USB 2.0 port on front. As an alternative, the systems with 12.1", 15", 17" and 19"

LCD can have a Stainless
Steel True Flat front panel. All
version with Wide LCDs are
also available with aluminium
and glass TrueFlat Multitouch
front panels, with projected
capacitive touchscreen.
MH100/MHR100 monitors
have an isolated 24 VDC or
optionally 110/230 VAC power
supply input.

MH100 versions have a VGA and a DVI-D standard input. MHR100 versions integrate the remotation technology for DVI and USB 2.0 signals that allows the connection of the IPC within 100 meters with a Cat 5e SF/UTP or CAT6A S/FTP cable.



#### **O** Highlights

- → Industrial Monitor with 0°C÷50°C operating temperature
- → 8.4", 10.4", 12.1" and 15" LCDs in 4:3 aspect ratio, 17" and 19" LCDs in 5:4 aspect ratio, 10.1", 12.1", 15.6", 18.5", 21.5" and 24" LCDs in Wide aspect ratio
- → Isolated 24 VDC power supply input or 110/230 VAC power supply (optional)
- → MHR100 version with remotation of DVI and USB 2.0 signals up to 100m
- → CE, cULus LISTED (508) certifications

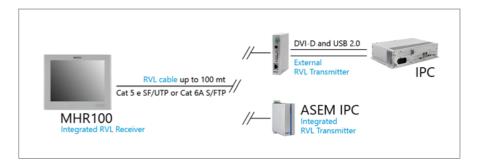
## Gallery







## Remotation



	МН	MH-TF	MH-TFX	MH-TFM	MHR100	MHR100-TF	MHR100-TFX	MHR100-TFM
LED backlight TFT LCD	8.4" - 80 10.1" W - 3 10.4" - 8 12.1" - 10 12.1" - 10 15.6" W - 1 15.6" W - 1 17" - 128 18.5" W - 1 19" - 128 21.5" W - 1 24" W - 19	1280x800 100x600 100x600 1024x768 1280x800 124x768 1366x768 920x1080 30x1024 1366x768 920x1080 30x1024 920x1080 30x1024 920x1080	12.1" - 800x600 12.1" - 1024x768 15.0" - 1024x768 17" - 1280x1024 19" - 1280x1024	10.1" W - 1280x800 12.1" W - 1280x800 15.6" W - 1366x768 15.6" W- 1920x1080 18.5" W - 1366x768 18.5"W - 1920x1080 21.5" W -1920x1080 24" W- 1920x1080	10.1" W 10.4" - 12.1" - 12.1" - 12.1" - 15.6" W 15.6" W 15.6" W 18.5" W 18.5" W 12.5" W 13.5" W 13.5" W 13.5" W 13.5" W 14.5"	800x600 - 1280x800 800x600 800x600 1024x768 - 1280x800 1024x768 - 1366x768 1920x1080 280x1024 - 1366x768 1920x1080 280x1024 1920x1080 1920x1080 1920x1080	12.1" - 800x600 12.1" - 1024x768 15.0" - 1024x768 17" -1280x1024 19" -1280x1024	10.1" W - 1280x800 12.1" W - 1280x800 15.6" W - 1366x768 15.6" W- 1920x1080 18.5" W - 1366x768 18.5"W - 1920x1080 21.5" W -1920x1080 24" W- 1920x1080
TOUCHSCREEN	Resistive 5 wires	Resistive 5 wires	Resistive 5 wires	P-CAP Multitouch	Resistive 5 wires	Resistive 5 wires	Resistive 5 wires	P-CAP Multitouch
	(optional)				(optional)			
T/S CONTROLLER		USB / Seria	1	USB	USB			
FRONT PANEL	Aluminium	True Flat Aluminium	Stainless Steel True Flat	True Flat Aluminium	Aluminium	True Flat Aluminium	Stainless Steel True Flat	True Flat Aluminium
PROTECTION GRADE				IP66	- frontal			
VIDEO INPUT			1 x VGA 1 x DVI-D				tation with Cat 5e t 6A S/FTP cable	SF/UTP
USB	2 x USB 2.0 re 1 x USB 2.0 fr	ear (Type-A) ont (Type-A)	2 x USB 2	.0 rear (Type-A)	2 x USB 2.0 1 x USB 2.0	rear (Type-A) front (Type-A)	2 x USB 2.	0 rear (Type-A)
REMOTATION					Remotation of DVI-D and USB 2.0 signals up to 100mt with Cat 5e SF/UTP cable or Cat 6A S/FTP cable			
POWER SUPPLY		24VDC (	(18÷32VDC) isola	nted	24VDC (18÷32VDC) isolated			ed
INPUT		24	VDC (optional)		110/230VAC (optional)			
		110V/	230VAC (optiona	al)				
OPERATING TEMPERATURE	0° ÷ +50°C							
APPROVALS		CE, c	ULus LISTED (508	3)	CE, cULus LISTED (61010)			0)



## MK100 / MKR100

## Arm Mounting industrial monitors





The arm mounting monitors of the MK100/MKR100 family are made of a Full IP65 cast aluminium chassis, powder coated with anti-scratch treatment, compatible with the most used installation standards. The front button area is available in Hard-Wired or Fieldbus (EtherCAT Slave) versions and it is totally configurable at the order. It allows to install light indicators, buttons, lever switches, keylock switches,

encoders, an emergency stop button and USB, Ethernet or RFID interfaces (described in the "Configurations and Options" section).
They are available with 16 million colours LED Backlight TFT LCDs from 15.6" to 24", in Wide aspect ratio with Aluminium True flat front panels and 5 wires resistive touchscreen or with aluminium and glass TrueFlat Multitouch front panels and projected capacitive

touchscreen.
MK100/MKR100 monitors
have an isolated 24 VDC
power supply input.
MK100 versions have a VGA
and a DVI-D standard input.
MKR100 versions integrate
the remotation technology for
DVI and USB 2.0 signals that
allows the connection of the
IPC within 100 meters with a
Cat 5e SF/UTP or CAT6A S/FTP
cable.



#### **O** Highlights

- → Full IP65 chassis
- $\rightarrow$  Button area with up to 15 Ø22 elements, Hard-Wired or Fieldbus versions (EtherCAT Slave)
- → Arm Mounting Monitor with 0°C÷50°C operating temperature
- → 15.6", 18.5", 21.5" and 24" LCDs in Wide aspect ratio
- → Isolated 24 VDC power supply input
- → MKR100 version with remotation of DVI and USB 2.0 signals up to 100m
- → CE, ULus LISTED (61010) certifications

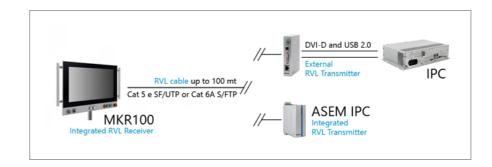
## Gallery







## Remotation



	MK100-TF	MK100-TFM	MKR100-TF	MKR100-TFM			
LED backlight TFT LCD	15.6" W - 1366x768 15.6" W - 1920x1080 18.5"W - 1920x1080 18.5"W - 1920x1080 21.5" W- 1920x1080	15.6" W - 1366x768 15.6" W - 1920x1080 18.5"W - 1366x768 18.5"W - 1920x1080 21.5" W - 1920x1080 24" W - 1920x1080	15.6" W - 1366x768 15.6" W - 1920x1080 18.5"W - 1366x768 18.5"W - 1920x1080 21.5" W - 1920x1080	15.6" W - 1366x768 15.6" W - 1920x1080 18.5"W - 1920x1080 21.5" W - 1920x1080 21.5" W - 1920x1080 24" W - 1920x1080			
TOUCHSCREEN	Resistive 5 wires	P-CAP Multitouch	Resistive 5 wires	P-CAP Multitouch			
T/S CONTROLLER		USE	3 2.0				
FRONT PANEL	True Flat Aluminium	True Flat Aluminium	True Flat Aluminium	True Flat Aluminium			
PROTECTION GRADE		Full	IP65				
VIDEO INPUT	1 x \\ 1 x D		1 x RJ45 remotation with Cat 5e SF/UTP or Cat 6A S/FTP cable				
USB	2 x USB 2.0 rear, protected, IP65 (Type-A)						
CASE Installation	For VESA 75/100 or for pole / suspension arm mounting. system compatible with RITTAL CP40 / ROLEC TARAPLUS / HASEKE HLT KUPPLUNG 48						
Material	Aluminium alloy EN AB46400						
Colour		Anti-scratchable p	ainted - RAL 9006				
Accessories		Side handles, perimetral h	andle, keyboard holder kit				
BUTTONS AREA (hard wired or slave modular fieldbus version)	Buttons, lights and interfaces on the front panel are optional.  1 x Emergency stop button (always hard wired), 1 x RFID (internally connected to USB),  1 x Wifi/Bluetooh (internally connected to USB), 1 x USB port,  lights, button keys and switches (hard wired or fieldbus).  Several industrial fieldbus masters are supported.  The push-button panel design allows easy device substitution.						
REMOTATION	Remotation of DVI-D and USB 2.0 signals up to 100mt with Cat 5e SF/UTP cable or Cat 6A S/FTP cable						
POWER SUPPLY INPUT	24VDC (18÷32VDC) isolated						
OPERATING TEMPERATURE	0°C÷50°C						
APPROVALS	CE, ULus LISTED (61010)						



## Video remotation solutions

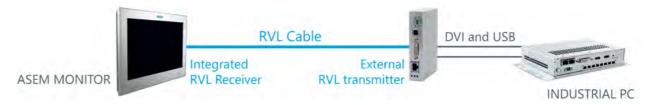
Remote Video Link (RVL) is the ASEM solution for the remotation of DVI-D and USB signals The solution is composed by the RVL Receiver, the RVL Transmitter and a simple Cat. 6A S/FTP or Cat. 5e SF/UTP Ethernet cable and allows to connect a monitor up to 100 meters far from the IPC. The RVL Receivers and Transmitters are integrated in several ASEM Industrial PCs and monitors or can be supplied as external modules

to create long distance connections between PCs and monitors manufactured by ASEM or by other suppliers.

## **Integrated Receiver and Transmitter**



## **Integrated Receiver and external Transmitter**



## **External Receiver and integrated Transmitter**



### **External Receiver and Transmitter**



# **Configurations** & Options



## Fieldbuses boards



#### NETcore® X

NETcore®X fieldbus boards are the link between the IPC and the I/O devices on field and enable control and visualization applications to receive data from the field according to the industrial fieldbuses available.

To be integrated on all ASEM systems, different formats are available, according to the systems they are addressed to.









NETcore® X Industrial Ethernet

NETcore® X Profibus

NETcore® X CANopen

Dual CAN-RAW

Board	Protocols	HT/PB/BM	VK3200	PCI/APCI	MiniPCI / MiniAPCI
NETcore X PROFIBUS	Profibus DP Master/Slave, MPI	✓	✓	✓	✓
NETcore X CANopen	CANopen Master/Slave	✓	✓	✓	✓
NETcore X Industrial Ethernet	EtherCAT Master/Slave	✓	-	✓	✓
	PROFINET IO Controller/Device	✓	✓	✓	✓
	Ethernet/IP Scanner/Adapter	✓	✓	✓	✓
CAN RAW	CANopen Master in combination with CODESYS (2 x isolated channels also with 512kB NVRAM)	-	-	✓	✓
NVRAM	512kB static RAM for SoftPLC	-	-	-	✓
ETHERNET	EtherCAT Master in combination with CODESYS	-	-	✓	✓

#### **NETcore®X and proprietary** application

A DLL library is available for developing applications under with CODESYS is automatic Win32 or WinCE operating systems. All DLL programming code to implement the languages such as C, C++ or .NET are available.

#### **NETcore®X with CODESYS**

Using NETcore®X fieldbus boards, the integration and does not require any communication stack.

#### **NETcore®X** with **PremiumHMI**

Premium HMI uses NETcore®X boards with SIEMENS MPI and PROFIBUS Slave protocols, using a dedicated communication driver.

## Wireless modules




#### Wifi and mobile modules

Wireless modules allow ASEM systems to be accessible from a remote position, without a cable connection. According to specific needs, Wi-Fi adaptersfor local connection and/or 2G/3G/4G-LTE modems (for internet connection in covered areas) can be used.

Several formats are available, according to the systems that will include the device/s.









WiFi / Bluetooth adapter and 2G/3G/4G modem

Carrier for RT40

Carrier for HT Series

Carrier for VK3200

		Panel ARM based IPCs	Panel IPCs / Box IPCs	Arm Mounting IPCs		
WI-FI +	Standard	IEEE 802.11 b/g/n	IEEE 802.11 a/b/g/n + Bluetoot	h V4.0 LE/ V3.0+HS/ V2.1+EDR		
BLUETOOTH	Features	Client mode	Client / Access point mode (Wi-Fi)			
	Security	WEP, TKIP, AES, WPA and WPA2	64/128-Abits WEP,	WPA, WPA2 (Wi-Fi)		
	Rx Sensitivity	802.11b -80dBm@8%, 802.11g -70dBm@10%, 802.11n -64dBm@10%	802.11a: -73dBm / 802.11g: -74dBm -69dBm@HT40 / 802.11n(5GHz): -69 <0.1% BER at -70			
	Antenna	1 x RP-SMA-F	2 x RP-	SMA-F		
CELLULAR NETWORK	Standard	Standards: 2G/3G/ up to 5,76Mbps uploac Regions: All		-		
		Standards: 2G/3G/4G LTE, up to 50 Regions: Europe, Latin Am				
		The state of the s	Standards: 3G/4G LTE, up to 50Mbps upload / 100Mbps download Regions: North America, Latin America			
	Antenna	1 x SMA-F	connector	-		
	SIM	1x SIM card socke	et push-push type	-		
SUPPORTED O.S.		Windows CE Linux Yocto (2.2.1)	Microsoft V Microsoft W Microsoft V	Vindows 8.1		
AVAILABLE FOR		RT40	HT2150, HT2200, HT3200, HT3400/HT3600 BM2150 PB2150, PB2200, PB3200, PB3400/PB3600	VK3200		



## Front panels

#### True Flat technology

ASEM realizes the True Flat front panel through a special manufacturing process which takes place in a clean room to avoid environmental contamination such as dust or attached on the Aluminium airborne microbes.

In this process, using an Optically Clear Adhesive (OCA) a thin polyester film is glued on the touchscreen, then the two components are front panel.







#### **Stainless Steel True Flat Front Panel**

Panel IPCs with Stainless Steel True Flat front panels without USB port on the front are particularly used in pharmaceutical and food & beverage industries.









#### **Glass Multitouch** technology

All Panel IPC and monitor families are available with the new generation of Multitouch front panels in 7", 10.1", 12.1", 15.6", 18.5", 21.5" and 24" screen sizes with Wide aspect surface in a completely ratio.

Glass projected Capacitive Touchscreen Technology allows mobile gestures such as zoom, swipe and rotate (even with work gloves), now

increasingly adopted in the factory automation. Multitouch front panels are made of a robust aluminium frame and a tempered glass true-flat design that gives maximum resistance to environmental influences and facilitates cleaning.

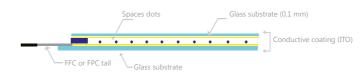


#### **Touchscreen Glass-Film-Glass Technology**

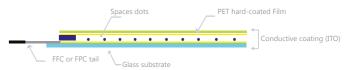
The option Glass-Film-Glass (GFG) for 12", 15" and 17" touchscreen is available for most of the ASEM IPCs and monitors. In GFG touchscreen, there is an additional thin glass (0,1 mm) on the touch surface that provides greater resistance to scratches and a better products cleaning.



#### GFG technology



Standard technology





## **Configurable button area** for Arm Mounting IPCs and Monitors

The button area of the VK3200 and MK100/ **MKR100 Arm Mounting** systems is totally configurable at the order, depending on customer's requirements, and allows front access for further modifications and/or integrations.

#### Connections

The single elements of the button area can be connected in two ways: hard wired or via fieldbus.

#### Hard wiring

With the hard wired connection it is possible to install up to eight elements (excluding the USB, Ethernet and RFID interfaces), whose wiring is brought to two clamps, accessible from the back.

#### Fieldbus button area

The implemented fieldbus standard is EtherCAT. The quantity of elements that is possible to install on the systems with fieldbus button area depends on the display size: up to 9 with the 15.6" LCD, up to 11 with the 18,5" LCD, up to 13 with the 21,5" LCD and up to 15 with the 24" LCD, including USB, Ethernet, RFID interfaces and the emergency stop button.



Front access to the wiring of the button area



Wiew of the rear clamps of a hard wired button area



View of the rear connectors of a Fieldbus button area

#### A wide range of elements is available to compose the button area of the **Arm Mounting systems.**

#### **LED** indicators

→ LED lit (5 colours available)

#### **Push buttons**

- → unlit
- → LED lit (5 colours available) → with custom exchangeable
- → for ATX mode power up

#### **Emergency stop button**

- → with rotating unlock movement
- → double contact

#### **Keylock switch and levers**

- → with key
- → kevless LED lit
- → with 2 or 3 positions

#### Buzzer

#### WiFi/Bluetooth On Ø 22 element

#### **Incremental Encoder**

#### **Communication ports**

- With IP65 protection cap
- → USB port
- → Ethernet port

#### **RFID**

#### On Ø 22 element

- → LF (125 kHz)
- → HF (13,56 MHz)

# 

## **Mechanical accessories** for Arm Mounting IPCs and Monitors

#### **Side handles**

Kit composed of two aluminium side handles is available for simplifying system moving.





#### **Perimetral handle**

A perimetral handle to simplify system movements and protect the operator from accidental impacts.





#### Keyboard holder kit

Keyboard holder kit, including a cable hole on the rear cover, with a rubber wire holder.






## **Installation possibilities**







Pole Arm Mounting

Suspension Arm Mounting

VESA-75 / VESA-100





# **Technical support** & Services

## **Technical support** and service

#### **Customer oriented** philosophy

Providing a meticulous attention and a complete pre and post sales service is the foundational concept of our costumer oriented service. All internal processes aim to ensure an excellent

product quality and a higher degree of flexibility, in order to be responsive to the everchanging market needs. To ensure product and process quality, ASEM has adopted the standard UNI EN ISO 9001:2008 for its quality management system.



#### **Customer care**

The customer care service is led by a team of technical specialists that answer with immediacy and clarity to customers' needs, not only by telephone and via the Internet, but also with on-site visits and technical training courses. To optimize the process of support and repair of systems and to minimize response time, ASEM offers some effective services:

"HELP DESK PHONE" **SERVICE** can be accessed calling +39/0432/967250, from Monday to Friday from 09:00 to 12:30 and from 14:00 to 17:30 A qualified technician This easy and quick tool provides initial assistance, or starts the procedure for repairing or replacing the product (Return Material Authorization). Based on needs and the type of support services, you can send required, the call may be turned to the most suitable ASEM specialist.

"HELP DESK ONLINE" **SERVICE** allows access to the ASEM customer care service directly online, through the company website www.asem.it. allows to request technical assistance for any repair service, with real-time monitoring of the request status. In addition to these any request for hardware, firmware and software support to the e-mail address suptec@asem.it.

#### **Technical support**

ASEM offers an excellent service of hardware and software consulting and assistance. It also includes a prompt and efficient system service assistance with the creation of ad-hoc operating system images, which allows to shrink the memory space needed for the installation of the operating systems (Microsoft Windows® CE,

Windows® XP and Windows® XP Embedded, Windows® 7, Windows® 7 Embedded, Microsoft Windows, Windows 8.1, Windows 10 2016, Windows 10 IoT Enterprise 2016. Linux and OS real time) maintaining only the necessary components for the proper functioning of the industrial PCs and the integration with the main applicative software.







ASEM S.p.A.

ASEM | Artegna | Headquarters Via Buia 4 33011 Artegna (UD) | Italia Phone: +39/0432-9671 Fax: +39/0432-977465

ASEM | Giussano Via Prealpi 13/A 20833 Giussano (MB) | Italia Phone: +39/0362-859111 Fax: +39/0362-859121

ASEM | Germany Walbenstraße 41 72127 Kusterdingen-Wankheim Phone: +49 (0) 7071 7963 070 Fax: +49 (0) 7071 7963 071

email: industrialautomation@asem.it website: www.asem.it

#### USER INFORMATION

Copyright © ASEM 2018. All rights reserved. ASEM reserves the right to make changes, corrections and improvements to the products and programs described at its sole discretion and at any time, without any obligation to notify users. Nor can be excluded inconsistencies and inaccuracies, despite the continued pursuit of perfection. The content of this document is still subject to periodic review. Pictures, diagrams and examples in this document are for illustrative purposes only. ASEM decline any responsibility or liability for actual use based on the examples, diagrams and technical data therein reported. Premium HMI®, NETcore® are ASEM trademarks. Microsoft, Windows, Windows CE, Windows logo sare Microsoft Corporation trademarks. Celeron, Core™, Intel®, il logo Intel®, Intel® Atom, Intel Core™, Pentium Intel® Corporation trademarks in the United States and/or in other countrie. Other corporate, product or service names mentioned in this publication can refer to trademarks or service of other company.